

Visual Cryptography Kit

UNIVERSITY OF CAMBRIDGE Computer Laboratory

http://www.cl.cam.ac.uk/~fms27/vck/

Visual cryptography (invented by Naor & Shamir in 1994) is a method for securely encrypting messages in such a way that the recipient won't need a computer to decrypt them.

The underlying cipher is essentially the one time pad; so the system is unbreakable in the information theoretical sense.

The Visual Cryptography Kit, freely downloadable from the URL above. is a Python module, based on PIL and Tkinter, that allows easy practical experimentation with this fascinating invention. PYTHON,

One time nad

01

01

10

0

plaintext	=	01	001	010	1010	111	L10	1001	1100	010.	
То			xor								
key	=	11(001	101(010	101	L00	0010	101(000.	
			=								
ciphertext	: =	10	000	1111	1000	010)10	1011	0110)10.	
					To decr	ypt:)	(or				
key	=	11(001	1010	010	101	L00	0010	1010	000.	
							=				
decrypted	=	010	001	010	1010	111	L10	1001	1100)10.	

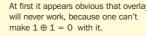
The mechanism of the one time pad is very simple: XOR every plaintext bit with the corresponding random key bit to yield a ciphertext bit: $\mathsf{c}=\mathsf{p}\oplus\mathsf{k}.$ To decrypt, XOR the ciphertext with the key once more: $d = c \oplus k$. The two keys will cancel out and you'll get the plaintext.

 $d = c \oplus k = (p \oplus k) \oplus k = p \oplus (k \oplus k) = p \oplus 0 = p.$

Pixelcoding - how to make XOR out of OR

The idea of visual cryptography is to perform a visual one time pad by overlaying transparent acetate sheets. But overlaying corresponds to OR, not to XOR: ink overlay ink gives ink, not transparent.

This is where the clever part of Naor & Shamir's idea kicks in: a new encoding convention for the pixels (different for the input pixels and the output ones) that allows XOR to be built out of OR plus thresholding; and the thresholding can be done "for free"by our visual system!



overlay 🖪 🗄

В Н

Н Н

ıy	or	0	1	overlay	
	0	0	1		
	1	1	1		

Frank Stajano 1998

But try this: use II for 0 and II for 1 at the input; and accept both ∎ and ∎ as 0, and I for 1, at the output of the

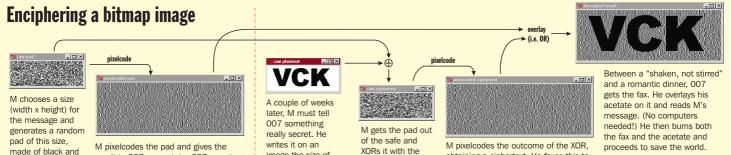
operation. Then note how \blacksquare overlay $\blacksquare = \blacksquare$ i.e. $1 \oplus 1 = 0$.. This clever trick, which I call pixelcoding, is

the fundamental intuition of Naor & Shamir's visual cryptography construction The one time pad is the only demonstrably secure cipher, in the sense that even an infinite amount of ciphertext will not leak any bits of information to the attacker about the plaintext (except the length). This is because, given a ciphertext, you can choose any plaintext you want and there will always exist a key that generates that ciphertext from that plaintext. Why do people ever use anything

else, then? Well, the one time pad is not very practical because it requires a lot of key material (as many key bits as message bits). You can't ever reuse the same key bits and you must use a truly random source; otherwise, cryptanalitic attacks become possible. If you use a pseudo-random number generator, you instead obtain what is known as a stream cipher.

On output from the decrypting XOR operation, a black pixel means black and a 50% grey pixel means white. This is a reduction in contrast. but our eyes will easily "see" the grey as white for free.

Note that on the input to the XOR, both black and white are represented as 50% grey — but by two complementary greys, i.e. one grey pattern has black where the other has white and vice versa. So the overlap of two identical input patterns yields the same pattern (a 50% grey, so logical white for output), while two opposite input patterns vield black everywhere This satisfies the truth table for XOR.



result to 007 on acetate. 007 goes to the Bahamas and has an active sex life stores it in his safe as usual.

image the size of


the pad

XORs it with the message. He then burns the pad.

M pixelcodes the outcome of the XOR, obtaining a ciphertext. He faxes this to 007. SPECTRE taps the fax line, but is none the wiser. Ha ha ha!


proceeds to save the world. In practice. though, things never go as

A variant for greyscale images




white pixels. He

Halfmoons in the pad are randomly oriented



Halfmoons in the ciphertext are oriented so that, when superimposed on the pad..



... they create pie angles proportional to the pixel intensities of the plaintext.



This artificial composite shows each halfmoon pair on a local background with the intensity of the original plaintext pixel: the fully open pairs are on white, the fully closed ones on black.

smoothly as this, neither for the monochrome nor for the greyscale variants. This is because, apart from the interaction between adjacent pixel groups, it is auite difficult to achieve proper registration over the surface of the whole picture. This is primarily due to the fact that the acetates expand in a non-uniform and irregular way during the printing process.