Redundancy-Free Computation Graphs for Graph Neural Networks

Zhihao Jia

Stanford University zhihao@cs.stanford.edu

Sina Lin

Microsoft silin@microsoft.com

Rex Ying

Stanford University rexying@stanford.edu

Jiaxuan You

Stanford University jiaxuan@stanford.edu

Jure Leskovec

Stanford University jure@cs.stanford.edu

Alex Aiken

Stanford University aiken@cs.stanford.edu

Abstract

Graph Neural Networks (GNNs) are based on repeated aggregations of information across nodes' neighbors in a graph. However, because common neighbors are shared between different nodes, this leads to repeated and inefficient computations. We propose *Hierarchically Aggregated computation Graphs* (HAGs), a new GNN graph representation that explicitly avoids redundancy by managing intermediate aggregation results hierarchically, eliminating repeated computations and unnecessary data transfers in GNN training and inference. We introduce an accurate cost function to quantitatively evaluate the runtime performance of different HAGs and use a novel HAG search algorithm to find optimized HAGs. Experiments show that the HAG representation significantly outperforms the standard GNN graph representation by increasing the end-to-end training throughput by up to $2.8\times$ and reducing the aggregations and data transfers in GNN training by up to $6.3\times$ and $5.6\times$, while maintaining the original model accuracy.

1 Introduction

Graph neural networks (GNNs) have shown state-of-the-art performance across a number of tasks with graph-structured data, such as social networks, molecule networks, and webpage graphs [1–5]. GNNs use a recursive neighborhood aggregation scheme — in a GNN layer, each node aggregates its neighbors' activations from the previous GNN layer and uses the aggregated value to update its own activations. The activations of the final GNN layer are used for prediction tasks, such as node classification, graph classification, or link prediction.

Due to the clustering nature of real-world graphs, different nodes in a graph may share a number of common neighbors. For example, in webpage graphs, different websites under the same domain generally have a number of common links (i.e., neighbors). As another example, in recommender systems, users in the same group may have interests in common items.

However, existing GNN representations do not capture these common neighbors in real-world graphs, leading to redundant and unnecessary computation in both GNN training and inference. In particular, existing GNN representations define computation in each GNN layer with a GNN computation graph (referred to as a GNN-graph). For each node v in the input graph, the GNN-graph includes an individual tree structure to describe how to compute v's activations by aggregating the previous-layer activations of v's neighbors. Figure 1b shows the GNN-graph of the input graph in Figure 1a; for example, for node A, its neighbor's activations $h_B^{(k-1)}$, $h_C^{(k-1)}$ and $h_D^{(k-1)}$ from the layer k-1 are aggregated to compute new activations $h_A^{(k)}$ for the layer k (see the top portion of Figure 1b). The new activations of the other nodes are computed similarly using the previous activations of their

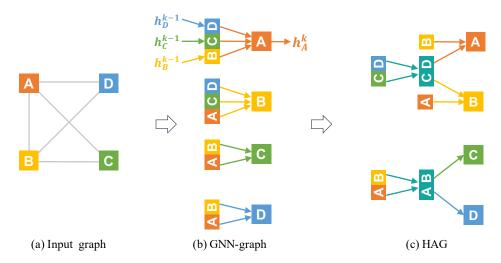


Figure 1: Comparison between a GNN-graph and an equivalent HAG. (a) Input graph; (b) 1-layer GNN computation graph (GNN-graph); (c) HAG that avoids redundant computation. The GNN-graph computes new activations $h_v^{(k)}$ by aggregating the previous-layer activations of v's neighbors. Because nodes in the input graph share common neighbors, the GNN-graph performs redundant computation (e.g., both $\{A,B\}$ and $\{C,D\}$ are aggregated twice). (c) By identifying common computational patterns, the HAG avoids repeated computation.

neighbors. Notice that this representation results in redundant computation and data transfers. In this small example, both $\{A,B\}$ and $\{C,D\}$ are aggregated twice. In wider and mlulti-layer GNNs, the redundancies in existing GNN representations account for a significant fraction of all computation.

In this paper, we propose a new GNN representation called *Hierarchically Aggregated computation Graphs* (HAGs). Figure 1c shows one possible HAG for the input graph in Figure 1a. HAGs are functionally equivalent to standard GNN-graphs (produce the same output), but represent common neighbors across different nodes using aggregation hierarchies, which eliminates redundant computation and unnecessary data transfers in both GNN training and inference. In addition, a HAG is agnostic to any particular GNN model, and can be used to eliminate redundancy for arbitrary GNNs.

For a GNN-graph, there exist numerous equivalent HAGs with different aggregation hierarchies and runtime performance. Finding HAGs with optimized performance is challenging since the number of possible HAGs is exponential in the input graph size. We introduce an accurate cost function to quantitatively estimate the performance of different HAGs and develop a novel HAG search algorithm to automatically find optimized HAGs.

Theoretically, we prove that the search algorithm can find HAGs with strong performance guarantees: (1) for GNNs whose neighborhood aggregations require a specific ordering on a node's neighbors, the algorithm can find a globally optimal HAG under the cost function; and (2) for other GNNs, the algorithm can find HAGs whose runtime performance is at least a (1-1/e) approximation ($\approx 63\%$) of globally optimal HAGs using the submodularity property [6]. Empirically, the algorithm finds highly optimized HAGs for real-world graphs, reducing the number of aggregations by up to $6.3\times$.

Our HAG abstraction maintains the predictive performance of GNNs but leads to much faster training and inference. We evaluate the performance of HAGs on five real-world datasets and along three dimensions: (a) end-to-end training and inference performance; (b) number of aggregations; and (c) size of data transfers. Experiments show that HAGs increase the end-to-end training and inference performance by up to $2.8\times$ and $2.9\times$, respectively. In addition, compared to GNN-graphs, HAGs reduce the number of aggregations and the size of data transfers by up to $6.3\times$ and $5.6\times$, respectively.

To summarize, our contributions are:

 We propose HAG, a new GNN graph representation to eliminate redundant computation and data transfers in GNNs.

Table 1: Existing GNNs described in our abstraction. GraphSAGE-P and GraphSAGE-LSTM are the pooling and LSTM variants of GraphSAGE, respectively. σ and max indicate element-wise non-linear activation and max functions. For sequential AGGREGATE, v_i denotes the i-th in-neighbor of node v.

GNN	$\mathbf{AGGREGATE}(\{h_u^{(k-1)} u\in\mathcal{N}(v)\})$	$\mathbf{UPDATE}(a_v^{(k)}, h_v^{(k-1)})$		
Set Aggregate				
GCN [1]	$a_v^{(k)} = \sum_{u \in \mathcal{N}(v)} h_u^{(k-1)}$	$h_v^{(k)} = \sigma(W^{(k)} \cdot \frac{a_v^{(k)} + h_v^{(k-1)}}{ \mathcal{N}(v) + 1})$ $h_v^{(k)} = \sigma(W_2^{(k)} \cdot (a^{(k)}, h_v^{(k-1)}))$		
GraphSAGE-P [2]	$a_v^{(k)} = \max_{u \in \mathcal{N}(v)} \{ \sigma(W_1^{(k)} \cdot h_u^{(k-1)}) \}$	$h_v^{(k)} = \sigma(W_2^{(k)} \cdot (a^{(k)}, h_v^{(k-1)}))$		
Sequential AGGREGATE				
GraphSAGE-LSTM [2]	$a_v^{(k)} = LSTM(h_{v_1}^{(k-1)},, h_{v_N}^{(k-1)})$	$h_v^{(k)} = \sigma(W^{(k)} \cdot (a_v^{(k)}, h_v^{(k-1)})) \ h_v^{(k)} = \textit{Tree-LSTM-Update}(a_v^{(k)}, h_v^{(k-1)})$		
N-ary Tree-LSTM [14]	$a_v^{(k)} = \textit{Tree-LSTM-Agg}(h_{v_1}^{(k-1)},, h_{v_N}^{(k-1)})$	$h_v^{(k)} = \textit{Tree-LSTM-Update}(a_v^{(k)}, h_v^{(k-1)})$		

Algorithm 1 An abstraction for GNNs. V is the set of nodes in an input graph, and $\mathcal{N}(v)$ denotes the set of neighbors for node v.

```
1: h_v^{(0)} = x_v, \forall v \in \mathcal{V}

2: for k = 1 to K do

3: for v \in \mathcal{V} do

4: a_v^{(k)} \leftarrow \text{AGGREGATE}(\{h_u^{(k-1)}|u \in \mathcal{N}(v)\})

5: h_v^{(k)} \leftarrow \text{UPDATE}(a_v^{(k)}, h_v^{(k-1)})

6: Goal: minimize \mathcal{L}(\{h_v^{(K)}|v \in \mathcal{V}\})
```

- We define a cost model to quantitatively evaluate the runtime performance of different HAGs and develop a HAG search algorithm to automatically find optimized HAGs. Theoretically, we prove that the HAG search algorithm at least finds a (1-1/e)-approximation of globally optimal HAGs under the cost model.
- We show that HAGs significantly outperform GNN-graphs by increasing GNN training and inference performance by up to XX× and YY×, respectively, and reducing the aggregations and data transfers in GNN-graphs by up to 6.3× and 5.6×, respectively.

2 Related Work

Graph neural networks have been used to solve various real-world tasks with relational structures [1–5]. FastGCN [7] and SGC [8] accelerate GNN training using importance sampling and removing nonlinearilities. This paper solves an orthogonal problem: how to optimize GNN efficiency while maintaining network accuracy. HAG is agnostic to any particular GNN model and provides a general approach that can be automatically applied to eliminate redundancy for arbitrary GNN models.

Join-trees are a tree decomposition technique that maps a graph into a corresponding tree structure to solve optimization problems on the graph, such as query optimization [9]. Although a join-tree provides a possible way to find optimal HAGs for a GNN-graph, its time complexity is exponential in the *treewidth* of a GNN-graph [10], and real graphs tend to have very large treewidths. For example, [11] shows that the treewidth of real-world social networks grow linearly with the network size, making it infeasible to use join-trees to find optimal HAGs.

Computation reduction in neural networks. Several techniques have been proposed to reduce computation in neural networks, including weights pruning [12] and quantization [13]. These techniques reduce computation at the cost of modifying networks, resulting in decreased accuracy (as reported in these papers). By contrast, we propose a new GNN representation that accelerates GNN training by eliminating redundancy in GNN-graphs while maintaining the original network accuracy.

3 Hierarchically Aggregated Computation Graphs (HAGs)

GNN abstraction. A GNN takes an input graph and node features as inputs and iteratively learns representations for individual nodes over the entire graph through a number of GNN layers. Algo-

rithm 1 shows an abstraction for GNNs: $h_v^{(k)}$ is the learned activations of node v at layer k, and we initialize $h_v^{(0)}$ with input node features x_v . At the k-th layer, $a_v^{(k)}$ denotes the aggregated activations of v's neighbors, which is combined with $h_v^{(k-1)}$ to compute an updated activation $h_v^{(k)}$. The learned node activations of the final layer (i.e., $h_v^{(K)}$) are used for predictions, and a GNN model generally minimizes a loss function $\mathcal L$ that takes the final node activations as inputs (line 6).

Existing GNN models use a GNN computation graph (GNN-graph) to describe the computation in each GNN layer, as shown in Figure 1b. For each node v in the input graph, the GNN-graph includes an individual tree structure to define how to compute the activations $h_v^{(k)}$ of node v by aggregating the previous-layer activations of v's neighbors (i.e., $h_u^{(k-1)}$, $u \in \mathcal{N}(v)$). GNN-graphs are efficient at expressing direct neighborhood relations between nodes, but are not capable of capturing common neighbors across multiple nodes, leading to redundant computation in GNN training and inference.

3.1 HAG Definition

We propose *Hierarchically Aggregated computation Graphs* (HAGs) for GNNs, which eliminate redundancy in GNN-graphs by hierarchically managing and reusing intermediate aggregation results. Compared to a GNN-graph, a HAG includes a new set of *aggregation* nodes, each of which represents the intermediate aggregations result for a subset of nodes (i.e., aggregation on a subset of $h_v^{(k-1)}$). Similar to edges in GNN-graphs, an edge (u,v) in a HAG denotes an aggregation relation — computing v's activations requires aggregating u's activations.

Our HAG abstraction is general and applicable to many existing GNN models. Table 1 shows how to use our abstraction to define existing GNNs, which can be further divided into two categories.

- **Set** AGGREGATE. Most GNNs assume the neighbors of a node have *no ordering*, and the aggregations are *associative* and *commutative* operations that are invariant to the order in which the aggregations are performed. Examples include GCN with summation aggregations and GraphSAGE-P with element-wise pooling aggregations (Table 1). Note that set aggregations in GNNs are designed to be order invariant and thus can be performed in a hierarchical fashion as we do in HAGs.
- Sequential AGGREGATE. Another class of GNNs require a specific ordering of a node's neighbors and the aggregations are not commutative. Examples include N-ary Tree-LSTM [14] and the LSTM variant of GraphSAGE [2]. However, HAGs can be applied in the case of sequential aggregations as well. Rather than identifying common subsets of neighbors, we identify the common prefixes of the sequence of aggregated nodes, which can then be reused among nodes.

We shall use \mathcal{V} to denote the nodes in the input graph and use \mathcal{V}_A to denote the aggregation nodes added in a HAG. The standard GNN-graph representation can be considered as a special case in the HAG representation with no intermediate aggregation nodes (i.e., $\mathcal{V}_A = \emptyset$). We further define two additional functions for each node:

First, aggr(v) is the aggregation results of node v:

$$aggr(v) = \begin{cases} h_v^{(k-1)} & \widehat{\mathcal{N}}_v = \emptyset \\ \text{Aggregate}(\{aggr(u) | u \in \widehat{\mathcal{N}}_v\}) & \widehat{\mathcal{N}}_v \neq \emptyset \end{cases}$$

where $\widehat{\mathcal{N}}_v$ denotes the in-neighbors of node v in a HAG. Note that $aggr(\cdot)$ is recursively defined, and there exists a sequential ordering to evaluate aggr(v) for all nodes since each HAG is acyclic.

Second, we use cover(v) to describe how to compute aggr(v) by using the input activations $h_u^{(k-1)}$ from the previous layer.

$$\mathit{aggr}(v) = \mathsf{AGGREGATE}(\{h_u^{(k-1)} | u \in \mathit{cover}(v)\} \tag{1}$$

cover(v) defines the coverage of node v in a HAG. For the HAG example in Figure 1c, $cover(A) = \{B,C,D\}$ because $h_B^{(k-1)},h_C^{(k-1)}$, and $h_D^{(k-1)}$ are used as inputs to compute $h_A^{(k)}$.

For a set AGGREGATE, $cover(\cdot)$ is an unordered set:

$$cover(v) = \begin{cases} \{v\} & \widehat{\mathcal{N}}_v = \emptyset \\ \{w | \exists u \in \widehat{\mathcal{N}}_v : w \in cover(u)\} & \widehat{\mathcal{N}}_v \neq \emptyset \end{cases}$$
 (2)

Algorithm 2 A GNN abstraction with HAGs. \widehat{a}_v denotes the result of aggr(v) at a GNN layer. We exclude layer index superscripts in \widehat{a}_v to denote that \widehat{a}_v does not need to be memorized for back propagation, and its memory can be reused across all layers.

```
1: h_v^{(0)} = x_v, \forall v \in \mathcal{V}

2: for k = 1 to K do

3: for v \in \mathcal{V} do

4: \widehat{a}_v \leftarrow h_v^{(k-1)}

5: for v \in \mathcal{V}_A do

6: \widehat{a}_v \leftarrow \text{Aggregate}(\{\widehat{a}_u | u \in \widehat{\mathcal{N}}_v\})

7: for v \in \mathcal{V} do

8: a_v^{(k)} \leftarrow \text{Aggregate}(\{\widehat{a}_u | u \in \widehat{\mathcal{N}}_v\})

9: h_v^{(k)} \leftarrow \text{Update}(a_v^{(k)}, h_v^{(k-1)})
```

For a sequential AGGREGATE, $cover(\cdot)$ is an ordered list:

$$cover(v) = (cover(u_1), ..., cover(u_m))$$
(3)

where $u_1, ..., u_m$ are the ordered in-neighbors of v.

3.2 GNNs with HAGs

Existing GNNs are defined with GNN-graphs as shown in Algorithm 1. We extend the GNN abstraction in Algorithm 2 to make it also applicable to HAGs. The extension does not require any modification to a GNN model, and the only difference is how to compute neighborhood aggregations (i.e., $a_v^{(k)}$) in each GNN layer. In Algorithm 2, we first compute the results of intermediate aggregation nodes and save the results in \hat{a}_v (line 5-6). We then compute the neighborhood aggregations (i.e., $a_v^{(k)}$) for nodes in the input graph using the intermediate aggregation results \hat{a}_v .

Memory overhead. Although Algorithm 2 includes new intermediate variables \widehat{a}_v , the memory overhead for storing \widehat{a}_v is negligible since \widehat{a}_v is not used for back propagation and can be saved in a constant memory across all GNN layers. In the experiments, we show HAGs can increase the training throughput by $2.8\times$ at the cost of 0.1% memory overhead.

We define a GNN-graph $\mathcal G$ and a HAG $\widehat{\mathcal G}$ to be *equivalent* for a GNN model if (1) the GNN model outputs the same activations (i.e., $h_v^{(k)}$) at each GNN layer, and (2) the GNN model computes the same gradients for all trainable parameters in back propagation. We can use equivalent graphs interchangeably for both inference and training, since equivalent graphs produce the same outputs and gradients by definition. Theorem 1 provides a necessary and sufficient condition for graph equivalence. We prove the theorem in Appendix.

Theorem 1. A GNN-graph \mathcal{G} and a HAG $\widehat{\mathcal{G}}$ are equivalent if and only if $\mathcal{N}(v) = cover(v)$ for all $v \in \mathcal{V}$, where $\mathcal{N}(v)$ is v's neighbors in the input graph and $cover(\cdot)$ is defined in Equation 6 and 3.

Equivalent graphs achieve the same model accuracy but have different runtime performance. Theorem 1 provides an efficient way to check equivalence between GNN-graphs and HAGs, and can be used as an oracle to search for optimized HAGs for any GNN-graph.

4 HAG Search Algorithm

For an arbitrary GNN model and an input GNN-graph, our goal is to find an equivalent HAG with optimized runtime performance. We define a realistic cost function to quantitatively evaluate the runtime performance of arbitrary HAGs, and introduce a HAG search algorithm that automatically finds an optimized HAG with the following theoretical guarantees:

• For GNNs with sequential AGGREGATE, the HAG search algorithm can find *globally optimal* HAGs under the cost function.

Algorithm 3 A HAG search algorithm to automatically find an equivalent HAG for a GNN-graph with optimized runtime performance. REDUNDANCY $(v_1, v_2, \widehat{\mathcal{E}})$ calculates the number of nodes aggregating both v_1 and v_2 . \mathcal{V}_A is the set of aggregation nodes in a HAG. Recall that cover(u) is an ordered list for sequential AGGREGATE (see Equation 3).

```
1: Input: A GNN-graph \mathcal{G} and a GNN model \mathcal{M}.
  2: Output: An equivalent HAG
  4: function REDUNDANCY(v_1, v_2, \mathcal{E})
  5:
                if \mathcal M has a set AGGREGATE then
                         \mathcal{R} = \{ u | (v_1, u) \in \widehat{\mathcal{E}} \land (v_2, u) \in \widehat{\mathcal{E}} \}
  6:
  7:
                         \mathcal{R} = \{u | v_1 = cover(u)[1] \land v_2 = cover(u)[2]\}
  8:
  9:
                return |\mathcal{R}|
10:
11: \mathcal{V}_A \leftarrow \emptyset, \widehat{\mathcal{E}} \leftarrow \mathcal{E}
12: while |\mathcal{V}_A| < capacity do
                (v_1, v_2) = \arg\max_{v_1, v_2} \text{REDUNDANCY}(v_1, v_2, \widehat{\mathcal{E}})
                if Redundancy (v_1,v_2,\widehat{\mathcal{E}})>1 then
14:
                        \mathcal{V}_A \leftarrow \mathcal{V}_A + \{w\}
\widehat{\mathcal{E}} \leftarrow \widehat{\mathcal{E}} + (v_1, w) + (v_2, w)
for u \in \mathcal{V} do
15:
                                                                                                                                                                \triangleright where w is a new node
16:
17:
                                \begin{aligned} & u \in \mathcal{V} \text{ do} \\ & \text{if } (v_1, u) \in \widehat{\mathcal{E}} \wedge (v_2, u) \in \widehat{\mathcal{E}} \text{ then} \\ & \widehat{\mathcal{E}} \leftarrow \widehat{\mathcal{E}} - (v_1, u) - (v_2, u) + (w, u) \end{aligned}
18:
20: return (\mathcal{V}_A \cup \mathcal{V}, \widehat{\mathcal{E}})
```

• For GNNs with set AGGREGATE, finding an optimal HAG is NP-hard by a reduction from the NP-hard maximum coverage problem (see Appendix for the proof). The search algorithm finds at least a (1-1/e)-approximation of globally optimal HAGs based on the submodularity property [6].

4.1 Cost Function

We introduce a realistic cost function that quantitatively evaluates the runtime performance of a HAG by measuring the computation cost to perform one epoch GNN training on the HAG.

The computation cost of a GNN model includes aggregating the neighbors of each node by calling AGGREGATE and updating the activations of each node via UPDATE, as shown in Algorithm 2. For a GNN model \mathcal{M} , we assume the cost of performing AGGREGATE on two elements is $\alpha_{\mathcal{M}}$, and the cost of computing an UPDATE is $\beta_{\mathcal{M}}$. In Algorithm 2, computing \widehat{a}_v with $|\widehat{\mathcal{N}}_v|$ neighbors requires performing $(|\widehat{\mathcal{N}}_v|-1)$ binary aggregations, whose cost is $\alpha_{\mathcal{M}}\times(|\widehat{\mathcal{N}}_v|-1)$. Therefore, the total computation cost of training a GNN model \mathcal{M} on a HAG $\widehat{\mathcal{G}}$ is

$$cost(\mathcal{M},\widehat{\mathcal{G}}) = \sum_{v \in \mathcal{V} \cup \mathcal{V}_A} \alpha_{\mathcal{M}}(|\widehat{\mathcal{N}}_v| - 1) + \sum_{v \in \mathcal{V}} \beta_{\mathcal{M}} = \alpha_{\mathcal{M}} \left(|\widehat{\mathcal{E}}| - |\mathcal{V}_A|\right) + (\beta_{\mathcal{M}} - \alpha_{\mathcal{M}})|\mathcal{V}|$$

Since $|\mathcal{V}|$ is determined by the input graph, our goal is to minimize $(|\widehat{\mathcal{E}}| - |\widehat{\mathcal{V}}_A|)$ as much as possible.

4.2 Search Algorithm

We present a HAG search algorithm that finds a globally optimal HAG for GNNs with sequential AG-GREGATE and a (1-1/e)-approximation of globally optimal HAGs for GNNs with set AGGREGATE. In addition to an input GNN-graph and a GNN model, the algorithm also takes a hyper-parameter capacity, defining an upper limit on the number of intermediate aggregation nodes (i.e., $|\mathcal{V}_A|$).

Algorithm 3 shows the pseudocode of the HAG search algorithm. We start with an input GNN-graph, and iteratively insert aggregation nodes into the current HAG to merge highly redundant aggregations and remove unnecessary computation and data transfers.

In each iteration, we find a binary aggregation with the highest redundancy and insert a new aggregation node w in \mathcal{V}_A to represent the binary aggregation results (line 12-15). All nodes containing this binary aggregation can directly use the output of w without recomputing the aggregation (line 16-18). The HAG search algorithm iteratively reduces the computation cost of the HAG by eliminating the most redundant binary aggregation in each iteration.

For a GNN model with a sequential AGGREGATE, Theorem 2 shows that Algorithm 3 finds an equivalent HAG with globally optimal computation cost. We prove the theorem in Appendix.

Theorem 2. For any GNN-graph $\mathcal{G} = (\mathcal{V}, \mathcal{E})$ and any GNN model \mathcal{M} with a sequential AGGREGATE, Algorithm 3 returns an equivalent HAG with globally minimized cost as long as capacity $\geq |\mathcal{E}|$.

For a GNN model with a set AGGREGATE, Theorem 3 shows that Algorithm 3 finds a HAG that is at least a (1 - 1/e)-approximation of the globally optimal HAGs. We prove the theorem in Appendix.

Theorem 3. For any GNN-graph \mathcal{G} and any GNN model \mathcal{M} with a set AGGREGATE, Algorithm 3 gives a (1-1/e)-approximation of globally optimal HAGs under the cost function. More specifically, let $\widehat{\mathcal{G}}$ be the HAG returned by Algorithm 3, and $\widehat{\mathcal{G}}_o$ is a globally optimal HAG under the capacity constraint, we have

$$cost(\mathcal{M}, \widehat{\mathcal{G}}) \leq \frac{1}{e} cost(\mathcal{M}, \mathcal{G}) + \frac{e-1}{e} cost(\mathcal{M}, \widehat{\mathcal{G}}_o)$$

Time complexity. The overall time complexity of Algorithm 3 is $O(capacity \times |\mathcal{V}| + |\mathcal{E}| \times \log |\mathcal{V}|)$ (see Appendix for the proof).

5 Experiments

Our HAG abstraction maintains predictive performance of GNNs but leads to much faster runtime performance. This section evaluates the runtime performance of HAGs on five real-world graph datasets. We evaluate HAGs along three dimensions: (a) end-to-end training and inference performance; (b) number of aggregations; and (c) size of data transfers.

5.1 Implementation

Existing frameworks such as TensorFlow [15] and PyTorch [16] are designed for spatial data structures (e.g., images and text), and have limited support for irregular data structures such as graphs. As a result, GNN models in existing frameworks translate graph structures to sparse adjacent matrices and use matrix operations to perform GNN training.

We implemented the following operations in TensorFlow r1.13 to support GNN training with HAGs. First, graph_to_hag automatically transforms an input GNN-graph to an equivalent HAG with optimized performance. Second, hag_aggregate takes a HAG and nodes' activations as inputs, and computes the aggregated activations of all nodes. Finally, hag_aggregate_grad computes the gradients of hag_aggregate for back propagation.

Our implementation minimizes changes to existing GNN programs: a GNN application can directly use all HAG optimizations by only modifying a few lines of code.

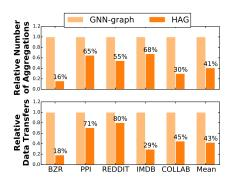
5.2 Experimental Setup

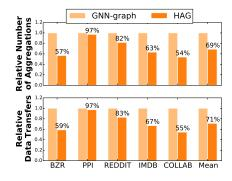
Datasets. Table 2 summarizes the public datasets used in our experiments. BZR is a chemical compound dataset, where each node is an atom and an edge is a chemical bond between two atoms [17]. PPI contains a number of protein-protein interaction graphs, each of which corresponds to a different human tissue [18]. REDDIT is an online discussion forum dataset, with each node being a Reddit post and

Table 2: Datasets used in the experiments.

Name	# Nodes	# Edges	
Node Classification			
BZR [17]	6,519	137,734	
PPI [18]	56,944	1,612,348	
REDDIT [2]	232,965	57,307,946	
Graph Classification			
IMDB [19]	19,502	197,806	
COLLAB [19]	372,474	12,288,900	

each edge being commenting relations. For both PPI and REDDIT, we directly use prepossessed data





(a) Set Aggregations.

(b) Sequential Aggregations.

Figure 3: Comparing the number of aggregations and amount of data transfers between GPU threads to perform aggregations (lower is better). The y-axes are normalized by GNN-graphs, and the last column in each figure is the geometry mean over all datasets.

from Hamilton et al. [2]. IMDB and COLLAB are two collaboration datasets for graph classification [19]. IMDB is a movie collaboration dataset, with each node representing an actor/actress, while COLLAB is a scientific collaboration dataset, with each node representing a researcher.

All experiments were performed running TensorFlow r1.13 on NVIDIA Tesla V100 GPUs. Following previous work [1, 2], each GNN model has two GNN layers and one SoftMax layer. For graph classification datasets, each GNN model also includes a mean-pooling layer to gather graph-level activations. For all experiments, we set the maximum *capacity* of $|\mathcal{V}_A|$ in a HAG to be $|\mathcal{V}|/4$, which achieves high performance on real-world graphs.

5.3 End-to-End Performance

We first measure the per-epoch training time and inference latency to run a 2-layer GCN model on different graph datasets. We follow previous work [2, 17, 19] to split the datasets into training/validation/testing sets, and use the testing sets to measure the inference latency.

Figure 2 compares the per-epoch training time and inference latency between GNN-graphs and HAGs. Compared to GNN-graphs, HAGs can improve the training and inference performance by up to $2.8\times$ and $2.9\times$, respectively, while maintaining the same network accuracy. We note this improvement is achieved completely automatically, and computing a HAG is inexpensive. Thus, because the improvement is essentially for free, we believe there is no reason not to use HAGs in preference to GNN-graphs.

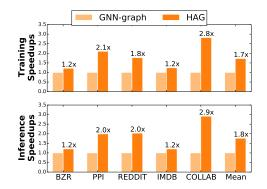


Figure 2: End-to-end performance comparison between GNN-graphs and HAGs. We measure the per-epoch training time and inference latency on a 2-layer GCN model with 16 hidden dimensions in each layer. The performance numbers are normalized by the GNN-graph numbers.

5.4 Aggregation Performance

We further compare the aggregation performance of GNN-graphs and HAGs on the following two metrics: (1) the number of binary aggregations performed in each GNN layer; and (2) the size of data transfers between GPU threads to perform the aggregations. Note that aggregating a neighbor's activations requires transferring the activations from GPU global memory to a thread's local memory.

Figure 3 shows the comparison results. For GNNs with set aggregations, HAGs reduce the number of aggregations by $1.5-6.3\times$ and the size of data transfers by $1.3-5.6\times$. For GNNs with sequential aggregations, HAGs reduce aggregations and data transfers by up to $1.8\times$ and $1.9\times$, respectively.

Although the search algorithm finds a globally optimal HAG for sequential aggregations (Theorem 2) and a (1-1/e)-approximation of globally optimal HAGs for set aggregations (Theorem 3), we observe the performance improvement is more significant for set aggregations. Optimality for HAGs

with set aggregation involves more potential redundancy compared to sequential aggregations, due to permutation invariance of set aggregation. Thus higher performance can be achieved with HAGs for set aggregations, though optimal solutions are more difficult to compute.

It is also worth noting that the HAG search algorithm can find highly optimized HAGs even on very sparse graphs. For example, on the COLLAB dataset with a graph density of 0.01%, our algorithm reduces the number of aggregations and data transfers by $3.3\times$ and $2.2\times$, respectively.

5.5 Capacity

We study how different values of capacity affect the runtime performance of the generated HAGs. Recall that capacity is an upper bound on the number of aggregation nodes in a HAG. In our HAG search algorithm, a larger value of capacity allows the algorithm to eliminate more redundant aggregations and therefore achieves lower cost.

Figure 4 shows that a larger value of *capacity* can consistently improve the end-to-end training performance, which indicates that the cost function is an appropriate metric to evaluate and compare the performance of different HAGs.

By gradually increasing the capacity, the search algorithm eventually finds a HAG with \sim 150K aggregation nodes, which consume 6MB of memory (0.1% memory overhead) while improving the training performance by 2.8×.

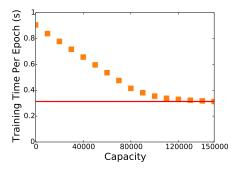


Figure 4: Comparing different HAGs and their per-epoch GCN training time on the COLLAB dataset. The red line indicates the training time of the best discovered HAG by the search algorithm.

6 Conclusion

We have introduced HAG, a new GNN graph representation to eliminate redundant computation and data transfers

in GNNs. We propose a cost function to quantitatively evaluate the runtime performance of different HAGs and use a HAG search algorithm to find optimized HAGs. Our experiments show that HAGs significantly outperform existing GNN-graphs by improving the end-to-end training performance and reducing the aggregations and data transfers in GNN training.

References

- [1] Thomas N Kipf and Max Welling. Semi-supervised classification with graph convolutional networks. *arXiv preprint arXiv:1609.02907*, 2016.
- [2] Will Hamilton, Zhitao Ying, and Jure Leskovec. Inductive representation learning on large graphs. In *Advances in Neural Information Processing Systems 30*. PMLR, 2017.
- [3] Zhitao Ying, Jiaxuan You, Christopher Morris, Xiang Ren, Will Hamilton, and Jure Leskovec. Hierarchical graph representation learning with differentiable pooling. In *Advances in Neural Information Processing Systems*, 2018.
- [4] Keyulu Xu, Weihua Hu, Jure Leskovec, and Stefanie Jegelka. How powerful are graph neural networks? In *International Conference on Learning Representations*, 2019.
- [5] David Duvenaud, Dougal Maclaurin, Jorge Aguilera-Iparraguirre, Rafael Gómez-Bombarelli, Timothy Hirzel, Alán Aspuru-Guzik, and Ryan P. Adams. Convolutional networks on graphs for learning molecular fingerprints. In *Proceedings of the 28th International Conference on Neural Information Processing Systems Volume 2*, NIPS'15, 2015.
- [6] Elchanan Mossel and Sebastien Roch. On the submodularity of influence in social networks. In *Proceedings of the thirty-ninth annual ACM symposium on Theory of computing*, pages 128–134. ACM, 2007.
- [7] Jie Chen, Tengfei Ma, and Cao Xiao. Fastgen: Fast learning with graph convolutional networks via importance sampling. *CoRR*, abs/1801.10247, 2018. URL http://arxiv.org/abs/1801.10247.

- [8] Felix Wu, Tianyi Zhang, Amauri H. Souza Jr., Christopher Fifty, Tao Yu, and Kilian Q. Weinberger. Simplifying graph convolutional networks. *CoRR*, abs/1902.07153, 2019. URL http://arxiv.org/abs/1902.07153.
- [9] Jörg Flum, Markus Frick, and Martin Grohe. Query evaluation via tree-decompositions. *J. ACM*, 2002.
- [10] Stefan Arnborg, Derek G. Corneil, and Andrzej Proskurowski. Complexity of finding embeddings in a k-tree. SIAM J. Algebraic Discrete Methods, 1987.
- [11] Aaron B Adcock, Blair D Sullivan, and Michael W Mahoney. Tree decompositions and social graphs. *Internet Mathematics*, 12(5), 2016.
- [12] Song Han, Jeff Pool, John Tran, and William J. Dally. Learning both weights and connections for efficient neural networks. In *Proceedings of the 28th International Conference on Neural Information Processing Systems*, NIPS, 2015.
- [13] Song Han, Huizi Mao, and William J. Dally. Deep compression: Compressing deep neural network with pruning, trained quantization and huffman coding. *CoRR*, 2016.
- [14] Kai Sheng Tai, Richard Socher, and Christopher D Manning. Improved semantic representations from tree-structured long short-term memory networks. *arXiv preprint arXiv:1503.00075*, 2015.
- [15] Martín Abadi, Paul Barham, Jianmin Chen, Zhifeng Chen, Andy Davis, Jeffrey Dean, Matthieu Devin, Sanjay Ghemawat, Geoffrey Irving, Michael Isard, Manjunath Kudlur, Josh Levenberg, Rajat Monga, Sherry Moore, Derek G. Murray, Benoit Steiner, Paul Tucker, Vijay Vasudevan, Pete Warden, Martin Wicke, Yuan Yu, and Xiaoqiang Zheng. Tensorflow: A system for large-scale machine learning. In Proceedings of the 12th USENIX Conference on Operating Systems Design and Implementation, OSDI, 2016.
- [16] Tensors and Dynamic neural networks in Python with strong GPU acceleration. https://pytorch.org, 2017.
- [17] Nils Kriege and Petra Mutzel. Subgraph matching kernels for attributed graphs. *arXiv preprint arXiv:1206.6483*, 2012.
- [18] Marinka Zitnik and Jure Leskovec. Predicting multicellular function through multi-layer tissue networks. *CoRR*, abs/1707.04638, 2017.
- [19] Pinar Yanardag and S.V.N. Vishwanathan. Deep graph kernels. In *Proceedings of the 21th ACM SIGKDD International Conference on Knowledge Discovery and Data Mining*, KDD '15, 2015.
- [20] Thomas H. Cormen, Charles E. Leiserson, Ronald L. Rivest, and Clifford Stein. *Introduction to Algorithms, Third Edition*. The MIT Press, 3rd edition, 2009.

A Proof of Theorem 1

Proof. It is sufficient to prove that if $\mathcal{N}(v) = cover(v)$ for all $v \in \mathcal{V}$, then the GNN-graph \mathcal{G} and the HAG $\widehat{\mathcal{G}}$ generate the same outputs (i.e., $h_v^{(k)}$) for every GNN layer.

We prove this by induction. Assume a GNN-graph \mathcal{G} and a HAG $\widehat{\mathcal{G}}$ generate the same outputs for the (k-1)-th layer, we prove the two graphs produce the same outputs for the k-th GNN layer.

In Algorithm 2, \hat{a}_v is the aggregation results of node v, which is defined as

$$\begin{aligned} \widehat{a}_v &= \operatorname{Aggregate}(h_u^{(k-1)}|u \in cover(v)) \\ &= \operatorname{Aggregate}(h_u^{(k-1)}|u \in \mathcal{N}(v)) \end{aligned}$$

This proves that Algorithm 1 and Algorithm 2 compute the same $a_v^{(k)}$. In addition, both algorithms use the same UPDATE function that takes $a_v^{(k)}$ and $h_v^{(k-1)}$ as inputs and computes $h_v^{(k)}$, which applies that the two algorithms compute the same $h_v^{(k)}$.

B Proof of Theorem 2

Proof. Sequential aggregations require a specific ordering of a node's neighbors. Let \mathcal{N}_v denote the ordered list of node v's neighbors and $\mathcal{L}_v^{(i)}$ denote a list of the first i elements in \mathcal{N}_v :

$$\mathcal{L}_v^{(i)} = \left(\mathcal{N}_v(1), \mathcal{N}_v(2), ..., \mathcal{N}_v(i)\right)$$

where $\mathcal{N}_v(i)$ is the *i*-th neighbor of node v.

 $\mathcal{L}_v^{(i)}$ represents a necessary intermediate aggregation step for computing $a_v^{(k)}$ (since sequential aggregations are not commutative), and therefore any HAG must compute $\mathcal{L}_v^{(i)}$ as an intermediate aggregation. Counting the number of distinct $\mathcal{L}_v^{(i)}$ (where $v \in \mathcal{V}$ and $1 < i \leq |\mathcal{N}_v|$) provides a lower bound on the number of aggregations any equivalent HAG must perform. Assuming $\widehat{\mathcal{G}}_o$ is a globally optimal HAG under the cost model, we have:

$$cost(\mathcal{M}, \widehat{\mathcal{G}}_o) \ge \alpha_{\mathcal{M}} \times lb + (\beta_{\mathcal{M}} - \alpha_{\mathcal{M}})|\mathcal{V}|$$

where lb is the number of distinct $\mathcal{L}_v^{(i)}$ that must be computed by any equivalent HAG.

Assuming $\widehat{\mathcal{G}}$ is the output HAG of Algorithm 3, we prove that $cost(\mathcal{M}, \widehat{\mathcal{G}}) = cost(\mathcal{M}, \widehat{\mathcal{G}}_o)$ by using contradiction. In the case $cost(\mathcal{M}, \widehat{\mathcal{G}}) > cost(\mathcal{M}, \widehat{\mathcal{G}}_o)$, $\widehat{\mathcal{G}}$ must perform more than lb aggregations.

Case 1. One possible case is that $\widehat{\mathcal{G}}$ computes at least one aggregation that is not a prefix of any \mathcal{N}_v , indicating that $\widehat{\mathcal{G}}$ performs some useless aggregations, which contradicts with the fact that all intermediate aggregations added to $\widehat{\mathcal{G}}$ must be used at least once.

Case 2. The other possible case is that $\widehat{\mathcal{G}}$ computes the aggregation of some $\mathcal{L}_v^{(i)}$ multiple times. However, in Algorithm 3, each iteration reduces the number of aggregations by at least 1, and there are $|\mathcal{E}|$ aggregations initially. This implies there cannot be redundant aggregations after $|\mathcal{E}|$ iterations, which contradicts with the precondition of Case 2.

C Proof of Theorem 3

Proof. The idea of the proof is to build a *monotone submodular function* [20] based on the cost model.

For any GNN-graph \mathcal{G} and an equivalent $\widehat{\mathcal{G}}$, we define

$$f(\widehat{\mathcal{G}}) = cost(\mathcal{M}, \mathcal{G}) - cost(\mathcal{M}, \widehat{\mathcal{G}})$$
 (4)

$$= \alpha_{\mathcal{M}}(|\mathcal{E}| - |\widehat{\mathcal{E}}| + |\mathcal{V}_A|) \tag{5}$$

where V_A is the set of aggregation nodes in $\widehat{\mathcal{G}}$, and \mathcal{E} and $\widehat{\mathcal{E}}$ are the set of edges in \mathcal{G} and $\widehat{\mathcal{G}}$, respectively. $f(\widehat{\mathcal{G}})$ measures the number of aggregations that can be saved by using $\widehat{\mathcal{G}}$ for GNN training.

We begin by defining the subset relations between different HAGs. For two HAGs $\widehat{\mathcal{G}}$ and $\widehat{\mathcal{G}}'$, we define $\widehat{\mathcal{G}} \subseteq \widehat{\mathcal{G}}'$ iff \mathcal{V}_A is a subset of \mathcal{V}_A' , where \mathcal{V}_A and \mathcal{V}_A' are the aggregation nodes in $\widehat{\mathcal{G}}$ and $\widehat{\mathcal{G}}'$, respectively.

Prove that $f(\widehat{\mathcal{G}})$ **is monotone.** We show that for all $\widehat{\mathcal{G}} \subseteq \widehat{\mathcal{G}}'$, $f(\widehat{\mathcal{G}}) \leq f(\widehat{\mathcal{G}}')$. This is true since $\widehat{\mathcal{G}} \subseteq \widehat{\mathcal{G}}'$ indicates that $\widehat{\mathcal{G}}'$ contains all aggregation nodes in $\widehat{\mathcal{G}}$, which applies that $\widehat{\mathcal{G}}'$ can at least save the same number of aggregations as $\widehat{\mathcal{G}}$.

Prove that $f(\widehat{\mathcal{G}})$ **is submodular.** We show that for all $\widehat{\mathcal{G}} \subseteq \widehat{\mathcal{G}}'$ and any aggregation node n, $f(\widehat{\mathcal{G}} + \{n\}) - f(\widehat{\mathcal{G}}) \ge f(\widehat{\mathcal{G}}' + \{n\}) - f(\widehat{\mathcal{G}}')$. This inequality holds because $f(\widehat{\mathcal{G}} + \{n\}) - f(\widehat{\mathcal{G}})$ measures the number of aggregations we can further save by adding aggregation n to the existing HAG, which monotonically decreases as we add more aggregation nodes to the HAG.

Let $\widehat{\mathcal{G}}^{(i)}$ denote the result HAG after the *i*-th iteration of Algorithm 3. $\widehat{\mathcal{G}}^{(i)}$ includes exactly *i* aggregation nodes. Let $\widehat{\mathcal{G}}_o$ denote the optimal HAG under the cost model with *k* aggregation nodes. We claim via induction that for $0 \le i \le k$,

$$f(\widehat{\mathcal{G}}_o) - f(\widehat{\mathcal{G}}^{(i)}) \le (1 - 1/k)^i f(\widehat{\mathcal{G}}_o) \tag{6}$$

The base case is trivially true. In the *i*-th step, Algorithm 3 selects an aggregation node a_i by maximizing the marginal gain $f(\widehat{\mathcal{G}}^{(i)}+a_i)-f(\widehat{\mathcal{G}}^{(i)})$. Observe that the remaining aggregation nodes includes $\widehat{\mathcal{G}}_o\setminus\widehat{\mathcal{G}}^{(i-1)}$, a set of at most k elements. The submodularity applies that

$$f(\widehat{\mathcal{G}}_o) - f(\widehat{\mathcal{G}}^{(i-1)}) \le \sum_{a \in \widehat{\mathcal{G}}_o \setminus \widehat{\mathcal{G}}^{(i-1)}} \left(f(\widehat{\mathcal{G}}^{(i)} + a) - f(\widehat{\mathcal{G}}^{(i)}) \right)$$

and this implies that the aggregation node a_i has marginal value

$$f(\widehat{\mathcal{G}}^{(i-1)} + a_i) - f(\widehat{\mathcal{G}}^{(i-1)})$$

$$\geq \frac{1}{|\widehat{\mathcal{G}}_o \setminus \widehat{\mathcal{G}}^{(i-1)}|} \sum_{a \in \widehat{\mathcal{G}}_o \setminus \widehat{\mathcal{G}}^{(i-1)}} \left(f(\widehat{\mathcal{G}}^{(i)} + a) - f(\widehat{\mathcal{G}}^{(i)}) \right)$$

$$\geq \frac{1}{k} \left(f(\widehat{\mathcal{G}}_o) - f(\widehat{\mathcal{G}}^{(i-1)}) \right)$$

Assuming that Inequality 6 holds for $\widehat{\mathcal{G}}^{(i-1)}$, we have

$$\begin{split} f(\widehat{\mathcal{G}}_{o}) - f(\widehat{\mathcal{G}}^{(i)}) &= f(\widehat{\mathcal{G}}_{o}) - f(\widehat{\mathcal{G}}^{(i-1)}) - \left(f(\widehat{\mathcal{G}}^{(i)}) - f(\widehat{\mathcal{G}}^{(i-1)})\right) \\ &\leq f(\widehat{\mathcal{G}}_{o}) - f(\widehat{\mathcal{G}}^{(i-1)}) - \frac{1}{k} \left(f(\widehat{\mathcal{G}}_{o}) - f(\widehat{\mathcal{G}}^{(i-1)})\right) \\ &= (1 - 1/k) \left(f(\widehat{\mathcal{G}}_{o}) - f(\widehat{\mathcal{G}}^{(i-1)})\right) \\ &\leq (1 - 1/k)^{i} f(\widehat{\mathcal{G}}_{o}) \end{split}$$

which proves Inequality 6. Therefore, we have

$$f(\widehat{\mathcal{G}}_o) - f(\widehat{\mathcal{G}}^{(k)}) \le (1 - 1/k)^k f(\widehat{\mathcal{G}}_o) \le e^{-1} f(\widehat{\mathcal{G}}_o)$$

By taking in the definition of $f(\cdot)$, we have

$$cost(\mathcal{M}, \widehat{\mathcal{G}}) \leq \frac{1}{e} cost(\mathcal{M}, \mathcal{G}) + \frac{e-1}{e} cost(\mathcal{M}, \widehat{\mathcal{G}}_o)$$

D Time Complexity of Algorithm 3

Theorem 4. The overall time complexity of Algorithm 3 is $O(capacity \times |\mathcal{V}| + |\mathcal{E}| \times \log |\mathcal{V}|)$.

Proof. We use a *heap* to maintain the redundancy score of each potential node pair and only update the heap when we add and remove edges in $\widehat{\mathcal{E}}$. Since the depth of the heap is at most $O(\log |\mathcal{V}|)^{-1}$, querying the most redundant binary aggregation and modifying $\widehat{\mathcal{E}}$ each takes $O(\log |\mathcal{V}|)$ time.

First, we calculate the number of queries and updates to the heap structure:

- The algorithm iteratively pull the most redundant binary aggregation from the heap and add it to \mathcal{V}_A . Since the number of vertices in \mathcal{V}_A is smaller than *capacity*, the total number of queries is O(capacity).
- The algorithm inserts two new edges into $\widehat{\mathcal{E}}$ in line 16 and removes one edge from $\widehat{\mathcal{E}}$ in line 19. Since line 16 can be invoked at most O(capacity) times, the total number of invocations to line 19 is $O(|\mathcal{E}| + 2 \times capacity)$. Therefore, the overall number of updates is $O(|\mathcal{E}| + capacity)$.

Second, the enumeration over all vertices in V (line 17) involves time complexity of $O(capacity \times |V|)$. Therefore, the overall time complexity of Algorithm 3 is

$$O(capacity \times |\mathcal{V}| + (|\mathcal{E}| + capacity) \times \log |\mathcal{V}|)$$

= $O(capacity \times |\mathcal{V}| + |\mathcal{E}| \times \log |\mathcal{V}|)$

 \Box

¹This is because there can be at most $O(|\mathcal{V}|^2)$ node pairs.