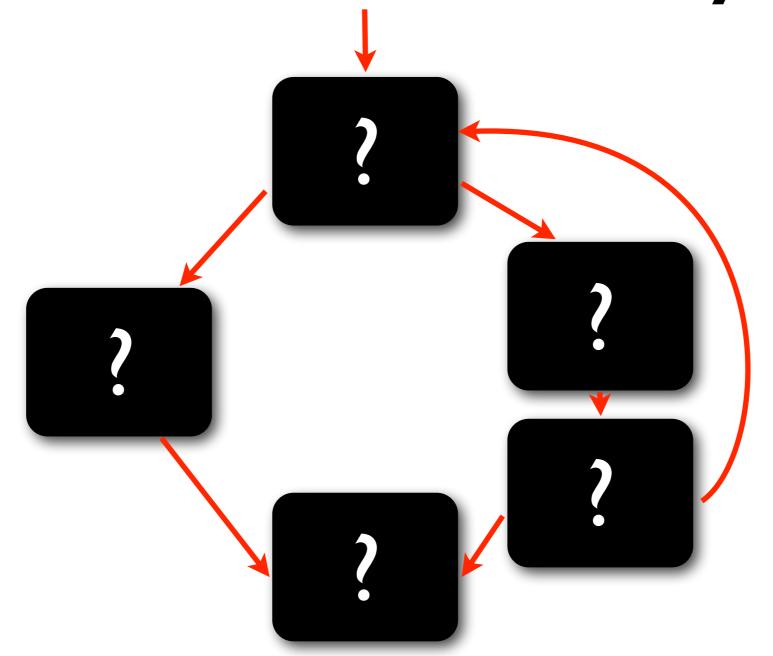
Lecture 2 Unreachable-code & -procedure elimination

Control-flow analysis



Discovering information about how *control* (e.g. the program counter) may move through a program.

Intra-procedural analysis

An intra-procedural analysis collects information about the code inside a single procedure.

We may repeat it many times (i.e. once per procedure), but information is only propagated within the boundaries of each procedure, not between procedures.

One example of an intra-procedural control-flow optimisation (an analysis and an accompanying transformation) is *unreachable-code elimination*.

```
int f(int x, int y) {
  int z = x * y;
  return x + y;
}
```

Dead code computes unused values. (Waste of time.)

```
int f(int x, int y) {
  return x + y;
  int z = x * y; UNREACHABLE
}
```

Unreachable code cannot possibly be executed. (Waste of space.)

Deadness is a *data-flow* property: "May this data ever arrive anywhere?"

Unreachability is a control-flow property: "May control ever arrive here?"

```
int z = x * y;
}
```

```
int f(int x, int y) {
  if (g(x))
    int z = x * y; UNREACHABLE?
  return x + y;
bool g(int x) {
  return false;
```

```
int f(int x, int y) {
  if (g(x)) {
    int z = x * y; UNREACHABLE?
  return x + y;
bool g(int x) {
  return ...;
```

```
int f(int x, int y) {
   if (g(x)) {
    int z = x * y; UNREACHABLE?
   }
  return x + y;
}
```

In general, this is undecidable. (Arithmetic is undecidable; cf. halting problem.)

- Many interesting properties of programs are undecidable and cannot be computed precisely...
- ...so they must be approximated.
- A broken program is much worse than an inefficient one...
- ...so we must err on the side of safety.

- If we decide that code is unreachable then we may do something dangerous (e.g. remove it!)...
- ...so the safe strategy is to overestimate reachability.
- If we can't easily tell whether code is reachable, we just assume that it is. (This is conservative.)
- For example, we assume
 - both branches of a conditional are reachable
 - and that loops always terminate.

Naïvely,

```
if (false) {
  int z = x * y;
}
```

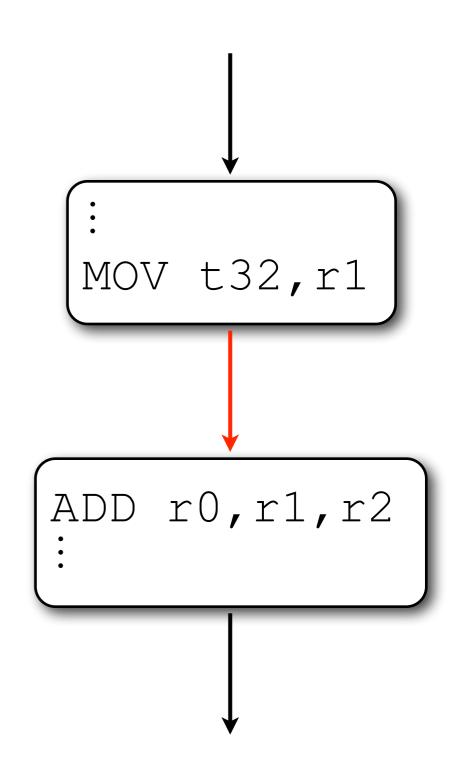
this instruction is reachable,

```
while (true) {
   // Code without 'break'
}
int z = x * y;
```

and so is this one.

Another source of uncertainty is encountered when constructing the original flowgraph: the presence of indirect branches (also known as "computed jumps").

```
MOV t32, r1
      JMP lab1
lab1: ADD r0, r1, r2
```




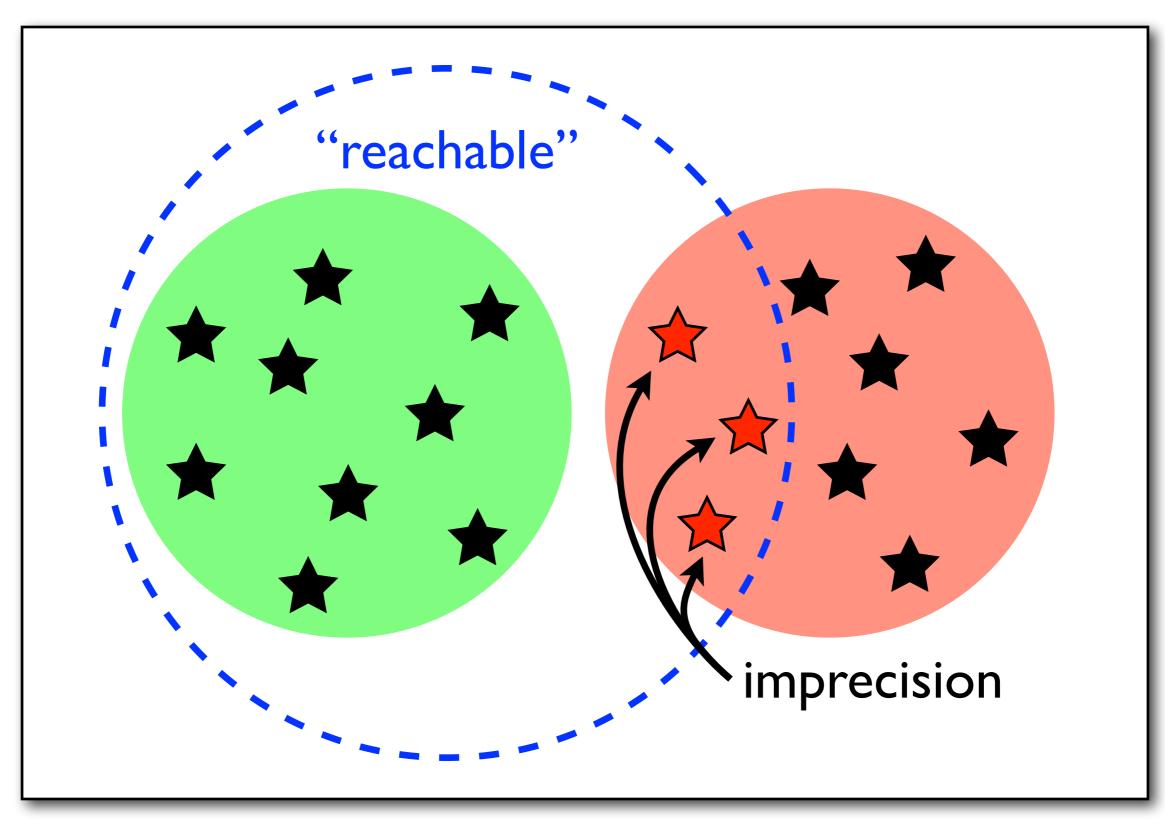
```
MOV t33, #&lab1
MOV t34, #&lab2
MOV t35, #&lab3
                 →lab1: ADD r0, r1, r2
     t32
                 lab2: MUL r3,r4,r5
                  lab3: MOV r0, r1
```

```
MOV t33, #&lab1
               MOV t34, #&lab2
               MOV t35, #&lab3
                                 MOV r0, r1
                 MUL r3, r4, r5
ADD r0, r1, r2
```

Again, this is a conservative overestimation of reachability.

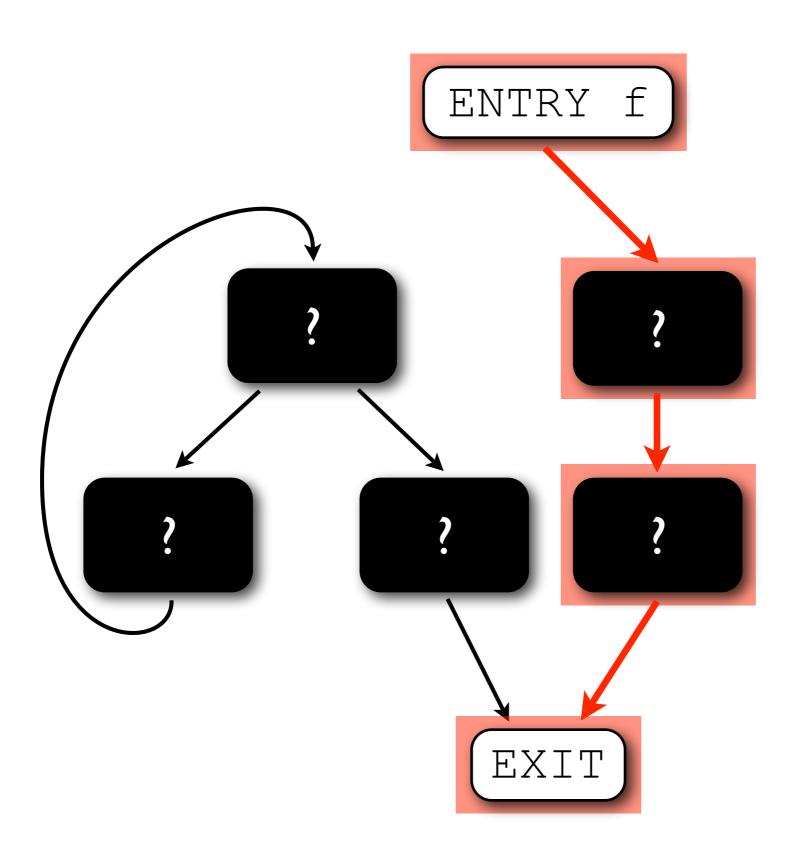
In the worst-case scenario in which branch-address computations are completely unrestricted (i.e. the target of a jump could be absolutely anywhere), the presence of an indirect branch forces us to assume that all instructions are potentially reachable in order to guarantee safety.

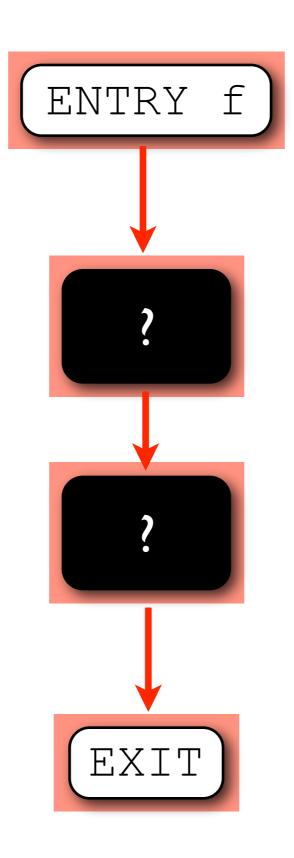




This naïve reachability analysis is simplistic, but has the advantage of corresponding to a very straightforward operation on the flowgraph of a procedure:

- .mark the procedure's entry node as reachable;
- 2.mark every successor of a marked node as reachable and repeat until no further marking is required.





Programmers rarely write code which is completely unreachable in this naïve sense. Why bother with this analysis?

- Naïvely unreachable code may be introduced as a result of other optimising transformations.
- With a little more effort, we can do a better job.

Obviously, if the conditional expression in an if statement is literally the constant "false", it's safe to assume that the statements within are unreachable.

```
if (false) {
  int z = x * y; UNREACHABLE
}
```

But programmers never write code like that either.

However, other optimisations might produce such code. For example, copy propagation:

```
bool debug = false;
:
if (debug) {
  int z = x * y;
}
```

However, other optimisations might produce such code. For example, copy propagation:

```
:
if (false) {
   int z = x * y; UNREACHABLE
}
```

We can try to spot (slightly) more subtle things too.

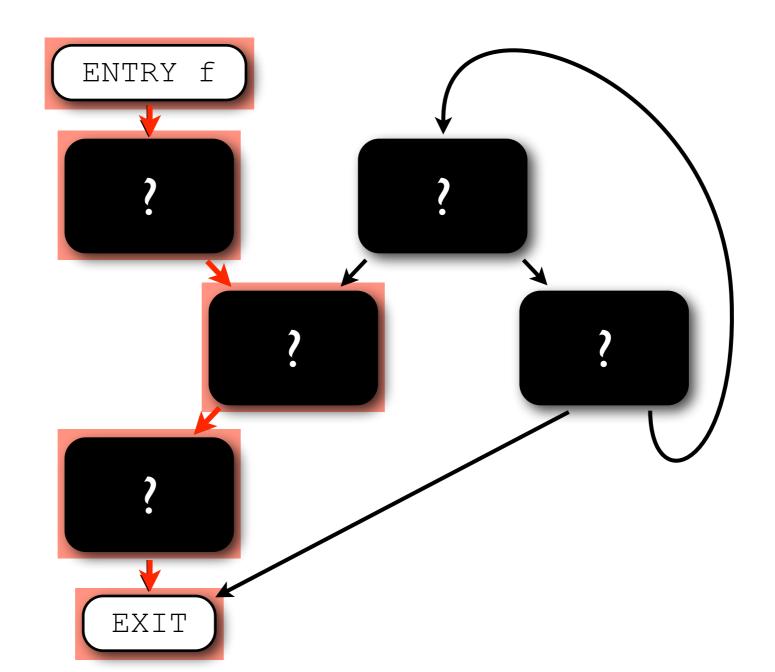
```
if (!true) {...}
if (false && ...) {...}
if (x != x) {...}
while (true) {...}
```

Note, however, that the reachability analysis no longer consists simply of checking whether any paths to an instruction exist in the flowgraph, but whether any of the paths to an instruction are actually executable.

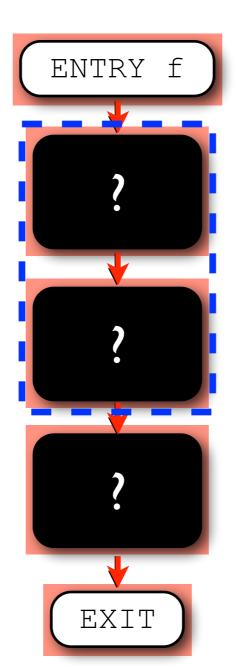
With more effort we may get arbitrarily clever at spotting non-executable paths in particular cases, but in general the undecidability of arithmetic means that we cannot always spot them all.

Although unreachable-code elimination can only make a program smaller, it may enable other optimisations which make the program faster.


For example, straightening is an optimisation which can eliminate jumps between basic blocks by coalescing them:



For example, straightening is an optimisation which can eliminate jumps between basic blocks by coalescing them:



For example, straightening is an optimisation which can eliminate jumps between basic blocks by coalescing them:



Straightening
has removed a branch
instruction, so the
new program
will execute faster.

Inter-procedural analysis

An inter-procedural analysis collects information about an entire program.

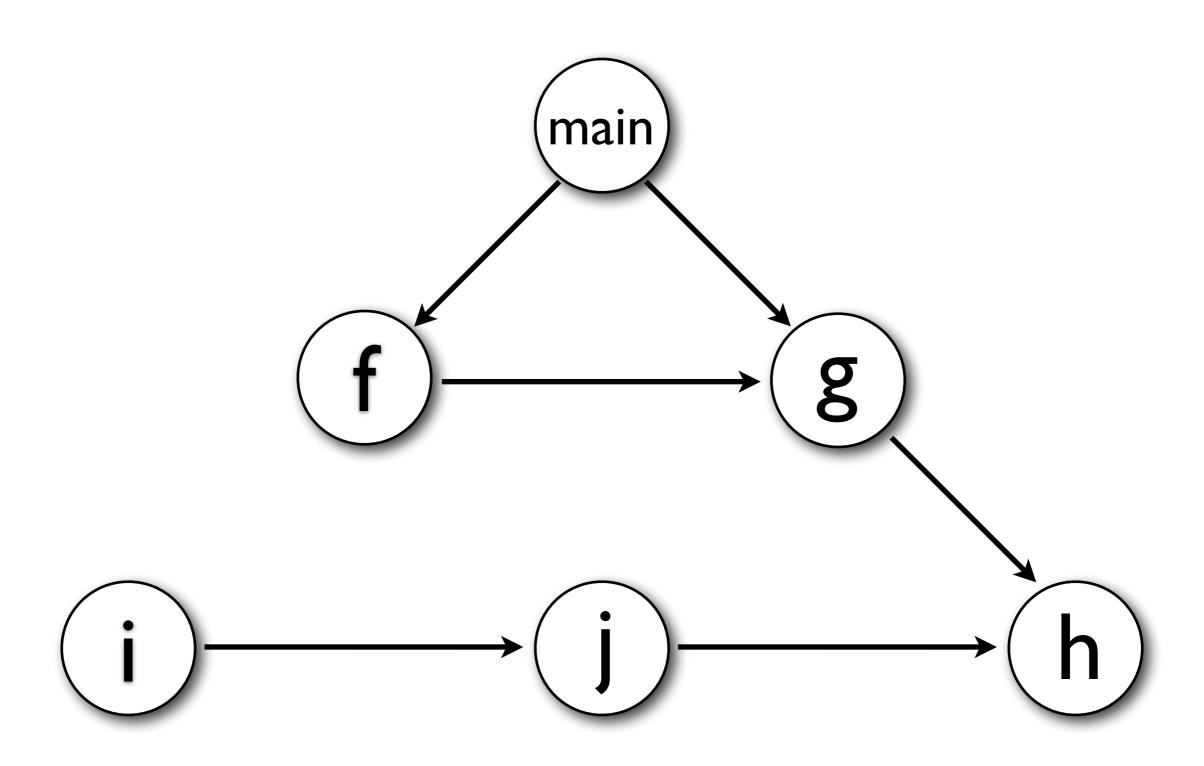
Information is collected from the instructions of each procedure and then propagated between procedures.

One example of an inter-procedural control-flow optimisation (an analysis and an accompanying transformation) is unreachable-procedure elimination.

Unreachable procedures

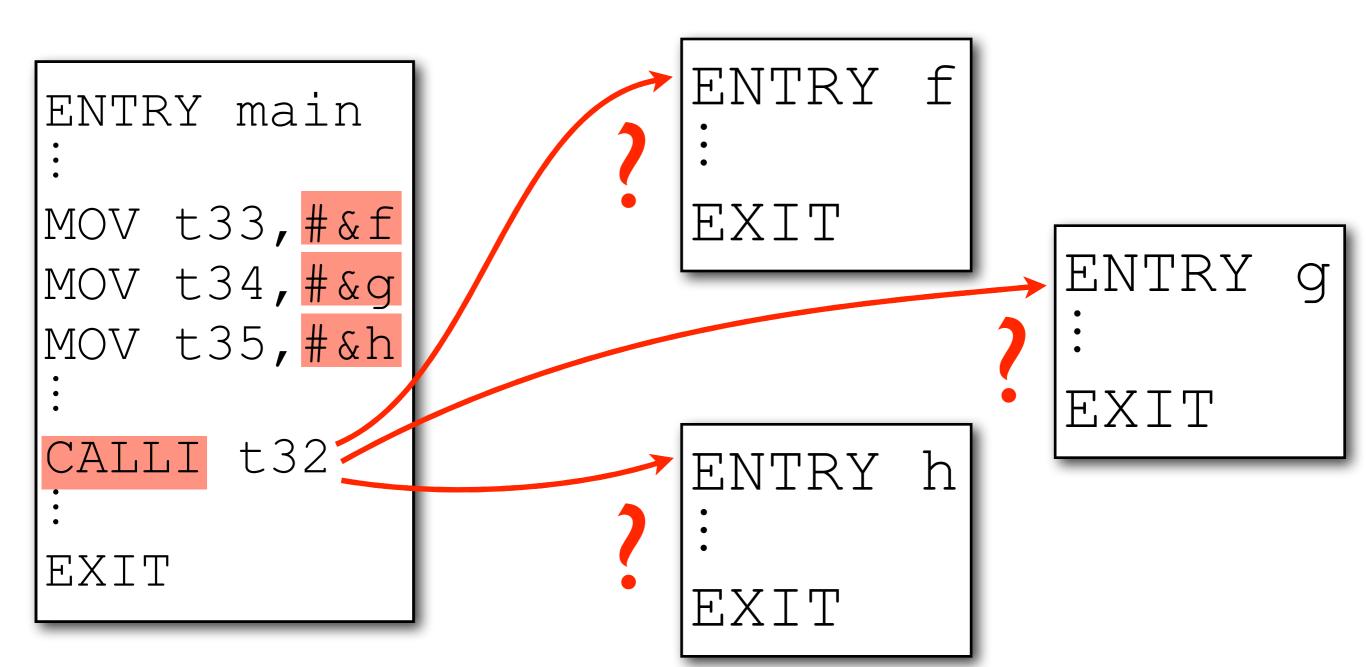
Unreachable-procedure elimination is very similar in spirit to unreachable-code elimination, but relies on a different data structure known as a call graph.

Call graphs



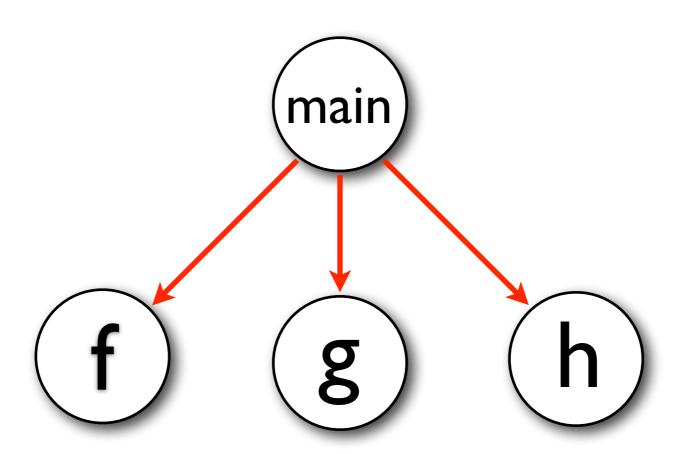
Call graphs

Again, the precision of the graph is compromised in the presence of *indirect calls*.



Call graphs

Again, the precision of the graph is compromised in the presence of *indirect calls*.



And as before, this is a safe overestimation of reachability.

Call graphs

In general, we assume that a procedure containing an indirect call has *all* address-taken procedures as successors in the call graph — i.e., it could call any of them.

This is obviously safe; it is also obviously imprecise.

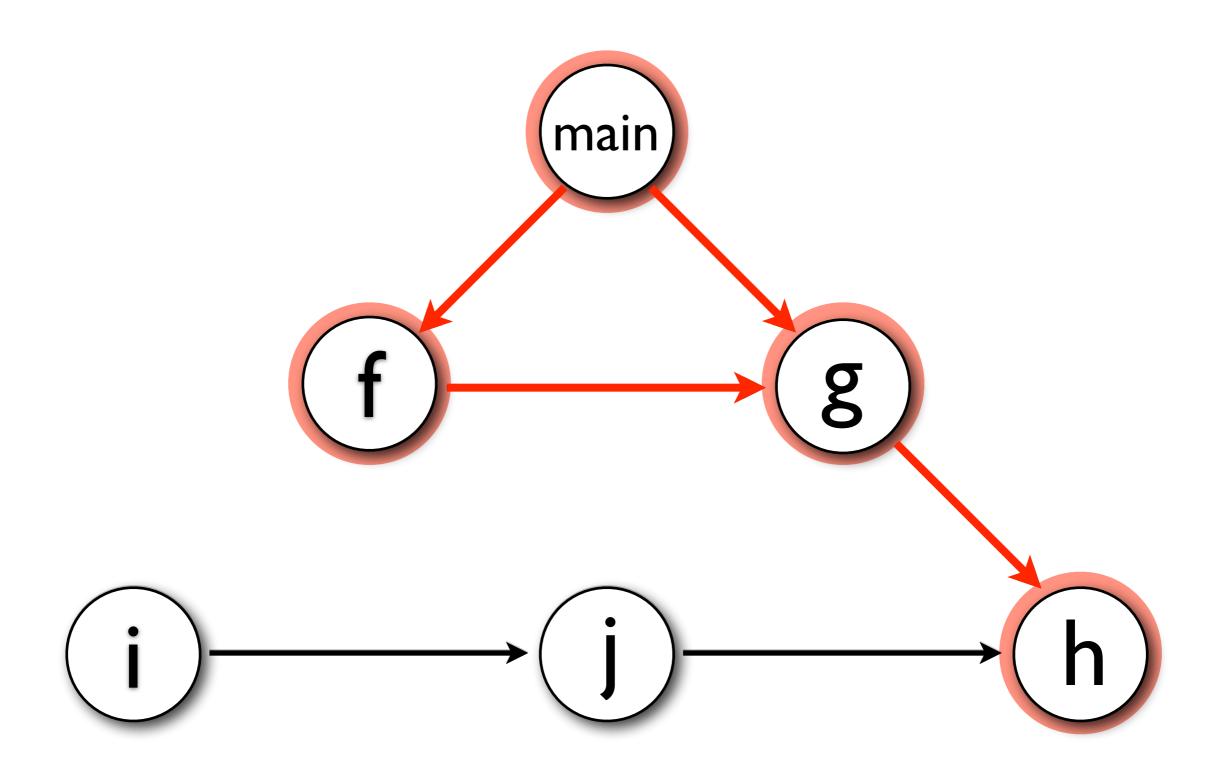
As before, it might be possible to do better by application of more careful methods (e.g. tracking data-flow of procedure variables).

Unreachable procedures

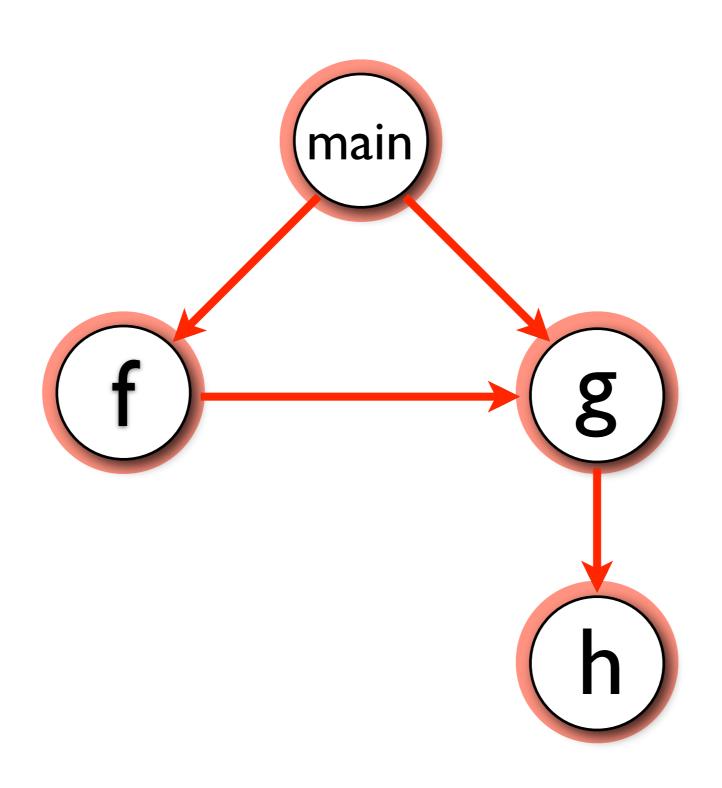
The reachability analysis is virtually identical to that used in unreachable-code elimination, but this time operates on the call graph of the entire program (vs. the flowgraph of a single procedure):

- .mark procedure main as callable;
- 2.mark every successor of a marked node as callable and repeat until no further marking is required.

Unreachable procedures



Unreachable procedures



Safety of transformations

- All instructions/procedures to which control may flow at execution time will definitely be marked by the reachability analyses...
- ...but not vice versa, since some marked nodes might never be executed.
- Both transformations will definitely not delete any instructions/procedures which are needed to execute the program...
- ...but they might leave others alone too.

Empty then in if-then

```
if (f(x)) {
}
```

(Assuming that f has no side effects.)

Empty else in if-then-else

```
if (f(x)) {
  z = x * y;
} else {
}
```

Empty then in if-then-else

```
if (!f(x)) {
} else {
  z = x * y;
}
```

Empty then and else in if-then-else

```
if (f(x)) {
} else {
}
```

Constant condition

```
if (true) {
  z = x * y;
}
```

Nested if with common subexpression

```
if (x > 3 && t) {
  if (x > 3) {
    z = x * y;
  } else {
    z = y - x
```

Loop simplification

```
int x = 0;
int i = 0;
while (i < 4) {
  i = i + 1;
  x = x + i;
}</pre>
```

Loop simplification

```
int x = 10;
int i = 4;
```

Summary

- Control-flow analysis operates on the control structure of a program (flowgraphs and call graphs)
- Unreachable-code elimination is an intraprocedural optimisation which reduces code size
- Unreachable-procedure elimination is a similar, inter-procedural optimisation making use of the program's call graph
- Analyses for both optimisations must be imprecise in order to guarantee safety