### Mobile and Sensor Systems

Lecture 3: Infrastructure, Ad-hoc and Delay Tolerant Mobile Networks

Dr Cecilia Mascolo



#### In this lecture

- In this lecture we will describe the difference in infrastructure and ad hoc networks and we will introduce ad hoc routing protocols.
- We will also introduce disconnected ad hoc networks and delay tolerant routing protocols.

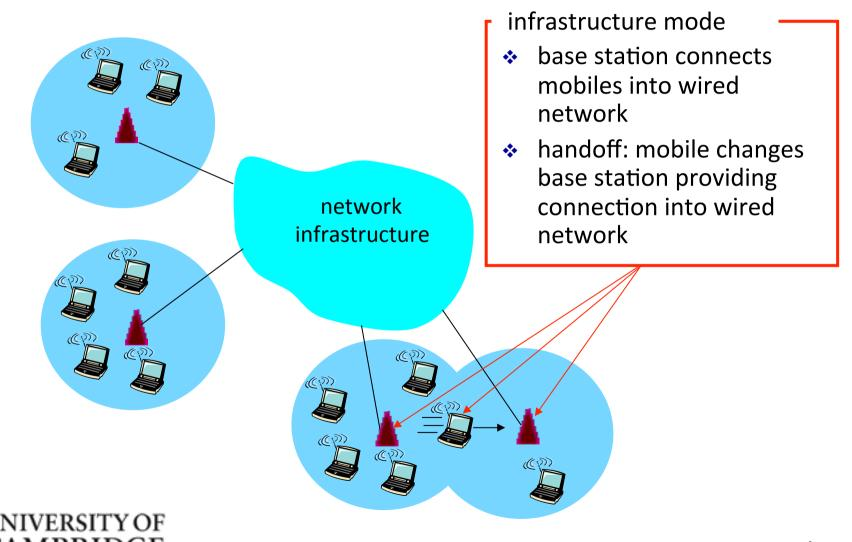


#### Infrastucture-based sv Ad-hoc

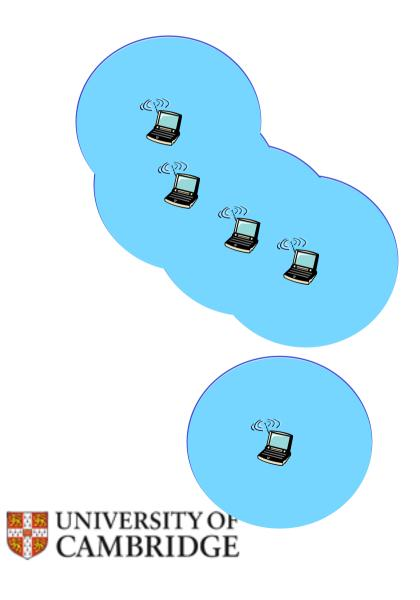
- Wireless communication can be organized in two different fashions:
  - This might depend on the application and on the network set up.



#### Infrastructure-based



#### Ad-hoc

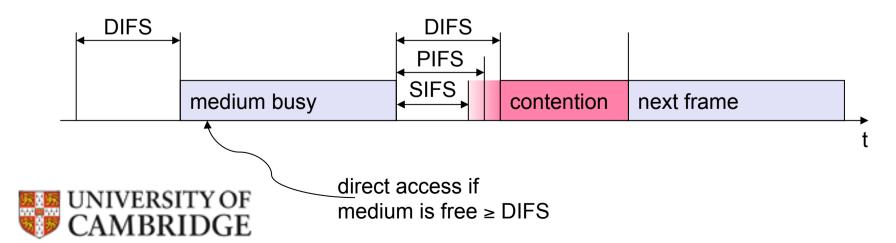


#### ad hoc mode

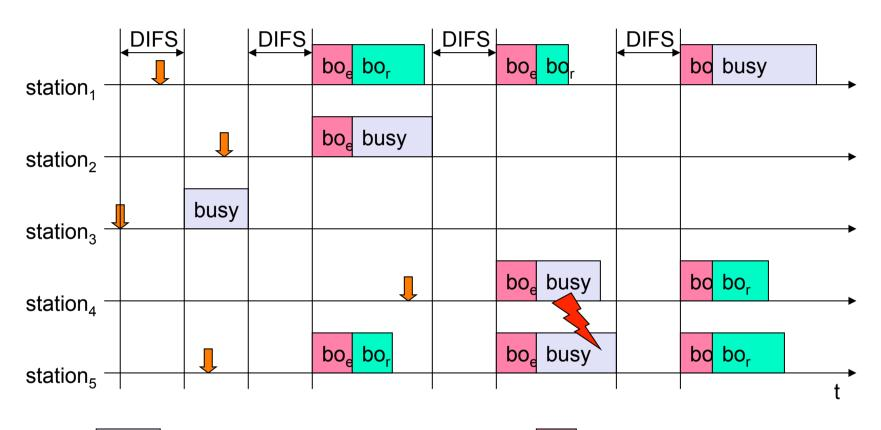
- no base stations
- nodes can only transmit to other nodes within link coverage
- nodes organize
   themselves into a
   network: route among
   themselves

### 802.11 - MAC layer (recap)

- Priorities
  - defined through different inter frame spaces
  - no guaranteed, hard priorities
  - SIFS (Short Inter Frame Spacing)
    - highest priority, for ACK, CTS, polling response
  - PIFS (PCF IFS)
    - medium priority, for time-bounded service using PCF
  - DIFS (DCF, Distributed Coordination Function IFS)
    - lowest priority, for asynchronous data service



### 802. II – competing stations



busy medium not idle (frame, ack etc.)

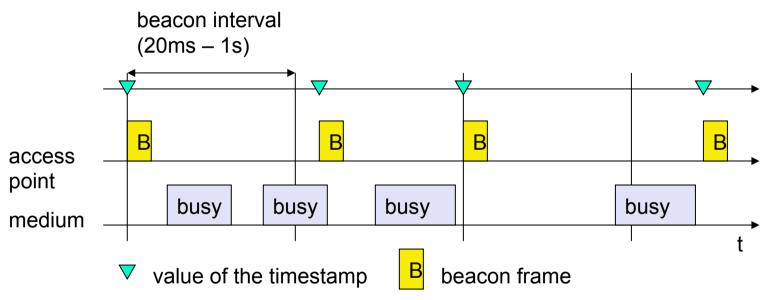
bo<sub>e</sub> elapsed backoff time

packet arrival at MAC

bo<sub>r</sub> residual backoff time



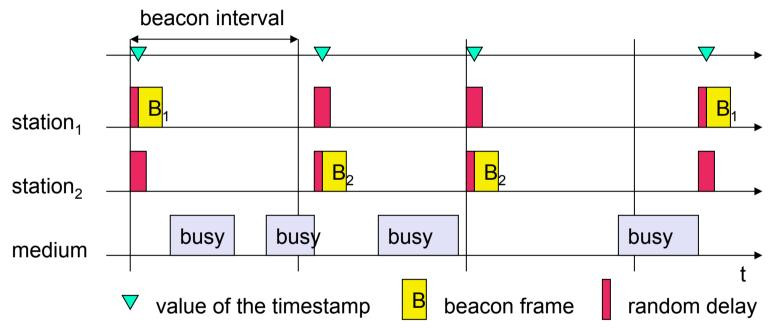
# Synchronization using a Beacon (infrastructure)



- •Nodes need to keep a tight synchronized clock with the access point: this is useful for power management and coordination of frequency hopping or contention slots.
- •Beacons are sent semi-periodically [ei when the medium is not busy]



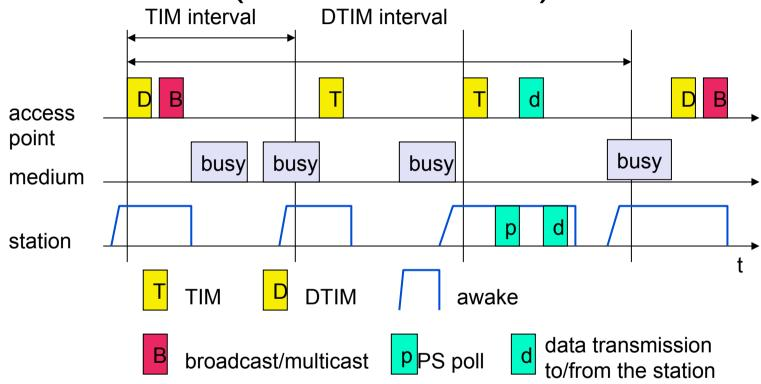
# Synchronization using a Beacon (ad-hoc)



- •In ad hoc mode each station transmits a beacon after the beacon interval [semi periodic again]
- •Random backoffs are applied to beacons too: all station adjust clock to beacons received and suppress their beacon for the beacon interval



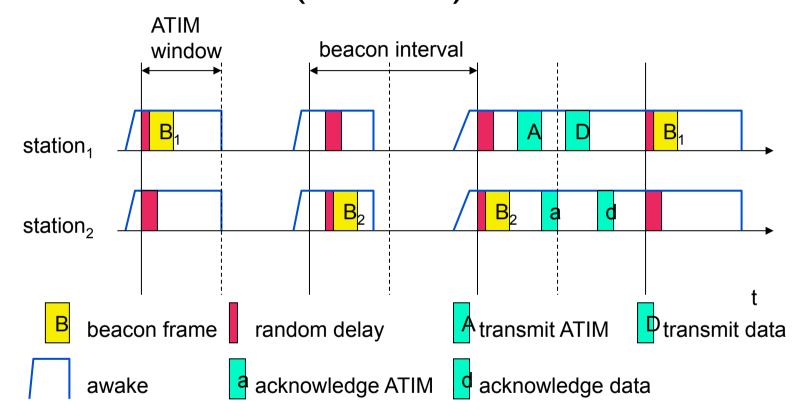
# Power saving with wake-up patterns (infrastructure)



TIM: list of stations for which there will be data in the slot DTIM Interval indicates the delivery traffic indication map: for broadcast and multicast frames. It's a multiple of TIM



# Power saving with wake-up patterns (ad-hoc)



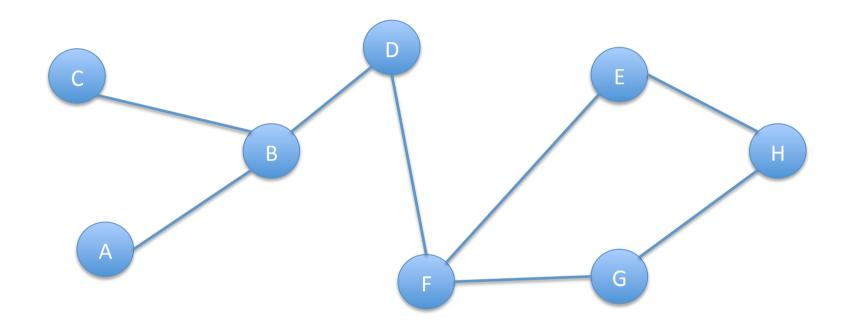
ATIM is the transmission map for ad hoc traffic: all stations stay awake for this slot



# Examples of Multi-hop Ad hoc Networks



#### A schematic of an ad hoc network





Note that this is a static snapshot: the network will be reconfiguring when nodes move.

### Examples of Ad-hoc Networking

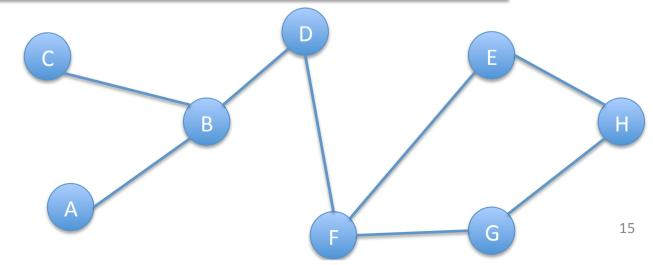
- Destination Sequenced Distance Vector
   (DSDV) Routing.
- Proactive: routes are maintained also when not needed. Each node maintains a table with a route to every node.
- Each entry of the table has a sequence number assigned by the destination.

Dest. Next Hop, Hops Required, Dest. Seq. number.



### DSDV: Routing Table for Node D

Dest	Nexthop	Hops	SequenceN
A	В	2	406
В	В	I	128
C	В	2	564
D	D	0	710
E	F	2	392
F	F	I	076
G	F	2	128
Н	F	3	050





### **DSDV** Routing Updates

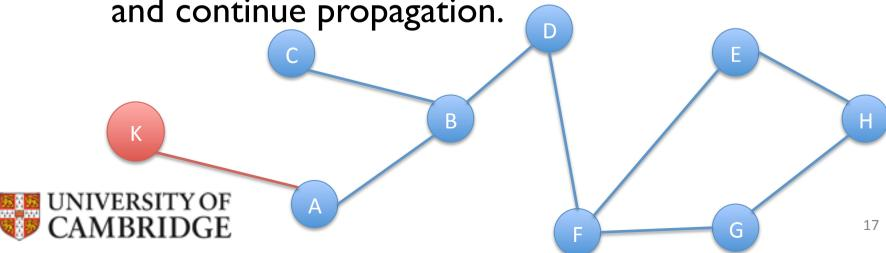
- Each node periodically transmits updates.
- Includes its own sequences number, routing table updates.
- Nodes also send routing table updates for some incremental link changes.
- When two routes to a destination received from two different neighbors, choose the one with greatest destination sequence number.
- If equal (when would they be equal?), choose the smaller metric (hop count).



### DSDV: When a new link appears (ie a node moved closer)When K joins it

- - Transmits routing table <K,K,0,101>
  - Node A receives it and inserts in routing table: <K,K,I,101>
  - Node A propagates the new route to neighbours.

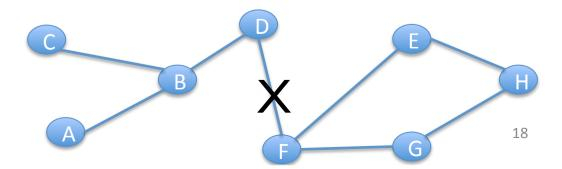
- Neighbours of A update table with <K,A,2,101> and continue propagation.



# DSDV: When a link breaks (ie a node moves away)

- The link between D and F breaks (the two nodes move apart or the wireless link has no connection for other reasons).
- Node D notices the break (eg lack of table update from F):
  - Updates hop count to F to infinity.
  - Increments the sequence number for F,E,G,H
  - Then:

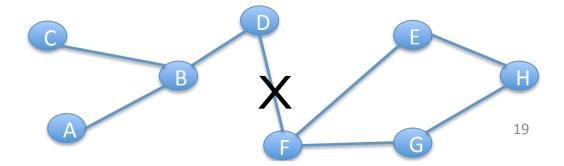




# DSDV: When a link breaks (ie a node moves away)

- Then Node D sends updates with new route information:
  - <F, -,∞, 077>
  - $\langle E, -, \infty, 393 \rangle$
  - <G,-,∞, 129>
  - <H,-,∞, 051>





#### **DSDV: Limitations**

- Circulating and maintaining table updates is expensive for the network.
  - Especially if this is battery powered.
- If the network changes a lot then these updates might be worthwhile but only if all nodes need to communicate to all others
  - Why would a node need to keep updates of routes to nodes it does not need to communicate with?



# Another Ad-hoc routing example Dynamic Source Routing (DSR)

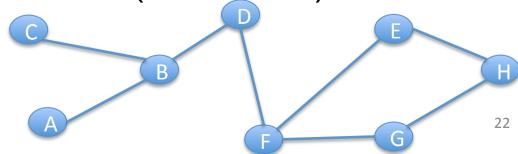
- DSR is a reactive protocol: routes are searched only when communication with a node is needed.
- When a node needs to communicate it sends a route request packet.
- Nodes receive it and add themselves to the path and propagate the request to their neighbours.
- Eventually the destination node is found and the path is sent back to the source (how?).



### DSR example

- Node A needs to communicate with F. Sends request <A,F, [-],101>.
- Node B receives the request and forwards:
  - < A, F, [B], 101 >.
- Node D receives it and forwards:
  - -<A,F,[B,D],101>.
- Node F receives it and ? (continued).

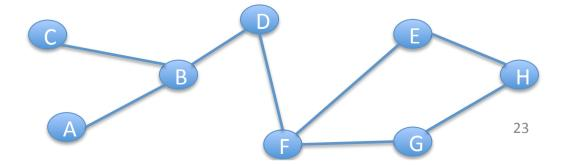




### DSR example (continued)

- Node F receives it and:
  - If links are symmetric sends the path back following the indicated inverse route.
  - Or, if it has cached a path to A uses it.
  - Otherwise it sends a route request for A.





#### **DSR Comments**

- Sequence numbers are used to avoid routing loops.
- Routes are cached for some time to avoid frequent route requests by intermediate nodes.
- Low mobility and low traffic are the best scenarios for this protocol.



# Hybrid Solutions Zone Routing Protocol (ZRP)

- Zone routing is a hybrid protocol which combines proactive with reactive approaches.
- A zone around node N is maintained where routes are collected proactively.
- Beyond the zone an inter zone protocol is responsible to determine the routes in a reactive way.



#### Disconnected Ad-hoc Networks

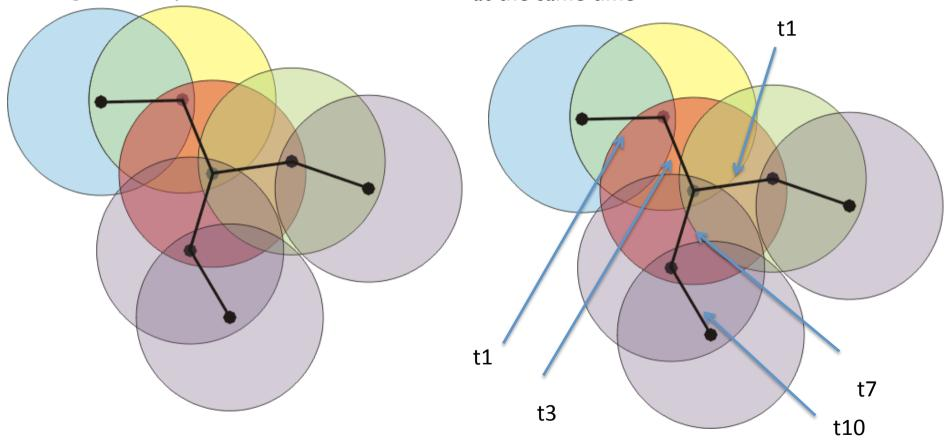
- The protocols we have seen until now only work when there is a "connected path" among the communicating nodes
- l.e. no storage on intermediate nodes is allowed.
- The protocols do not work when this is not the case.



# Connected vs Disconnected Ad-hoc Networks

Connected: there is a connected path among each couple

Disconnected: not all links are present at the same time





## Delay Tolerant Networks and Protocols

- These protocols do not assume a temporally connected path among the nodes.
- Nodes can accept a packet and deliver it later, after some time storing it.




### Example: Epidemic Routing

- A flooding protocol which allows nodes to store packets before forwarding.
- A node accepts a packet, moves while carrying the packet and then forwards at a different time to a different neighbourhood.
- Flooding is always expensive (many transmissions, large buffers needed)



### Example










### Example continued









#### Can we do better?

- Exploit the knowledge on the mobility of the nodes
- Is the mobility deterministic (ie. Always on the same path at same times like busses)? Maybe we can even control the mobility of some of the nodes!
- If not fixed, is it at least predictable?
- If not predictable, random...



### When mobility is predictable

- Prediction of mobility techniques need to be applied unless you want to use "epidemic".
- Instead of blindly forwarding packets to all or some neighbors, intermediate nodes estimate the chance, for each outgoing link, of eventually reaching the destination.
- Based on this estimation, the intermediate nodes decide whether to store the packet and wait for a better chance, or decide to which nodes (and the time) to forward.



### Context Aware Routing (CAR)

- A node chooses the best carrier to reach a specific node. How is the best carrier neighbour chosen?
  - Host mobility, host colocation with destination node, battery.
  - A utility function which weights these aspects
  - Kalman Filter is used to predict future host colocation with destination based on previous history.
- The approach is based on local knowledge only.



#### Reference

- Agrawal, D. & Zheng, Q. (2006). Introduction to wireless and mobile systems. Thomson.
- A. Vahdat and D. Becker, Epidemic routing for partially-connected ad hoc networks, 2000.
- M. Musolesi and C. Mascolo. CAR: Contextaware Adaptive Routing for Delay Tolerant Mobile Networks. In IEEE Transactions on Mobile Computing. Vol. 8(2). pp. 246-260. February 2009.

