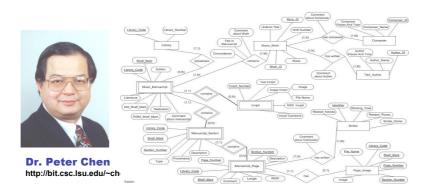
Databases: Lecture 11: Entity/Relationship modelling Timothy G. Griffin Lent Term 2010



www.cl.cam.ac.uk/Teaching/current/Databases/

Conceptual Design

- What are the *entities* and *relationships* in the enterprise?
- What information about these entities and relationships should we store in the database?
- What are the integrity constraints (business rules) that hold?
- We can represent this information pictorially in E/R diagrams (and then map these to a relational schema later).

E/R basics

- An entity is a real-world object that is distinguishable from other objects
- Each entity has attributes (with domains)
- A particular entity will have a value for each of its attributes
- An entity type defines a set of entities that have the same attributes
- An **entity set** is the collection of all entities of a particular entity type (at a particular point in time)

3

Entities and attributes

• Entity types are drawn as rectangles, e.g.

Employees

 Attributes are drawn as ovals, and attached to the entity sets with lines, e.g.



4

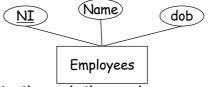
Key attributes

- A key attribute of an entity type is an attribute whose values are distinct for each entity
- Sometimes several attributes (a composite attribute) together form a key
 - NB: Such a composite should be **minimal**

• We <u>underline</u> key attributes Name dob

Entity types to relations

 A (strong) entity type maps to a relation schema in the obvious way, e.g.



is mapped to the relation schema

Employees($\overline{\text{NI:}}\tau_1$, Name: τ_2 , dob: τ_3)

6

Relationships

- A relationship type among two or more entity types defines a set of associations between entities from those types
 - Mathematically, relationship type R

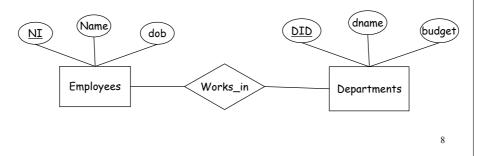
$$R \subseteq E_1 \times ... \times E_n$$
.

 The set of instances of the relationship type is called the relationship set

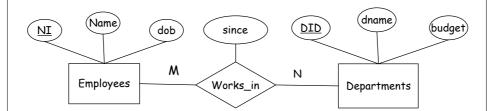
7

Relationships in E/R

- Relationship types are represented by diamonds
- They connect the participating entity types with straight lines, e.g.





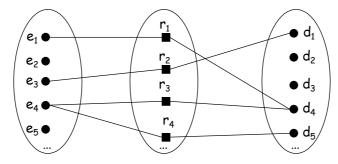


is mapped to the relation schema: Works_in($\overline{\text{NI:}}\tau_1$, $\overline{\text{DID:}}\tau_2$, $\text{since:}\tau_3$)

9

Relationship set diagrams

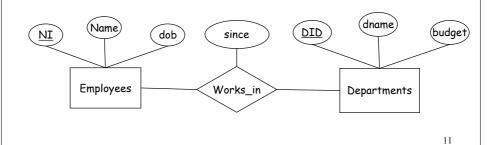
Sometimes its useful to represent the relationship set diagrammatically



10

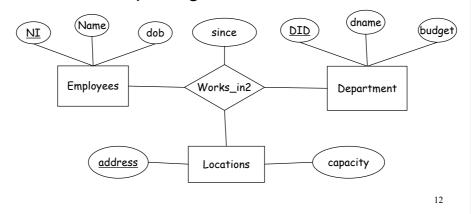
Relationship attributes

- Relationships can also have attributes
 - NB: A relationship must be uniquely determined by the entities, without reference to the relationship attributes



N-ary relationships

• Although relatively rare, we can have n-ary relationships, e.g.



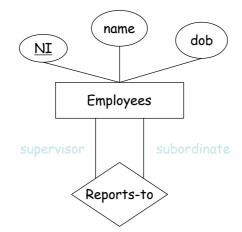
Recursive relationships

- Each entity type in a relationship plays a particular role, which is associated with a role name (this is usually suppressed)
- An recursive relationship is when an entity type plays more than one role in the relationship type
- In this case the role name is required

13

Recursive relationships in E/R

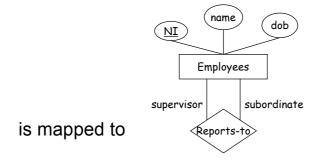
e.g.



14

Recursive relationship sets

· Just pick appropriate field names! E.g.



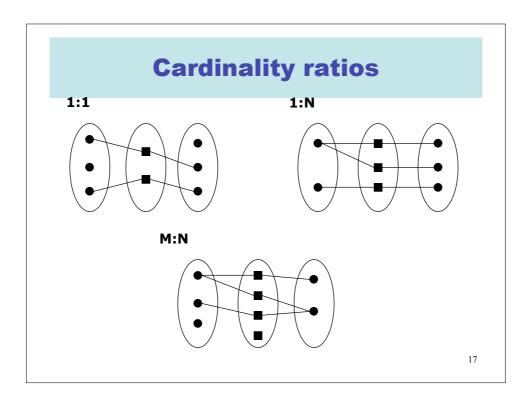
Reports_to(sup_NI: τ_1 , sub_NI: τ_1)

15

Constraints on relationship types

- For example:
 - An employee can work in many departments;
 a department can have many employees
 - In contrast, each department has at most one manager
- Thus we need to be able to specify the number of relationship instances that an entity can participate in.
- For binary relationships the possible ratios are: 1:1, 1:N, N:1, M:N

16



Cardinality ratios in E/R

$$M:N \qquad \qquad M \qquad N$$

$$N:1 \qquad \qquad N \qquad 1$$

$$1:1 \qquad \qquad 1 \qquad \qquad 1$$

Note: Sometimes this is written using different arrowheads

18

Participation constraints

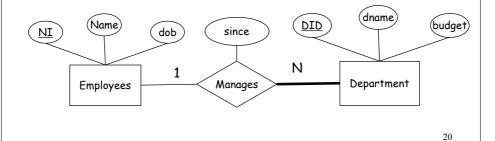
Every department must have a manager

- This is an example of a participation constraint
- The participation of an entity set, E, in a relationship set R is said to be **total** if every entity in E participates in at least one relationship in R. (If not its participation is said to be **partial**)

19

Participation in E/R diagrams

- Total participation is displayed as a **bold** line between the entity type and the relationship
 - NB. Sometimes this is written as a double line



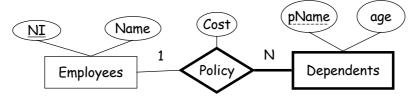
Weak entity types

- An entity type may not have sufficient attributes to form a primary key
- Such an entity type is called a weak entity type
- A weak entity can only be identified uniquely by considering the primary key of another (owner) entity

21

Weak entity types cont.

- Thus the owner and weak entity types must participate in a 1:N relationship
- Weak entity set must have total participation in this identifying relationship set.

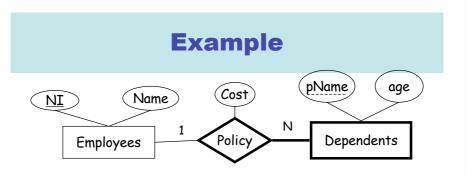


22

Implementng Weak entity types

- Given a weak entity type, W, we generate a relation schema with fields consisting of the attributes of W, and the primary key attributes of the owner entity type
- For any relationship in which W appears we generate a relation schema which must take as the key for W all of its key attributes, including those from its owner set

23



is mapped to the following schema:

Dependents($\overline{pName}:\tau_1, \overline{NI}:\tau_2, age:\tau_3$)

Policy(pName: τ_1 , NI: τ_2 , Cost: τ_4)

Alternatively:

Policy(pName : τ_1 , NI : τ_2 , age : τ_3 , Cost : τ_4)

24

Extended E/R modelling

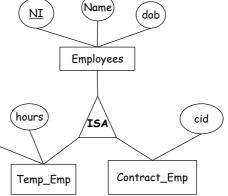
- What we've seen so far is "classic" E/R
- Over the years a number of features have been added to the model and the modelling process
- These features include:
 - Sub- and superclasses
 - Specialisation
 - Generalisation
 - Categories
- Higher/Lower-level entity sets
- Attribute inheritance
- Aggregation

25

ISA hierarchies

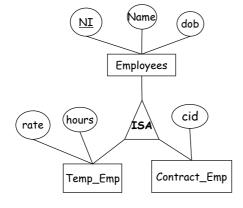
 We can devise hierarchies for our entity types

If we declare
 A ISA B, every
 A entity is considered to be a B entity



26

ISA Hierarchies



Two choices:

- 3 relations
 (Employees, Temp_Emp and Contract_Emp)
- 2. 2 relations
 (Temp_Emp and
 Contract_Emp)

27

Databases Lecture 12: Database Systems

Timothy G. Griffin Lent Term 2010



OH, DEAR - DID HE BREAK SOMETHING? IN A WAY-



WELL, WE'VE LOST THIS
YE'AR'S STUDENT RECORDS.
I HOPE YOU'RE HAPPY.

AND I HOPE
YOU'VE LEARNED
TO SAWITIZE YOUR
DATABASE INPUTS.

28

What is a database system?

- A database is a large, integrated collection of data
- A database contains a <u>model</u> of something!
- A database management system
 (DBMS) is a software system designed to store, manage and facilitate access to the database

29

What does a database system do?

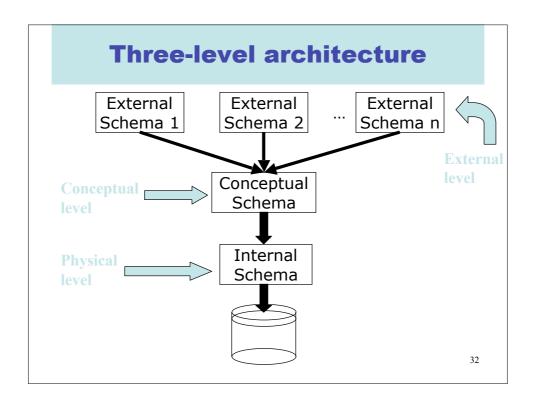
- Manages Very Large Amounts of Data
- Supports efficient access to Very Large Amounts of Data
- Supports concurrent access to Very Large Amounts of Data
- Supports secure, atomic access to Very Large Amounts of Data

30

Database system architecture

- It is common to describe databases in two ways
 - The logical level:
 - What users see, the program or query language interface, ...
 - The physical level:
 - How files are organised, what indexing mechanisms are used. ...
- It is traditional to split the logical level into two: overall database design (conceptual) and the views that various users get to see
- A schema is a description of a database

31



Logical and physical data independence

- Data independence is the ability to change the schema at one level of the database system without changing the schema at the next higher level
- Logical data independence is the capacity to change the conceptual schema without changing the user views
- Physical data independence is the capacity to change the internal schema without having to change the conceptual schema or user views

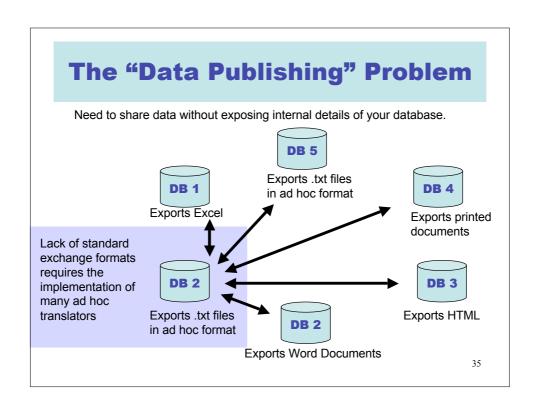
33

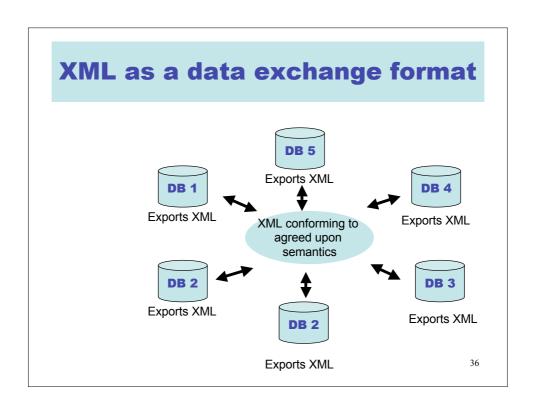
Database Context

Database systems are more and more likely to support features that "unlock" databases and allow them to aasily interact in a larger context

- Data-warehousing features
 - Data cube
- Inter-database exchange features
 - XML

34





XML and Databases

XML-enabled databases:

- Data stored in structured (usually relational) format.
- XML primarily used as a data exchange format
- Interfaces and SQL extensions provided to facilitate generation of XML and parsing of XML.
- "Data-centric"

Native XML database:

- Allows direct storage and manipulation of XML data.
- "Document-centric"

37

What is XML?

- Extensible Markup Language
- W3C proposal, Current version 1.0 (3rd ed.) February 2004
- Authors:
 - Tim Bray (Netscape)
 - Jean Paoli (Microsoft)
 - C.M. Sperberg-McQueen (W3C)
 - Eve Maler (Sun)
 - François Yergeau

http://www.w3.org/TR/REC-xml

XML has roots in HTML

38

HTML

- Lingua-franca for publishing hypertext on the web
- Designed to inform a web-browser both what information to render, and how it should be rendered
 - (Actually these shouldn't be mixed up)
- Easy to learn (Big win)
- Fixed tag set, rather odd syntax

39

HTML: An example Opening tag -----<HEAD> <TITLE> **Text** →Welcome to gmb's homepage (PCDATA) </TITLE> Closing tag -</HEAD> <BODY> <H1>Background info</H1> Attribute I have a lot of great friends (name and value) </BODY> </HTML>

XML structure

- The fundamental construct is the **element**, which is essentially a pair of matching tags and the text between them, e.g.
 - <name>Britney</name> is an element
 - <name>Victoria</nom> is not an element
- XML documents must have single root element
- · No fixed set of tags
- · Elements can be properly nested, thus

```
- <name> ... <address> ... </address> ... </name> @
- <name> ... <address> ... </name> ... </address> @
```

41

XML structure cont.

- We can represent various structures using nesting and repetition
- Tuple (Record):

</addresses>

42

XML structure cont.

· Nesting can be used to avoid joins, e.g.

43

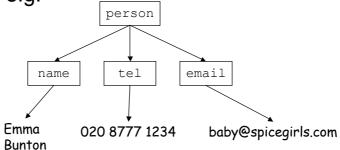
XML structure cont.

· Join avoiding:

44

XML and trees

 One can visualise XML documents as trees, e.g.



45

Attributes

- In addition to elements we have attributes
- Attributes appear as name=value pairs in opening tags, e.g.
 - <acc type="deposit"> ... </acc>
 - <acc type="saving" status="closed"> ...
 </acc>
- (Aside: An element with no body can be abbreviated from <foo></foo> to <foo/>)

46

DTDs

- XML documents can be created without any schema
- XML documents can contain a document type definition (DTD), which is similar to a schema

47

Example DTD

```
<!DOCTYPE bank [
    <!ELEMENT bank ((acc|cust|saver)+)>
    <!ELEMENT acc (accno branch balance)>
    <!ELEMENT cust (name address)>
    <!ELEMENT saver (sname saccno)>
    <!ELEMENT accno (#PCDATA)>
    <!ELEMENT branch (#PCDATA)>
    <!ELEMENT balance(#PCDATA)>
    <!ELEMENT name (#PCDATA)>
    <!ELEMENT saccno (#PCDATA)>
    <!ELEMENT saccno (#PCDATA)>
    <!ELEMENT sname (#PCDATA)>
    <!ELEMENT sname (#PCDATA)>
    <!ELEMENT saccno (#PCDATA)>
]>
```

48

DTD details

- '|' denotes alternative, '+' denotes one or more, and '*' denotes zero or more
- '#PCDATA' (Parsed Character Data) means any text!
- We can also specify attributes, e.g.
- <!ATTLIST acc acctype CDATA "deposit">

Element

Attribute name

Attribute
Type
(String of

characters)

Default value

49

Attributes

- An attribute of type ID provides a unique identifier for the element
- An attribute of type **IDREF** is a reference to an element
- Example:

50

Using DTDs

- DTDs are placed at the start of an XML document
- A document that conforms to its DTD is said to be valid
- Alternatively you can give a URL for a DTD, e.g.

51

Aside on DTDs

• Wouldn't it be better in ML?

52

Schema

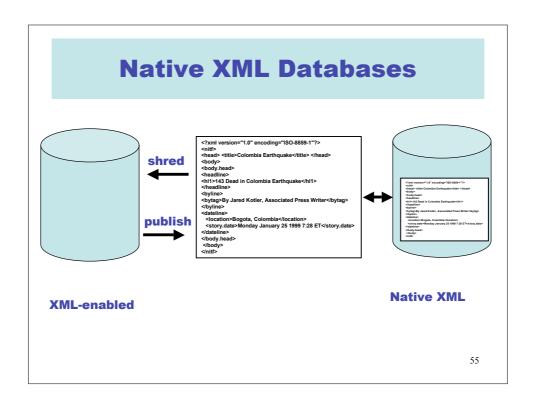
- You'll have noticed weaknesses with DTDs from a database schema point of view
 - Individual text elements and attributes can't be typed further
 - We don't need ordered sub-elements in database world
 - There is a lack of typing in IDs and IDREFs
- An effort to address these problems has led to a better schema language: XML schema

53

Domain specific DTDs

- There are now lots of DTDs that have been agreed by groups, including
 - WML: Wireless markup language (WAP)
 - OFX: Open financial exchange
 - CML: Chemical markup language
 - AML: Astronomical markup language
 - MathML: Mathematics markup language
 - SMIL: Synchronised Multimedia Integration Language
 - ThML: Theological markup language ©

54



Documents vs databases

• But this is a document, which is quite different from our world of databases

Document world	Database world
Lots of small documents	A few large databases
Static (normally)	Dynamic
Implicit structure	Explicit structure (schema)
Tagging	Records
Human friendly ☺	Machine friendly
Meta data: Author, title, date	Meta data: schema
Editing	Updating
Retrieval (IR)	Querying
	36