Flow Control

An Engineering Approach to Computer Networking

Other considerations

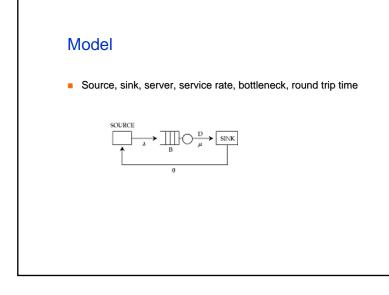
- Simplicity
- Overhead
- Scaling
- Fairness
- Stability
- Many interesting tradeoffs
 - overhead for stability
 - simplicity for unfairness

Flow control problem

- Consider file transfer
- Sender sends a stream of packets representing fragments of a file
- Sender should try to match rate at which receiver and network can process data
- Can't send too slow or too fast
- Too slow
 - wastes time
- Too fast
 - can lead to buffer overflow
- How to find the correct rate?

Where?

- Usually at transport layer
- Also, in some cases, in datalink layer



Classification

Open loop

- Source describes its desired flow rate
- Network admits call
- Source sends at this rate
- Closed loop
 - Source monitors available service rate
 Explicit or implicit
 - Sends at this rate
 - Due to speed of light delay, errors are bound to occur
- Hybrid
 - Source asks for some minimum rate
 - But can send more, if available

Open loop flow control

- Two phases to flow
 - Call setup
 - Data transmission
- Call setup
 - Network prescribes parameters
 - User chooses parameter values
 - Network admits or denies call
- Data transmission
 - User sends within parameter range
 - Network polices users
 - Scheduling policies give user QoS

Hard problems

- Choosing a descriptor at a source
- Choosing a scheduling discipline at intermediate network elements
- Admitting calls so that their performance objectives are met (*call admission control*).

Traffic descriptors

Usually an envelope

- Constrains worst case behavior
- Three uses
 - Basis for traffic contract
 - Input to regulator
 - Input to policer

Descriptor requirements

- Representativity
 - adequately describes flow, so that network does not reserve too little or too much resource
- Verifiability
 - verify that descriptor holds
- Preservability
 - Doesn't change inside the network
- Usability
 - Easy to describe and use for admission control

Examples

- Representative, verifiable, but not useble
 - Time series of interarrival times
- Verifiable, preservable, and useable, but not representative
 peak rate

Some common descriptors

- Peak rate
- Average rate
- Linear bounded arrival process

Peak rate

- Highest 'rate' at which a source can send data
- Two ways to compute it
- For networks with fixed-size packets
 - min inter-packet spacing
- For networks with variable-size packets
 - highest rate over *all* intervals of a particular duration
- Regulator for fixed-size packets
 - timer set on packet transmission
 - if timer expires, send packet, if any
- Problem
 - sensitive to extremes

Average rate

- Rate over some time period (window)
- Less susceptible to outliers
- Parameters: t and a
- Two types: jumping window and moving window
- Jumping window
 - over consecutive intervals of length *t*, only *a* bits sent
 - regulator reinitializes every interval
- Moving window
 - over all intervals of length t, only a bits sent
 - regulator forgets packet sent more than t seconds ago

Linear Bounded Arrival Process

- Source bounds # bits sent in any time interval by a linear function of time
- the number of bits transmitted in any active interval of length t is less than rt + s
- r is the long term rate
- s is the burst limit
- insensitive to outliers

Leaky bucket A regulator for an LBAP Token bucket fills up at rater Largest # tokens < s

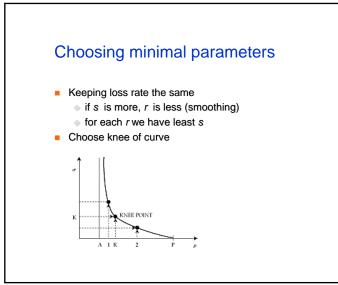
Variants

Token and data buckets Sum is what matters

Peak rate regulator

Choosing LBAP parameters

- Tradeoff between r and s
- Minimal descriptor
 - doesn't simultaneously have smaller r and s
- presumably costs less
- How to choose minimal descriptor?
- Three way tradeoff
 - choice of s (data bucket size)
 - loss rate
 - choice of r



LBAP

- Popular in practice and in academia
 - sort of representative
 - verifiable
 - sort of preservable
 - sort of usable
- Problems with multiple time scale traffic
 - large burst messes up things



Open loop

- describe traffic
- network admits/reserves resources
- regulation/policing
- Closed loop
 - can't describe traffic or network doesn't support reservation
 - monitor available bandwidth
 - perhaps allocated using GPS-emulation
 - adapt to it
 - if not done properly either

Taxonomy

First generation

- ignores network state
- only match receiver
- Second generation
 - responsive to state
 - three choices
 - State measurement
 - explicit or implicit
 - Control
 - flow control window size or rate
 - Point of control
 - · endpoint or within network

Explicit vs. Implicit

- Explicit
 - Network tells source its current rate
 - Better control
 - More overhead
- Implicit
 - Endpoint figures out rate by looking at network
 - Less overhead
- Ideally, want overhead of implicit with effectiveness of explicit

Flow control window

- Recall error control window
- Largest number of packet outstanding (sent but not acked)
- If endpoint has sent all packets in window, it must wait => slows down its rate
- Thus, window provides both error control and flow control
- This is called transmission window
- Coupling can be a problem
 - Few buffers are receiver => slow rate!

Window vs. rate

- In adaptive rate, we directly control rate
- Needs a timer per connection
- Plusses for window
 - no need for fine-grained timer
 - self-limiting
- Plusses for rate
 - better control (finer grain)
 - no coupling of flow control and error control
- Rate control must be careful to avoid overhead and sending too much

Hop-by-hop vs. end-to-end

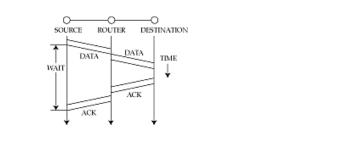
- Hop-by-hop
 - first generation flow control at each link
 - next server = sink
 - easy to implement
- End-to-end
 - sender matches all the servers on its path
- Plusses for hop-by-hop
 - simpler
 - distributes overflow
 - better control
- Plusses for end-to-end
 - cheaper

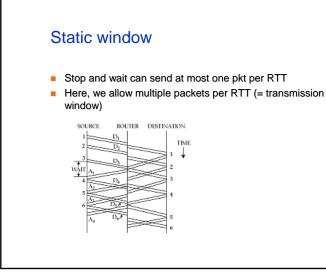
On-off

- Receiver gives ON and OFF signals
- If ON, send at full speed
- If OFF, stop
- OK when RTT is small
- What if OFF is lost?
- Bursty
- Used in serial lines or LANs

Stop and Wait

- Send a packet
- Wait for ack before sending next packet





What should window size be?

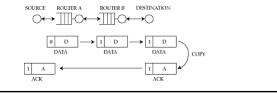
- Let bottleneck service rate along path = b pkts/sec
- Let round trip time = R sec
- Let flow control window = w packet
- Sending rate is w packets in R seconds = w/R
- To use bottleneck w/R > b => w > bR
- This is the bandwidth delay product or optimal window size


Static window

- Works well if b and R are fixed
- But, bottleneck rate changes with time!
- Static choice of w can lead to problems
 - too small
 - too large
- So, need to adapt window
- Always try to get to the *current* optimal value

DECbit flow control

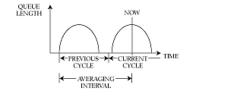
- Intuition
 - every packet has a bit in header
 - intermediate routers set bit if queue has built up => source window is too large
 - sink copies bit to ack
 - if bits set, source reduces window size
 - in steady state, oscillate around optimal size





DECbit details: router actions

- Measure demand and mean queue length of each source
- Computed over queue regeneration cycles
- Balance between sensitivity and stability




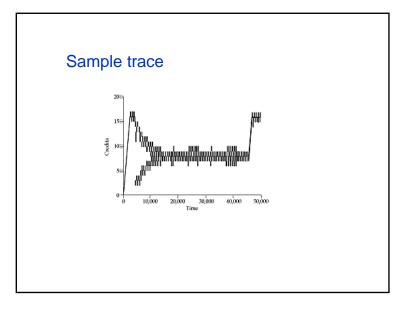
Router actions

- If mean queue length > 1.0
 - set bits on sources whose demand exceeds fair share
- If it exceeds 2.0
 - set bits on everyone
 - panic!

Source actions

- Keep track of bits
- Can't take control actions too fast!
- Wait for past change to take effect
- Measure bits over past + present window size
- If more than 50% set, then decrease window, else increase
- Additive increase, multiplicative decrease





TCP Flow Control

- Implicit
- Dynamic window
- End-to-end
- Very similar to DECbit, but
 - no support from routers
 - increase if no loss (usually detected using timeout)
 - window decrease on a timeout
 - additive increase multiplicative decrease

TCP details

- Window starts at 1
- Increases exponentially for a while, then linearly
- Exponentially => doubles every RTT
- Linearly => increases by 1 every RTT
- During exponential phase, every ack results in window increase by 1
- During linear phase, window increases by 1 when # acks = window size
- Exponential phase is called slow start
- Linear phase is called congestion avoidance

More TCP details

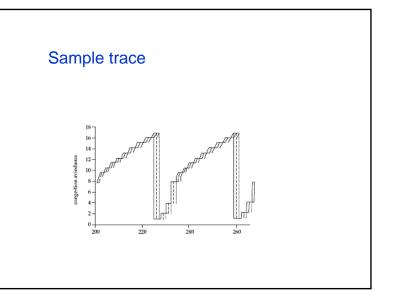
- On a loss, current window size is stored in a variable called slow start threshold or ssthresh
- Switch from exponential to linear (slow start to congestion avoidance) when window size reaches threshold
- Loss detected either with timeout or *fast retransmit* (duplicate cumulative acks)
- Two versions of TCP
 - Tahoe: in both cases, drop window to 1
 - Reno: on timeout, drop window to 1, and on fast retransmit drop window to half previous size (also, increase window on subsequent acks)

TCP vs. DECbit

- Both use dynamic window flow control and additive-increase multiplicative decrease
- TCP uses implicit measurement of congestion
 probe a black box
- Operates at the *cliff*
- Source does not filter information

Evaluation

- Effective over a wide range of bandwidths
- A lot of operational experience
- Weaknesses
 - loss => overload? (wireless)
 - overload => self-blame, problem with FCFS
 - ovelroad detected only on a loss
 - ☞ in steady state, source induces loss
 - needs at least bR/3 buffers per connection

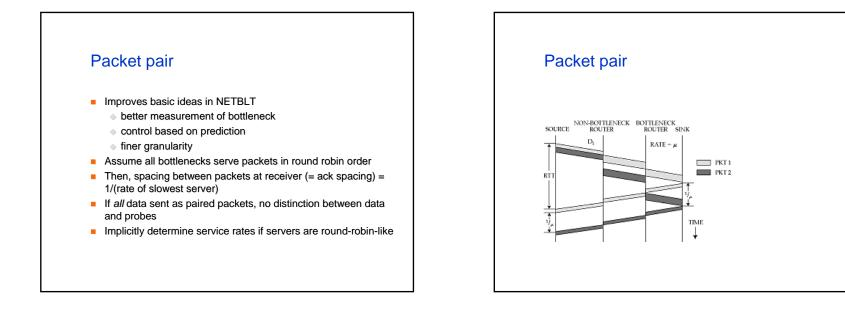


TCP Vegas

- Expected throughput = transmission_window_size/propagation_delay
- Numerator: known
- Denominator: measure *smallest* RTT
- Also know *actual* throughput
- Difference = how much to reduce/increase rate
- Algorithm
 - send a special packet
 - on ack, compute expected and actual throughput
 - (expected actual)* RTT packets in bottleneck buffer
 - adjust sending rate if this is too large
- Works better than TCP Reno

NETBLT

- First rate-based flow control scheme
- Separates error control (window) and flow control (no coupling)
- So, losses and retransmissions do not affect the flow rate
- Application data sent as a series of buffers, each at a particular rate
- Rate = (burst size + burst rate) so granularity of control = burst
- Initially, no adjustment of rates
- Later, if received rate < sending rate, multiplicatively decrease rate
- Change rate only once per buffer => slow

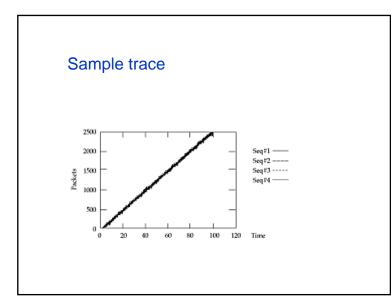


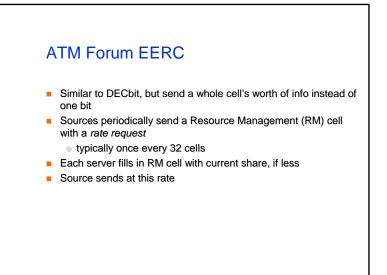
Packet-pair details

- Acks give time series of service rates in the past
- We can use this to predict the next rate
- Exponential averager, with fuzzy rules to change the averaging factor
- Predicted rate feeds into flow control equation

Packet-pair flow control

- Let X = # packets in bottleneck buffer
- S = # outstanding packets
- R = RTT
- b = bottleneck rate
- Then, X = S Rb (assuming no losses)
- Let I = source rate
- I(k+1) = b(k+1) + (setpoint -X)/R





ATM Forum EERC details

- Source sends Explicit Rate (ER) in RM cell
- Switches compute source share in an unspecified manner (allows competition)
- Current rate = allowed cell rate = ACR
- If ER > ACR then ACR = ACR + RIF * PCR else ACR = ER
- If switch does not change ER, then use DECbit idea
 If CI bit set, ACR = ACR (1 RDF)
- If ER < AR, AR = ER
- Allows interoperability of a sort
- If idle 500 ms, reset rate to Initial cell rate
- If no RM cells return for a while, ACR *= (1-RDF)

Comparison with DECbit

- Sources know exact rate
- Non-zero Initial cell-rate => conservative increase can be avoided
- Interoperation between ER/CI switches

Problems

- RM cells in data path a mess
- Updating sending rate based on RM cell can be hard
- Interoperability comes at the cost of reduced efficiency (as bad as DECbit)
- Computing ER is hard

Comparison among closed-loop schemes

- On-off, stop-and-wait, static window, DECbit, TCP, NETBLT, Packet-pair, ATM Forum EERC
- Which is best? No simple answer
- Some rules of thumb
 - flow control easier with RR scheduling
 otherwise, assume cooperation, or police rates
 - explicit schemes are more robust
 - hop-by-hop schemes are more resposive, but more comples
 - try to separate error control and flow control
 - rate based schemes are inherently unstable unless wellengineered

Hybrid flow control

- Source gets a minimum rate, but can use more
- All problems of both open loop and closed loop flow control
- Resource partitioning problem
 - what fraction can be reserved?

how?