Privacy-Preserving Analytics in and out of the Clouds

Jon Crowcroft, http://www.cl.cam.ac.uk/~jac22

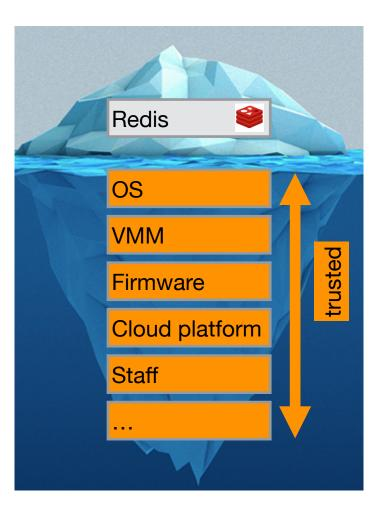
This work is funded in part by the EPSRC Databox (EP/N028260/1), NaaS (EP/K031724/2) and Contrive (EP/N028422/1) and Turing/Maru (EP/N510129/1) projects.

1. Trust Issues: Provider Perspective

Cloud provider does not trust users

Use virtual machines to isolate users from each other and the host

VMs only provide one way protection

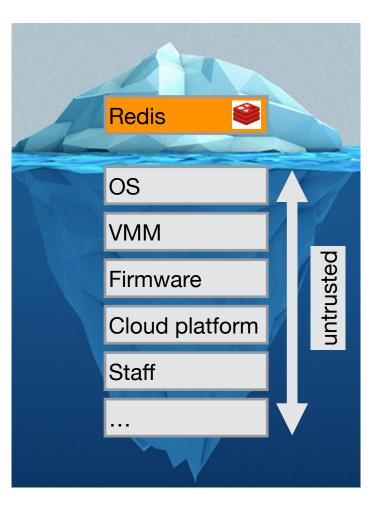


Trust Issues: User Perspective

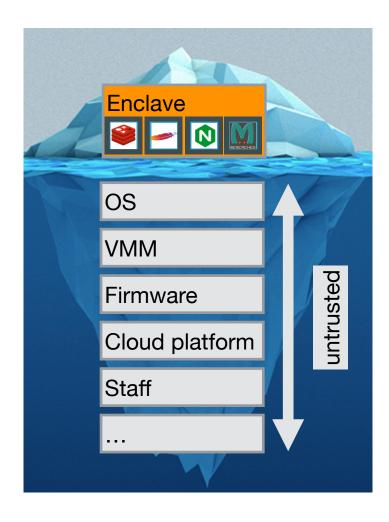
Users trust their applications

Users must implicitly trust cloud provider

Existing applications implicitly assume trusted operating system



Trusted Execution Support with Intel SGX



Users create HW-enforced trusted environment (enclave) Supports unprivileged user code

Protects against strong attacker model

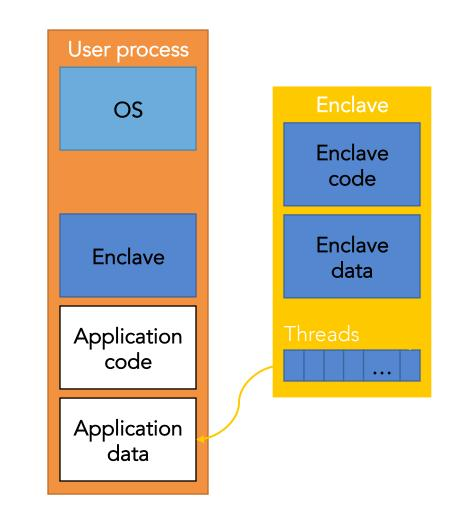
Remote attestation

Available on commodity CPUs



Trusted Execution Environments

- Trusted execution environment (TEE) in process
 - Own code & data
 - Controlled entry points
 - Provides confidentiality & integrity
 - Supports multiple threads
 - Full access to application memory



Intel Software Guard Extensions (SGX)

Extension of Instruction Set Architecture (ISA) in recent Intel CPUs – Skylake (2015), Kaby lake (2016)

Protects confidentiality and integrity of code & data in untrusted environments

- Platform owner considered malicious
- Only CPU chip and isolated region trusted

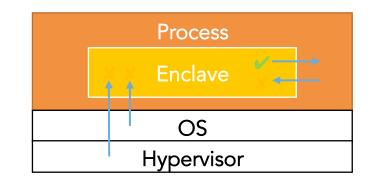
SGX Enclaves

SGX introduces notion of **enclave**

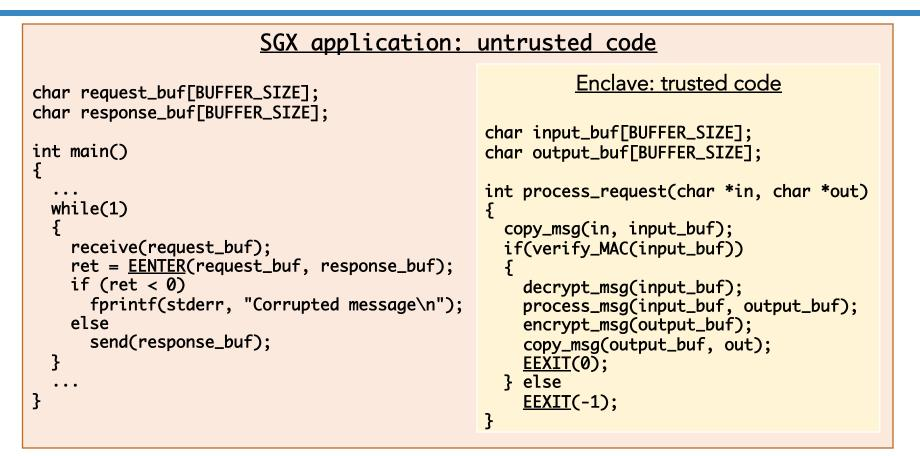
- Isolated memory region for code & data
- New CPU instructions to manipulate enclaves and new enclave execution mode

Enclave memory **encrypted** and **integrityprotected** by hardware

- Memory encryption engine (MEE)
- No plaintext secrets in main memory
- Enclave memory can be accessed only by enclave code
 - Protection from privileged code (OS, hypervisor)
- Application has ability to defend secrets
 - Attack surface reduced to just enclaves and CPU
 - Compromised software cannot steal application secrets



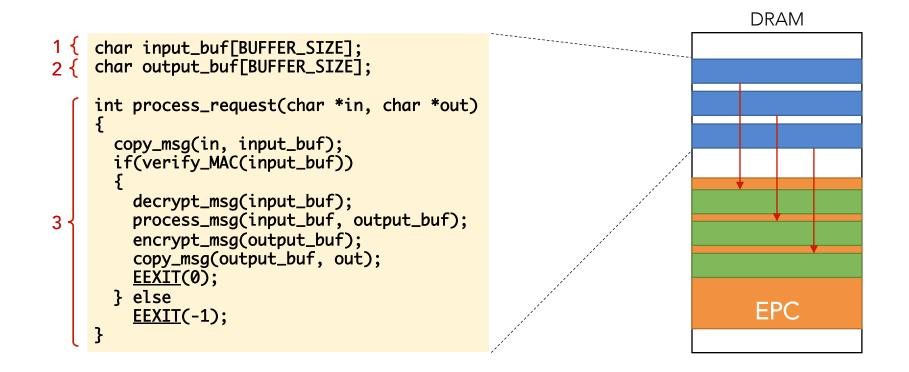
SGX SDK Code Sample



Server:

- Receives encrypted requests
- Processes them in enclave
- Sends encrypted responses

SGX Enclave Construction



Enclave populated using special instruction (EADD)

- Contents initially in untrusted memory
- Copied into EPC in 4KB pages

Both data & code copied before execution commences in enclave

Peter Pietzuch - Imperial College London

SGX Support for Spark

SGX-Spark

- Protect data processing from infrastructure provider
- Protect confidentiality & integrity of existing jobs
- No modifications for end users
- Acceptable performance overhead

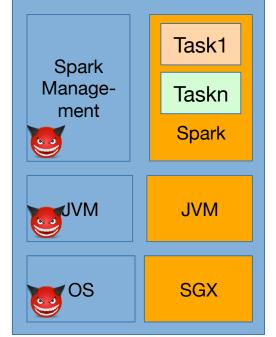
Idea:

Execute only sensitive parts of Spark inside enclave

- Code that accesses/processes sensitive data

Code outside of enclave only accesses encrypted data

- Partition Spark
- Run two collaborating JVMs, inside enclave and outside of enclave

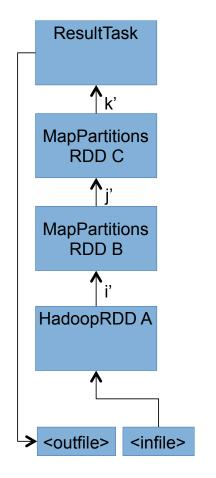


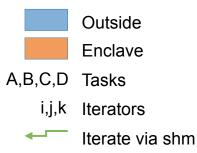
Partitioning Spark

Goal: Move minimal amount of Spark code to enclave

Outside		Enclave
HadoopRDD Provide iterator over input data partition (encr	ypted)	
<pre>MapPartitionsRDD Execute user-provided function (f) (eg flatMap(line => {line.split(" ")}) (i) Serialise user-provided function f (ii) Send f and it to enclave JVM (iv) Receive result iterator it_result it2 =</pre>	it f,it it_result	(iii) Decrypt input data (iv) Compute f(it) = it_result (v) Encrypt result
ExternalSorter Execute user-provided reduce function g (eg reduceByKey{case (x, y) => x + y})	g,it2 it2 result	(iii) Decrypt input data (iv) Compute g(it2) = it2_result (v) Encrypt result
ResultTask Output results		

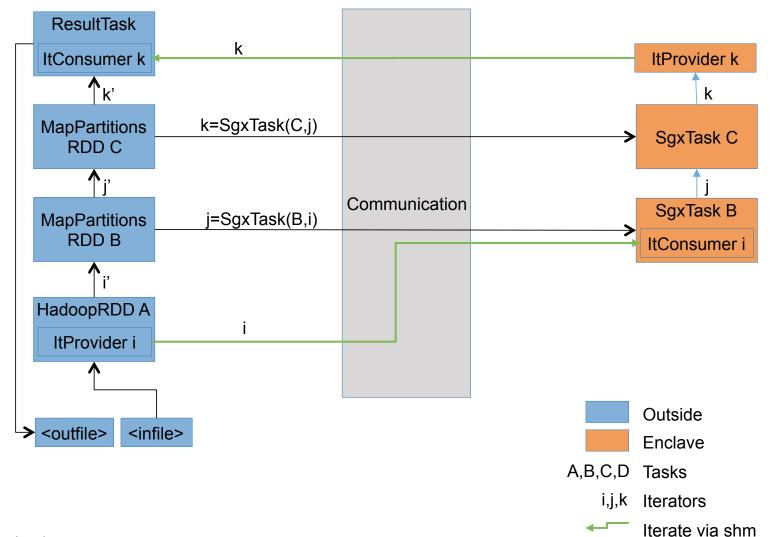
Partitioning Spark





Peter Pietzuch - Imperial College London

Partitioning Spark

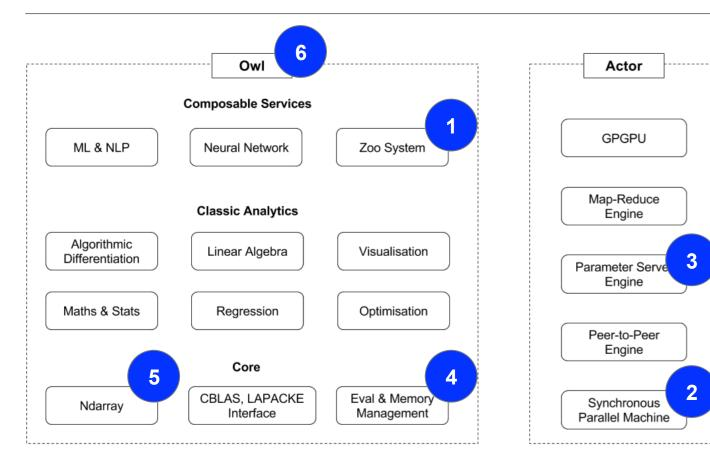


2. Owl Platform – distributed¶llel ML

- An experimental and above all scientific computing system.
- Designed in functional programming paradigm.
- Goal: as concise as Python yet as fast as C, and safe.
- A comprehensive set of classic numerical functions.
- A fundamental tooling for modern data analytics (ML & DNN).
- Native support for algorithmic differentiation, distributed & parallel computing, and GPGPU computing.



Research & Owl Architecture



6. Liang Wang - *Owl: A General-Purpose Numerical Library in OCaml* Presented in ICFP'17 OCaml meeting, tutorial in CUFP'17.

1. Jiaxin Zhao - Composable Analytical Services using Session Types for Distributed Personal Data

2. Ben Catterall - *Probabilistic Synchronous Parallel - A New Barrier Control Method for Distributed Machine Learning*

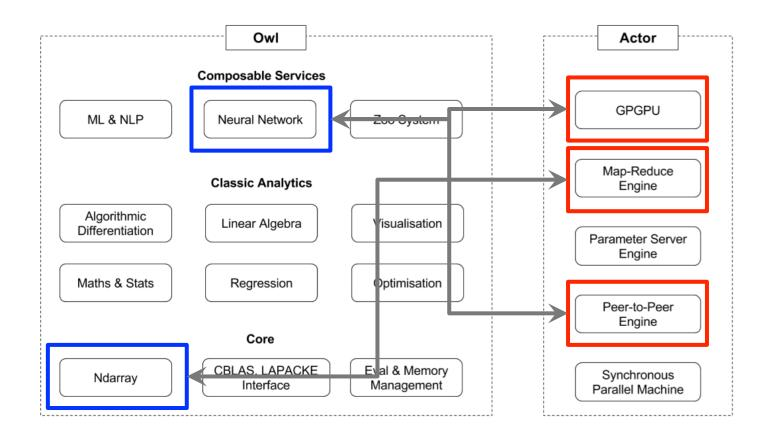
3. D.S.R Royson - *Optimising Adaptive Learning in Distributed Machine Learning*

4. Dhruv Makwana - *Memory Management using Linear Types for High-Performance GPGPU Numerical Computing*

5. Tudor Tiplea - *Deploying Browser-based Data Analytics at Network Edge*



Parallel and Distributed Computing



Parallel and distributed computing is achieved by composing the different data structures in Owl's core library with specific engines in Actor system.



Owl + Actor : Ndarray Example

A map function on local ndarray ${\rm x}$ in Owl looks like this

Dense.Ndarray.S.map sin x

How to implement a distributed map on distributed ndarray?

	Owl	Actor
	Composable Services	
ML & NLP	Neural Network Zoo System	GPGPU
	Classic Analytics	Map-Reduce Engine
Algorithmic Differentiation	Linear Algebra Visualisation	Parameter Server Engine
Maths & Stats	Regression Optimisation	
	Core	Peer-to-Peer Engine
Ndarray	CBLAS, LAPACKE Interface Eval & Memory Management	Synchronous Parallel Machine

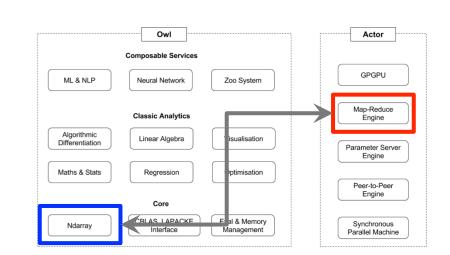


Owl + Actor : Ndarray Example

Like playing LEGO, we plug Ndarray into Distribution Engine to make a distributed Ndarray.

```
module M = Owl.Parallel.Make (Dense.Ndarray.S) (Actor.Mapre)
```

Composed by a functor in Owl_parallel module, which connects two systems and hides details.



UNIVERSITY OF CAMBRIDGE

M.map sin x

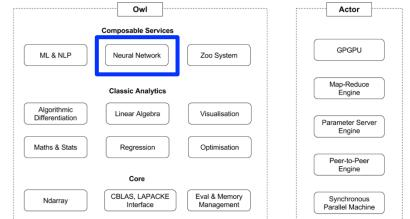
Owl + Actor : Neural Network Example

Similarly, this also applies to more advanced and complicated data structures such as neural network. This is how we define a NN in Owl:

```
let network =
input [|28;28;1|]
|> lambda (fun x -> Maths.(x / F 256.))
|> conv2d [|5;5;1;32|] [|1;1|] ~act_typ:Activation.Relu
|> max_pool2d [|2;2|] [|2;2|]
|> dropout 0.1
|> fully_connected 1024 ~act_typ:Activation.Relu
|> linear 10 ~act_typ:Activation.Softmax
|> get_network
```

Then we can perform training locally as below

Owl.Neural.S.Graph.train network





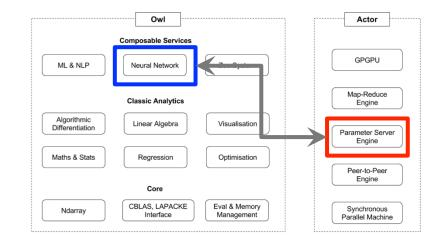
Owl + Actor : Neural Network Example

To enable the parallel training on a computer cluster, we can combine Graph with Param engine.

module M = Owl.Parallel.Make (Owl.Neural.S.Graph) (Actor.Param)

We only write code once, Owl's functor stack generates both sequential and parallel version for us!

M.train network

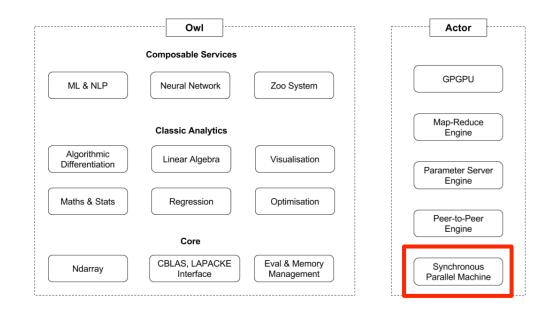




Key to Scalability

Actor implements three engines, maybe more in future.

All reply on a module called Synchronous Parallel which handles synchronisation.



Corner stone of large scale distributed learning :)



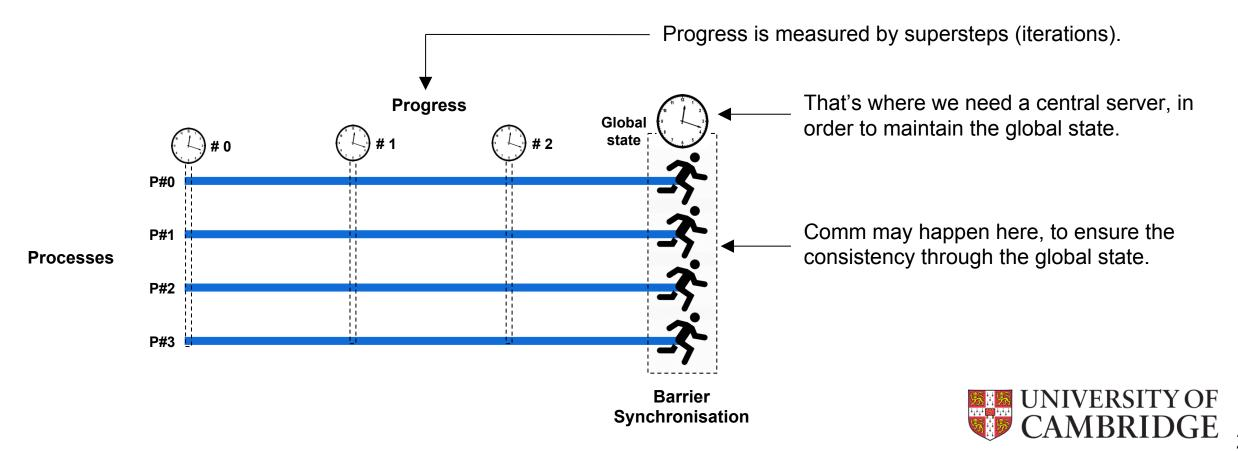
Synchronous Parallel Machine

- An abstract computer for designing parallel algorithms.
- Three components:
 - A local processor equipped with fast memory;
 - A network that routes messages between computers;
 - A (hw/sw) component to synchronise all computers;
- Powerful model for designing and programming parallel systems, building block of Apache Hadoop, Spark, Hama, etc.



Barrier Synchronisation

The third component barrier synchronisation, is the core of SPM. It's all about how to coordinate computation on different computers to achieve certain consistency.



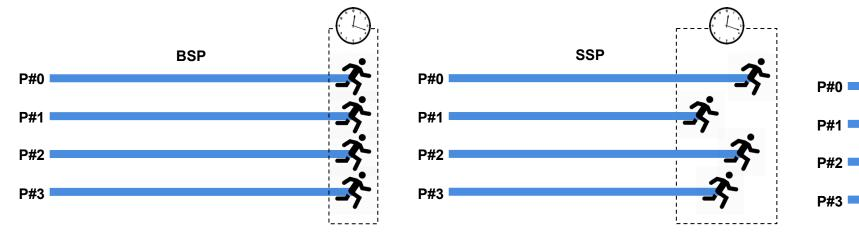
Consistency Is Not Free Lunch

- Real world iterative learning algorithm aims fast convergence.
- Convergence rate decreases if iteration rate is slow or updates are noisy.
- Synchronisation can reduce the noise in updates (improved consistency).
- Tight synchronisation is sensitive to stragglers and has poor scalability.
- Tight synchronisation renders high communication cost in large systems.



Existing Models in Use

- Bulk synchronous parallel (BSP)
- Stale Synchronous parallel (SSP)
- Asynchronous parallel (ASP)

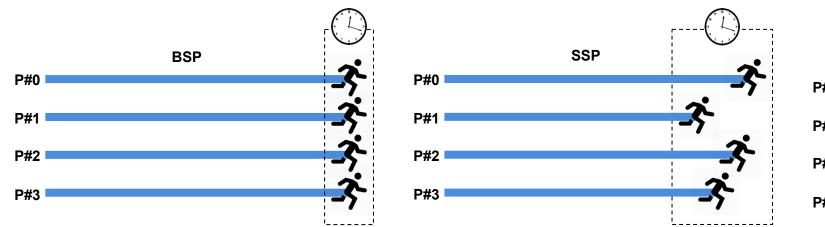


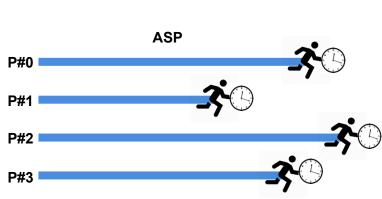
Hadoop, Spark, Parameter Server, Pregel, Owl+Actor ... Parameter Server, Hogwild!, Cyclic Delay, Yahoo! LDA, Owl+Actor ...

Parameter Server, Hogwild!, Yahoo! LDA, Owl+Actor ...



A 10,000 Foot View





Most strict lockstep synchronisation; all the nodes are coordinated by a central server.

BSP is sensitive to stragglers so is very slow. But it is simple due to its deterministic nature, easy to write application on top of it. SSP relaxes consistency by allowing difference in iteration rate. The difference is controlled by the bounded staleness.

SSP is supposed to mitigate the negative effects of stragglers. But the server still requires global state.

Least strict synchronisation, no communication among workers for barrier synchronisation all all.

Every computer can progress as fast as it can. It is fast and scalable, but often produces noisy updates. No theoretical guarantees on consistency and algorithm's convergence.



Consistency vs. Iteration Rate

Corregence of the second state of the second s

We must balance consistency vs. iteration rate , we can think in the following way to understand the trade-off:

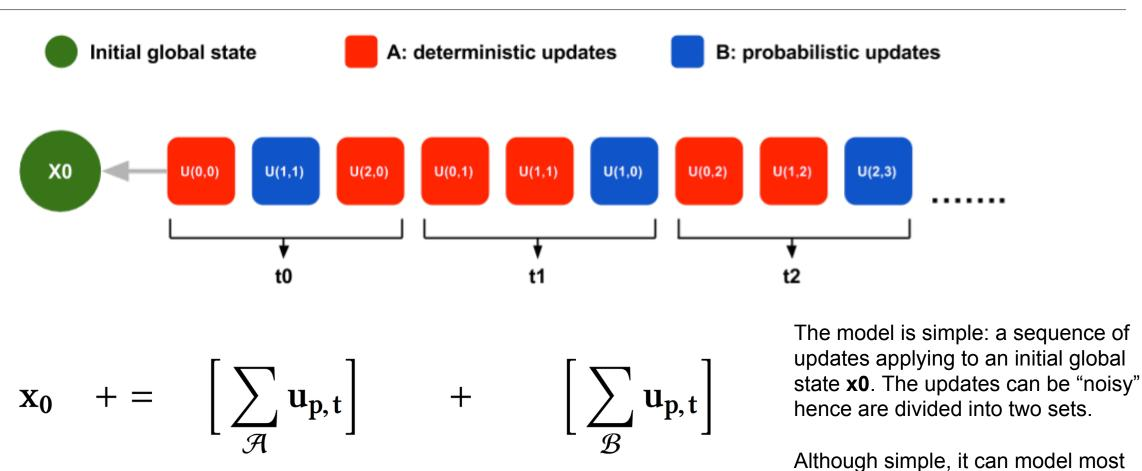
Convergence [∞] Consistency Degree x Iteration Rate

SSP aims to cover this spectrum between BSP and ASP by parameterising the staleness.

Question: Is SSP really a generalisation of of BSP and ASP? BSP and SSP are both centralised whereas ASP are fully distributed. It feels like SSP has missed something in this spectrum. What is it?



Analytical Model



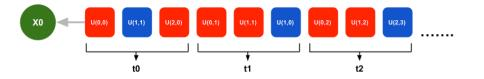
u(p,t) is update(node id, timestamp), sum over all the nodes and clock ticks ...

28

iterative learning algorithms.

UNIVERSITY OF

MBRIDGE

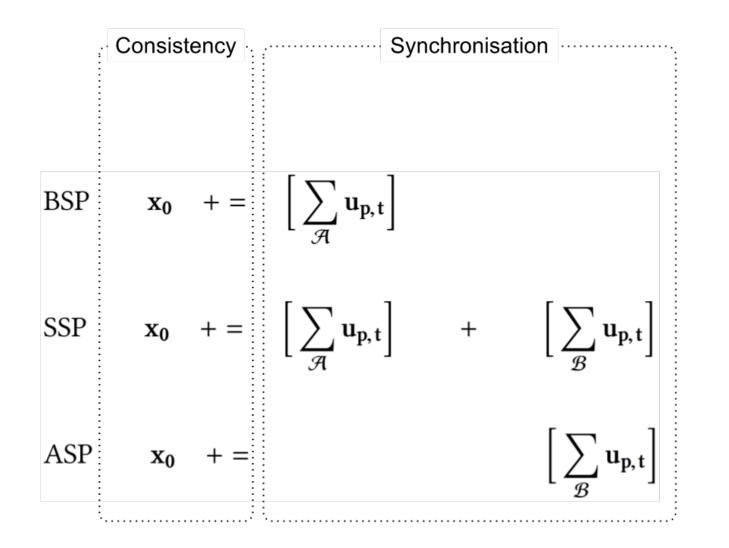


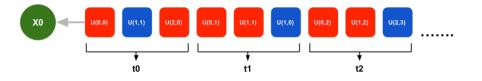
Then we use the analytical model to express each synchronous parallel machine on the left.

The formulation reveals some very interesting structures from a system design perspective.

Let's decompose these machines.



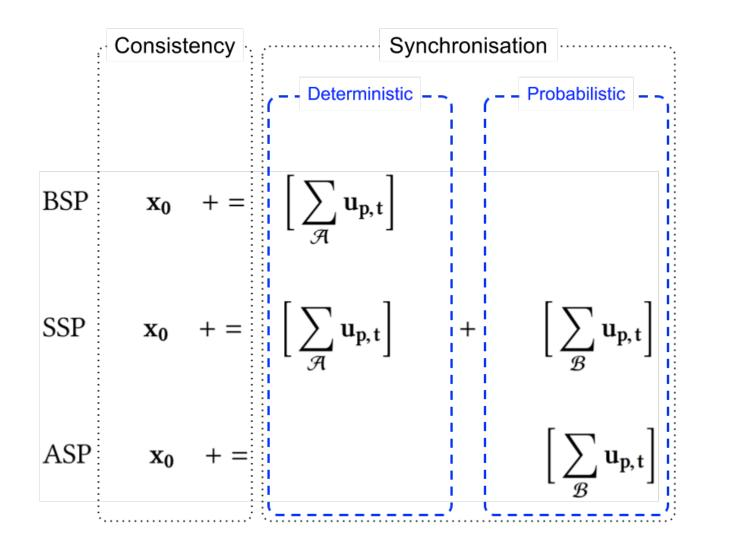




Left part deals with the Consistency. **+=** operator is the server logic about how to incorporate updates submitted to the central server into the global state.

Right part deals with synchronisation, computers either communicate to each other or contact the central server to coordinate their progress.





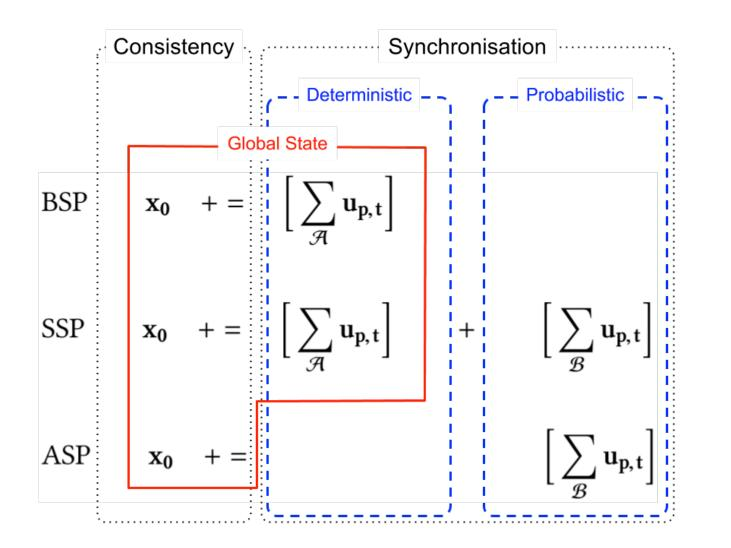


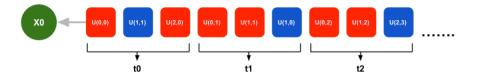
Inside the synchronisation part, the synchronous parallel machine processes two types of updates.

The deterministic one is those we always expect if everything goes well as in BSP.

The probabilistic one is those out of order updates due to packet loss, network delay, node failure, and etc.







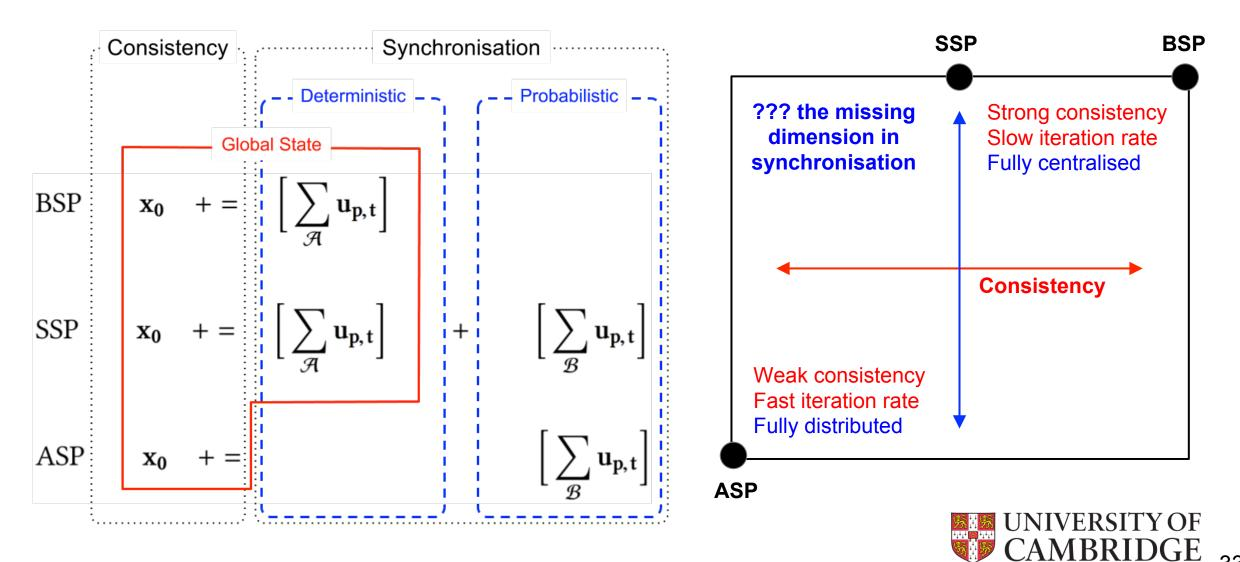
The global state is maintained by a logic central server. In a distributed system, this is often the bottleneck and single point of failure.

Moreover, note that the server couples the consistency with the synchronisation two parts, for BSP and SSP.

ASP avoids such coupling by giving up synchronisation, consistency completely.



Missing Dimension in Design Space



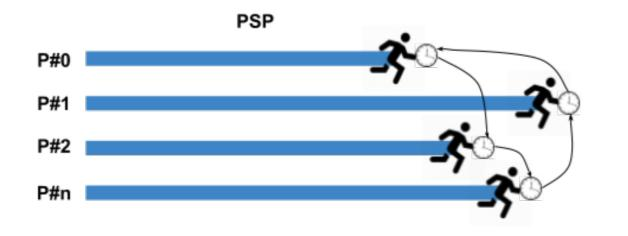
Key Insights from Decomposition

- Is it necessary to couple the consistency with synchronisation? No
- Is it necessary to give up synchronisation completely in order to decouple consistency and synchronisation? No
- Is it necessary to divide the updates into deterministic and probabilistic two parts? No
- Is SSP really a generalisation of BSP and ASP, then what is the missing dimension in the design space? Completeness



Probabilistic Synchronous Parallel

- Core idea: combine both deterministic and probabilistic components, replace it with a sample distribution.
- Each computer synchronises with a small group of others and the consistency is only enforced within the group.
- The server decides how to incorporate the submitted updates.

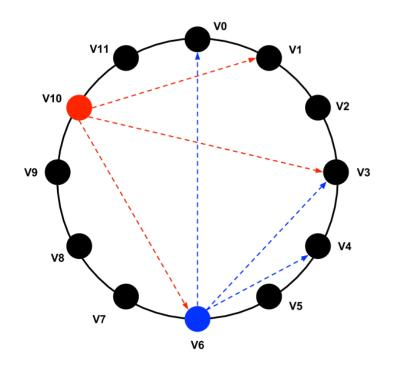


No central server to coordinate them, instead each node synchronises within their groups. The consistency "propagates" by the possible overlapping of different groups.



Sampling Primitive

- How to implement PSP atop of current data analytics frameworks?
 - Quite straightforward, add a new primitive sample
- How to guarantee the random sampling?
 - Organise the nodes into a structural overlay, e.g. DHT

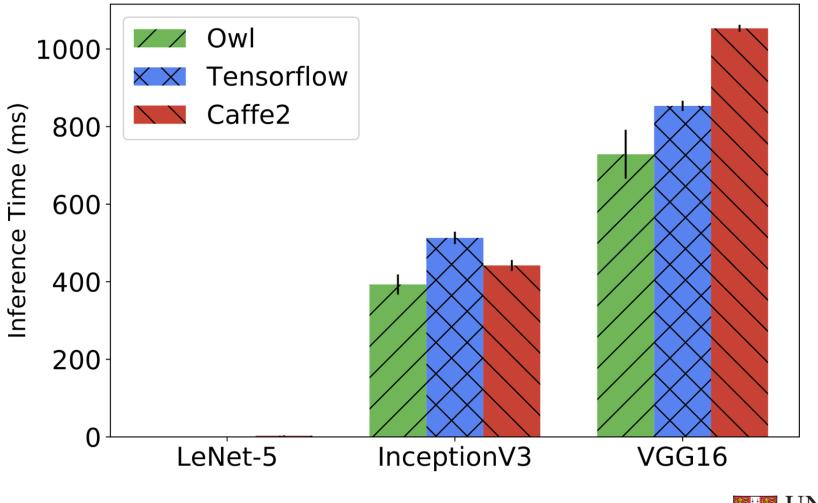


The random sampling is based on the fact that node identifiers are uniformly distributed in a name space.

Node can estimate the population size based on the allocated ID density in the name space.



Owl's Performance

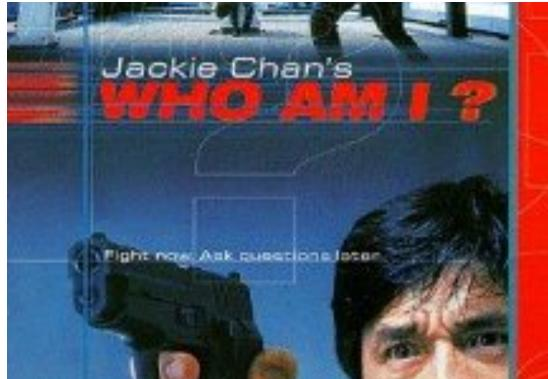




Who Am I? & lets not speculate further ③

Thanks to EPSRC/databox

• &Liang Wang, et al, Cambridge



Thanks to Turing/Maru

• & Peter Pietzuch, Imperial

