### Lecture 7: Distributional semantics (continued)

◆□▶ ◆□▶ ▲□▶ ▲□▶ ■ ののの

Distributions as usage representations

Distributional word clustering

Selectional preferences

Distributions as usage representations

#### Outline.

Distributions as usage representations

▲□▶ ▲□▶ ▲□▶ ▲□▶ = 三 のへで

Distributional word clustering

Selectional preferences

Distributions as usage representations

# Distributional methods are a usage representation

- Distributions are a good conceptual representation if you believe that 'the meaning of a word is given by its usage'.
- Corpus-dependent, culture-dependent, register-dependent.
  Example: similarity between *policeman* and *cop*: 0.23

◆□▶ ◆□▶ ▲□▶ ▲□▶ ■ ののの

Distributions as usage representations

#### Distribution for *policeman*

#### policeman

0.59::ball n+poss rel 0.48::and c+civilian n 0.42::soldier n+and c 0.41::and\_c+soldier\_n 0.38::secret a 0.37::people n+include v 0.37::corrupt a 0.36::uniformed a 0.35::uniform n+poss rel 0.35::civilian n+and c 0.31::iraqi a 0.31::lot\_n+poss\_rel 0.31::chechen a 0.30::laugh v 0.29::and c+criminal n

0.28::incompetent a 0.28::pron rel +shoot v 0.28::hat n+poss rel 0.28::terrorist n+and c 0.27::and c+crowd n 0.27::military a 0.27::helmet n+poss rel 0.27::father n+be v 0.26::on p()+duty n 0.25::salary n+poss rel 0.25::on p()+horseback n 0.25::armed a 0.24::and\_c+nurse n 0.24::job n+as p() 0.24::open v+fire n

Distributions as usage representations

#### Distribution for *cop*

#### сор

0.45::crooked a 0.45::corrupt a 0.44::maniac a 0.38::dirty a 0.37::honest a 0.36::uniformed a 0.35::tough a 0.33::pron rel +call v 0.32::funky a 0.32::bad a 0.29::veteran a 0.29::and c+robot n 0.28::and c+criminal n 0.28::bogus a 0.28::talk v+to p()+pron rel 0.27::investigate v+murder n 0.26::on p()+force n 0.25::parody n+of p() 0.25::Mason n+and c 0.25::pron rel +kill v 0.25::racist a 0.24::addicted a 0.23::gritty a 0.23::and c+interference n 0.23::arrive v 0.23::and c+detective n 0.22::look v+way n 0.22::dead a 0.22::pron rel +stab v 0.21::pron\_rel\_+evade\_v

Distributions as usage representations

# Distributions and knowledge

What kind of information do distributions encode?

- lexical knowledge
- world knowledge
- cultural biases
- boundaries between them are blurry

Distributions are partial lexical semantic representations, but useful and theoretically interesting.

◆□▶ ◆□▶ ▲□▶ ▲□▶ ■ ののの

Distributional word clustering

#### Outline.

Distributions as usage representations

Distributional word clustering

Selectional preferences



Distributional word clustering

# Clustering

- clustering techniques group objects into clusters
- similar objects in the same cluster, dissimilar objects in different clusters

◆□▶ ◆□▶ ▲□▶ ▲□▶ ■ ののの

- allows us to obtain generalisations over the data
- widely used in various NLP tasks:
  - semantics (e.g. word clustering);
  - summarization (e.g. sentence clustering);
  - text mining (e.g. document clustering).

Distributional word clustering

# Distributional word clustering

We will:

- cluster words based on the contexts in which they occur
- assumption: words with similar meanings occur in similar contexts, i.e. are distributionally similar
- we will consider noun clustering as an example
- cluster 2000 nouns most frequent in the British National Corpus

◆□▶ ◆□▶ ▲□▶ ▲□▶ ■ ののの

into 200 clusters

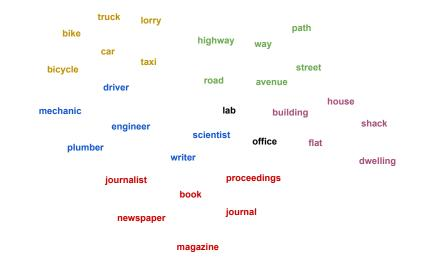
Distributional word clustering

## **Clustering nouns**

bike	truck car	lorry	highway		path				
bicycle	driver	taxi	road	avenue	street				
mechanic			lal	b build	ling	house	shac	k	
plumb	engineer		scientist	office	flat		SHOCK		
		writer					dwell	ing	
	journa	list	p book	proceedings book					
newspaper journal									
			magazine			 	=	= .	

Distributional word clustering

### **Clustering nouns**



|▲□▶ ▲圖▶ ▲≣▶ ▲≣▶ | ≣|||の��

Distributional word clustering

#### Feature vectors

- can use different kinds of context as features for clustering
  - window based context
  - parsed or unparsed
  - syntactic dependencies
- different types of context yield different results
- Example experiment: use verbs that take the noun as a direct object or a subject as features for clustering
- Feature vectors: verb lemmas, indexed by dependency type, e.g. subject or direct object
- Feature values: corpus frequencies

Distributional word clustering

#### Extracting feature vectors: Examples

tree (Dobj) 85 plant v 82 climb v 48 see v 46 cut v 27 fall v 26 like v 23 make v 23 grow v 22 use v 22 round v 20 get v 18 hit v 18 fell v 18 bark v 17 want v 16 leave v

...

crop (Dobj) 76 grow v 44 produce v 16 harvest v 12 plant v 10 ensure v 10 cut v 9 yield v 9 protect v 9 destroy v 7 spray v 7 lose v 6 sell v 6 get v 5 support v 5 see v 5 raise v

. . .

tree (Subj) 131 grow v 49 plant v 40 stand v 26 fell v 25 look v 23 make v 22 surround v 21 show v 20 seem v 20 overhang v 20 fall v 19 cut v 18 take v 18 go v 18 become v 17 line v

crop (Subj) 78 grow v 23 yield v 10 sow v 9 fail v 8 plant v 7 spray v 7 come v 6 produce v 6 feed v 6 cut v 5 sell v 5 make v 5 include v 5 harvest v 4 follow v 3 ripen v

< □ > < □ > < □ > < □ > < □ > < □ > < □ > < □ > < □ > < □ > < □ > < □ > < □ > < □ > < □ > < □ > < □ > < □ > < □ > < □ > < □ > < □ > < □ > < □ > < □ > < □ > < □ > < □ > < □ > < □ > < □ > < □ > < □ > < □ > < □ > < □ > < □ > < □ > < □ > < □ > < □ > < □ > < □ > < □ > < □ > < □ > < □ > < □ > < □ > < □ > < □ > < □ > < □ > < □ > < □ > < □ > < □ > < □ > < □ > < □ > < □ > < □ > < □ > < □ > < □ > < □ > < □ > < □ > < □ > < □ > < □ > < □ > < □ > < □ > < □ > < □ > < □ > < □ > < □ > < □ > < □ > < □ > < □ > < □ > < □ > < □ > < □ > < □ > < □ > < □ > < □ > < □ > < □ > < □ > < □ > < □ > < □ > < □ > < □ > < □ > < □ > < □ > < □ > < □ > < □ > < □ > < □ > < □ > < □ > < □ > < □ > < □ > < □ > < □ > < □ > < □ > < □ > < □ > < □ > < □ > < □ > < □ > < □ > < □ > < □ > < □ > < □ > < □ > < □ > < □ > < □ > < □ > < □ > < □ > < □ > < □ > < □ > < □ > < □ > < □ > < □ > < □ > < □ > < □ > < □ > < □ > < □ > < □ > < □ > < □ > < □ > < □ > < □ > < □ > < □ > < □ > < □ > < □ > < □ > < □ > < □ > < □ > < □ > < □ > < □ > < □ > < □ > < □ > < □ > < □ > < □ > < □ > < □ > < □ > < □ > < □ > < □ > < □ > < □ > < □ > < □ > < □ > < □ > < □ > < □ > < □ > < □ > < □ > < □ > < □ > < □ > < □ > < □ > < □ > < □ > < □ > < □ > < □ > < □ > < □ > < □ > < □ > < □ > < □ > < □ > < □ > < □ > < □ > < □ > < □ > < □ > < □ > < □ > < □ > < □ > < □ > < □ > < □ > < □ > < □ > < □ > < □ > < □ > < □ > < □ > < □ > < □ > < □ > < □ > < □ > < □ > < □ > < □ > < □ > < □ > < □ > < □ > < □ > < □ > < □ > < □ > < □ > < □ > < □ > < □ > < □ > < □ > < □ > < □ > < □ > < □ > < □ > < □ > < □ > < □ > < □ > < □ > < □ > < □ > < □ > < □ > < □ > < □ > < □ > < □ > < □ > < □ > < □ > < □ > < □ > < □ > < □ > < □ > < □ > < □ > < □ > < □ > < □ > < □ > < □ > < □ > < □ > < □ > < □ > < □ > < □ > < □ > < □ > < □ > < □ > < □ > < □ > < □ > < □ > < □ > < □ > < □ > < □ > < □ > < □ > < □ > < □ > < □ > < □ > < □ > < □ > < □ > < □ > < □ > < □ > < □ > < □ > < □ > < □ > < □ > < □ > < □ > < □ > < □ > < □ > < □ > < □ > < □ > < □ > < □ > < □ > < □ > < □ > < □ > < □ > < □ > < □ > < □ > < □ > < □ > < □ > < □ > < □ > < □ > < □ > < □

...

Distributional word clustering

#### Feature vectors: Examples

#### tree

131 grow v Subj 85 plant v Dobj 82 climb v Dobj 49 plant\_v\_Subj 48 see v Dobj 46 cut v Dobj 40 stand v Subj 27 fall v Dobj 26 like v Dobj 26 fell v Subj 25 look v Subj 23 make v Subj 23 make v Dobj 23 grow v Dobj 22 use v Dobj 22 surround v Subj 22 round\_v\_Dobj 20 overhang v Subj

#### crop

78 grow v Subj 76 grow v Dobj 44 produce v Dobj 23 yield\_v\_Subj 16 harvest v Dobj 12 plant\_v\_Dobj 10 sow v Subj 10 ensure\_v\_Dobj 10 cut v Dobj 9 yield v Dobj 9 protect v Dobj 9 fail v Subj 9 destroy v Dobj 8 plant\_v\_Subj 7 spray v Subj 7 spray v Dobj 7 lose v Dobj 6 feed v Subj

◆□▶ ◆□▶ ▲□▶ ▲□▶ □ のQ@

Distributional word clustering

### Clustering algorithms, K-means

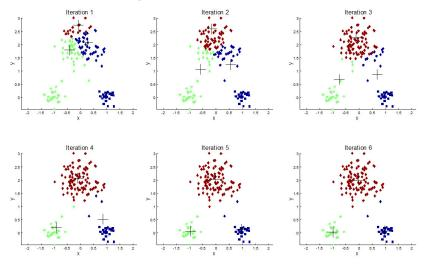
- many clustering algorithms are available
- example algorithm: K-means clustering
  - given a set of *N* data points  $\{x_1, x_2, ..., x_N\}$
  - partition the data points into K clusters  $C = \{C_1, C_2, ..., C_K\}$
  - minimize the sum of the squares of the distances of each data point to the cluster mean vector µ<sub>i</sub>:

$$\arg\min_{C} \sum_{i=1}^{K} \sum_{\mathbf{x} \in C_i} \|\mathbf{x} - \boldsymbol{\mu}_i\|^2$$
(1)

(日) (日) (日) (日) (日) (日) (日)

Distributional word clustering

#### K-means clustering



◆□▶ ◆□▶ ◆ □ ▶ ◆ □ ▶ ◆ □ ●

- Distributional word clustering

#### Noun clusters

tree crop flower plant root leaf seed rose wood grain stem forest garden

consent permission concession injunction licence approval

lifetime quarter period century succession stage generation decade phase interval future

subsidy compensation damages allowance payment pension grant

carriage bike vehicle train truck lorry coach taxi

official officer inspector journalist detective constable police policeman reporter

girl other woman child person people


length past mile metre distance inch yard

tide breeze flood wind rain storm weather wave current heat

sister daughter parent relative lover cousin friend wife mother husband brother father

Distributional word clustering

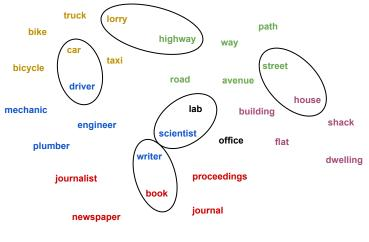
### **Clustering nouns**



|▲□▶ ▲圖▶ ▲≣▶ ▲≣▶ | ≣|||の��

Distributional word clustering

### **Clustering nouns**



magazine

- Distributional word clustering

#### We can also cluster verbs...

sparkle glow widen flash flare gleam darken narrow flicker shine blaze bulge

gulp drain stir empty pour sip spill swallow drink pollute seep flow drip purify ooze pump bubble splash ripple simmer boil tread

polish clean scrape scrub soak

kick hurl push fling throw pull drag haul

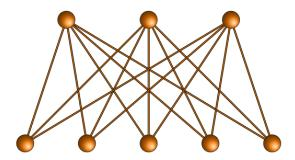
rise fall shrink drop double fluctuate dwindle decline plunge decrease soar tumble surge spiral boom

initiate inhibit aid halt trace track speed obstruct impede accelerate slow stimulate hinder block

work escape fight head ride fly arrive travel come run go slip move

Distributional word clustering

## Hard and soft clustering



 Hard clustering: each data point assigned to one cluster only (as in our k-means experiment)

◆□▶ ◆□▶ ▲□▶ ▲□▶ ■ ののの

 Soft clustering: each data point is associated with multiple clusters with a membership probability

Distributional word clustering

# Uses of word clustering in NLP

- Noun and verb clustering are typically used in NLP
- for lexical acquisition tasks
  - to automatically create large-scale lexical resources to support other NLP tasks

◆□▶ ◆□▶ ▲□▶ ▲□▶ ■ ののの

- e.g. selectional preferences
- dimensionality reduction for other statistical models
  - to reduce negative effects of sparse data

-Selectional preferences

#### Outline.

Distributions as usage representations

▲□▶ ▲□▶ ▲□▶ ▲□▶ = 三 のへで

Distributional word clustering

Selectional preferences

-Selectional preferences

# Subcategorization and selection

#### Subcategorization:

 different predicates (e.g. verbs) can take a different number and types of arguments (syntactic)

#### Selection:

 different predicates place different semantic constraints on the types of arguments that they can take

◆□▶ ◆□▶ ▲□▶ ▲□▶ ■ ののの

-Selectional preferences

# Subcategorization

- verbs (and other types of words) have different numbers and types of syntactic arguments:
  - \*Kim adored
  - \**Kim gave Sandy* \**Kim adored to sleep Kim liked to sleep* \**Kim devoured Kim ate*
- verbs can be intransitive (1 argument: subj); transitive (2 arguments: subj and obj); ditransitive (3 arguments: subj and 2 obj).

-Selectional preferences

### Selectional preferences

 Selectional preferences are the semantic constraints that a predicate places onto its arguments.

◆□▶ ◆□▶ ▲□▶ ▲□▶ ■ ののの

 i.e. certain classes of entities are more likely to fill the predicate's argument slot than others.

The authors wrote a new paper.

Watch out, the cat is eating your sausage!

\*The carrot ate the keys.

- Selectional preferences

### Selectional preferences

- Selectional preferences are the semantic constraints that a predicate places onto its arguments.
- i.e. certain classes of entities are more likely to fill the predicate's argument slot than others.

#### The authors wrote a new paper.

- Watch out, the cat is eating your sausage!
- \*The carrot ate the keys.
- \*The law sang a driveway.

- Selectional preferences

### Selectional preferences

 Selectional preferences are the semantic constraints that a predicate places onto its arguments.

◆□▶ ◆□▶ ▲□▶ ▲□▶ ■ ののの

i.e. certain classes of entities are more likely to fill the predicate's argument slot than others.

The authors wrote a new paper.

Watch out, the cat is eating your sausage!

\*The carrot ate the keys.

- Selectional preferences

### Selectional preferences

 Selectional preferences are the semantic constraints that a predicate places onto its arguments.

◆□▶ ◆□▶ ▲□▶ ▲□▶ ■ ののの

i.e. certain classes of entities are more likely to fill the predicate's argument slot than others.

The authors wrote a new paper.

Watch out, the cat is eating your sausage!

\*The carrot ate the keys.

- Selectional preferences

### Selectional preferences

 Selectional preferences are the semantic constraints that a predicate places onto its arguments.

◆□▶ ◆□▶ ▲□▶ ▲□▶ ■ ののの

i.e. certain classes of entities are more likely to fill the predicate's argument slot than others.

The authors wrote a new paper.

Watch out, the cat is eating your sausage!

\*The carrot ate the keys.

- Selectional preferences

# Learning selectional preferences from distributions

[animate] eat [food]

[person] sing [song]

[person] read [book]

1. Need to define a set of argument classes that can fill the argument slot of the predicate

e.g. use noun clusters for this purpose

2. Need to quantify the level of association of a particular verb with a particular noun class

- Selectional preferences

#### Selectional preference model

Phillip Resnik, 1997. *Selectional Preference and Sense Disambiguation* 

Selectional preference strength

$$S_R(v) = D_{ extsf{KL}}(P(c|v)||P(c)) = \sum_c P(c|v)\lograc{P(c|v)}{P(c)}$$

D<sub>KL</sub> is Kullback–Leibler divergence

Selectional association

$$egin{aligned} \mathcal{A}_{R}(v,c) &= rac{1}{S_{R}(v)} \mathcal{P}(c|v) \log rac{\mathcal{P}(c|v)}{\mathcal{P}(c)} \end{aligned}$$

P(c) is the prior probability of the noun class; P(c|v) its posterior probability given the verb; *R* is the grammatical relation -Selectional preferences

# Calculating probabilities

$$egin{aligned} \mathcal{P}(c) &= rac{f(c)}{\sum_k f(c_k)}, \ \mathcal{P}(c|v) &= rac{f(v,c)}{f(v)}, \ f(c) &= \sum_{n_i \in c} f(n_i) \end{aligned}$$

f(v, c): frequency of verb v co-occurring with the noun class c f(v): total frequency of verb v with all noun classes f(c): total frequency of the noun class c

-Selectional preferences

# Selectional preferences of kill (Dobj)

0.38 girl other woman child person people

0.20 being species sheep animal creature horse baby human fish male lamb bird rabbit female insect cattle mouse monster

0.19 sister daughter parent relative lover cousin friend wife mother husband brother father

0.04 thousand citizen inhabitant resident minority youngster refugee peasant miner hundred

0.0378 gene tissue cell particle fragment bacterium protein acid complex compound molecule organism

0.0336 fleet soldier knight force rebel guard troops crew army pilot

0.0335 official officer inspector journalist detective constable police policeman reporter

0.0322 victim bull teenager prisoner hero gang enemy rider offender youth killer thief driver defender hell

0.0136 week month year

...

-Selectional preferences

# Selectional preferences of *drink* (Dobj)

0.5831 drink coffee champagne pint wine beer

0.2778 drop tear sweat paint blood water juice

0.1084 mixture salt dose ingredient sugar substance drug milk cream alcohol fibre chemical

0.0515 brush bowl bucket receiver barrel dish glass container plate basket bottle tray

0.0069 couple minute night morning hour time evening afternoon

0.0041 stability efficiency security prospects health welfare survival safety 0.0025 recording music tape song tune radio guitar trick album football organ stuff

0.0005 rage excitement panic anger terror flame laughter

0.0004 ball shot kick arrow stroke bullet punch bomb shell blow missile 0.0003 lunch dinner breakfast meal

• • •

- Selectional preferences

#### Different senses of *run*

The children **ran** to the store If you see this man, **run**! Service **runs** all the way to Cranbury She is **running** a relief operation in Sudan the story or argument **runs** as follows Does this old car still **run** well? Interest rates **run** from 5 to 10 percent Who's **running** for treasurer this year? They **ran** the tapes over and over again These dresses **run** small

-Selectional preferences

# Selectional preferences of *run* (Subj)

0.2125 drop tear sweat paint blood water juice 0.1665 technology architecture program system product version interface software tool computer network processor chip package 0.1657 tunnel road path trail lane route track street bridge 0.1166 carriage bike vehicle train truck lorry coach taxi 0.0919 tide breeze flood wind rain storm weather wave current heat 0.0865 tube lock tank circuit joint filter battery engine device disk furniture machine mine seal equipment machinery wheel motor slide disc instrument 0.0792 ocean canal stream bath river waters pond pool lake 0.0497 rope hook cable wire thread ring knot belt chain string 0.0469 arrangement policy measure reform proposal project programme scheme plan course 0.0352 week month year

0.0351 couple minute night morning hour time evening afternoon

-Selectional preferences

...

# Selectional preferences of *run* (continued)

0.0341 criticism appeal charge application allegation claim objection suggestion case complaint

0.0253 championship open tournament league final round race match competition game contest

0.0218 desire hostility anxiety passion doubt fear curiosity enthusiasm impulse instinct emotion feeling suspicion

0.0183 expenditure cost risk expense emission budget spending

0.0136 competitor rival team club champion star winner squad county player liverpool partner leeds

0.0102 being species sheep animal creature horse baby human fish male lamb bird rabbit female insect cattle mouse monster - Selectional preferences

# Selectional preferences of *cut* (Dobj)

0.2845 expenditure cost risk expense emission budget spending

0.1527 dividend price rate premium rent rating salary wages

0.0832 employment investment growth supplies sale import export

production consumption traffic input spread supply flow

0.0738 potato apple slice food cake meat bread fruit

0.0407 stitch brick metal bone strip cluster coffin stone piece tile fabric rock layer remains block

0.0379 excess deficit inflation unemployment pollution inequality poverty delay discrimination symptom shortage

0.0366 tree crop flower plant root leaf seed rose wood grain stem forest garden

0.0330 tail collar strand skirt trousers hair curtain sleeve

0.0244 rope hook cable wire thread ring knot belt chain string

• • •

-Selectional preferences

# Uses of selectional preferences

Widely used in NLP as a source of lexical information:

- Word sense induction and disambiguation
- Parsing (resolving ambiguous attachments)
- Identifying figurative language and idioms
- Paraphrasing and paraphrase detection
- Natural language inference (e.g. in the entailment identification task)
- etc.

We looked at verbs, other parts of speech (e.g. adjectives) can have preferences too.