Multiple Constructors

```
public class Student {
    private String mName;
    private int mScore;
```

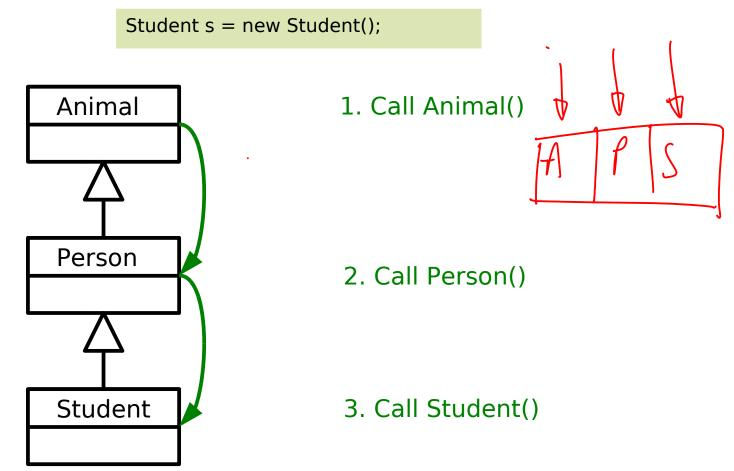
```
public Student(String s) {
    mName=s;
    mScore=0;
}
public Student(String s, int sc) {
    mName=s;
    mScore=sc;
}
```

```
public static void main(String[] args) {
   Student s1 = new Student("Bob");
   Student s2 = new Student("Bob",55);
}
```

- You can specify as many constructors as you like.
- Each constructor must have a different signature (argument list)

Constructor Chaining

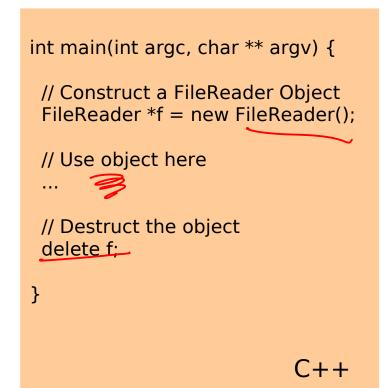
 When you construct an object of a type with parent classes, we call the constructors of all of the parents in sequence



Destructors

- Most OO languages have a notion of a destructor too
 - Gets run when the object is destroyed
 - Allows us to release any resources (open files, etc) or memory that we might have created especially for the object

```
class FileReader {
  public:
    // Constructor
    FileReader() {
      f = fopen("myfile","r");
    }
    // Destructor
    ~FileReader() {
      fclose(f);
    }
  private :
    FILE *file;
}
```

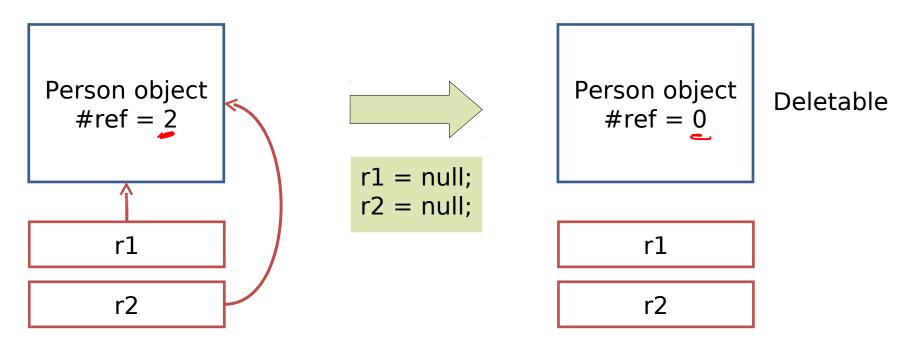


Cleaning Up

- A typical program creates lots of objects, not all of which need to stick around all the time
- Approach 1:
 - Allow the programmer to specify when objects should be deleted from memory
 - Lots of control, but what if they forget to delete an object?
- Approach 2:
 - Delete the objects automatically (Garbage collection)
 - But how do you know when an object is finished with if the programmer doesn't explicitly tell you it is?

Cleaning Up (Java) I

 Java reference counts. i.e. it keeps track of how many references point to a given object. If there are none, the programmer can't access that object ever again so it can be deleted



Cleaning Up (Java) II

• Good:

System cleans up after us

Bad:

- It has to keep searching for objects with no references. This requires effort on the part of the CPU so it degrades performance.
- We can't easily predict when an object will be deleted

Cleaning Up (Java) III


- So we can't tell when a destructor would run so Java doesn't have them!!
- It does have the notion of a finalizer that gets run when an object is garbage collected
 - BUT there's no guarantee an object will ever get garbage collected in Java...
 - Garbage Collection != Destruction

Class-Level Data

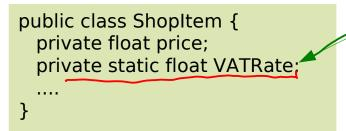
Class-Level Data and Functionality I

}

- Imagine we have a class ShopItem. Every ShopItem has an individual core price to which we need to add VAT
- Two issues here:
 - If the VAT rate changes, we need to find every ShopItem object and run SetVATRate(...) on it. We could end up with different items having different VAT rates when they shouldn't...
 - 2. It is inefficient. Every time we create a new ShopItem object, we allocate another 32 bits of memory just to store exactly the same number!

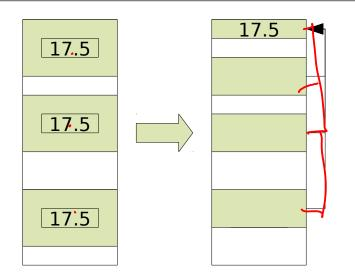


- What we have is a piece of information that is class-level not object level
 - Each individual object has the same value at all times
- We throw in the **static** keyword:



Variable created only once and has the lifetime of the program, not the object

Class-Level Data and Functionality II



- We now have one place to update
- More efficient memory usage

- Can also make methods static too
 - A static method must be instance independent i.e. it can't rely on member variables in any way
- Sometimes this is obviously needed. E.g

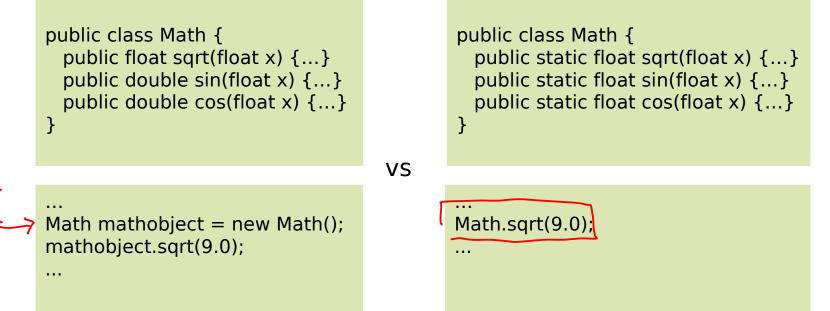
```
public class Whatever {
   public static void main(String[] args) {
    ...
   }
}
```

Must be able to run this function without creating an object of type Whatever (which we would have to do in the main()..!)

Why Use Other Static Functions?

- A static function is like a function in ML it can depend only on its arguments - can also depend on static state
 - Easier to debug (not dependent on any state) public static, int doil) { Self documenting

 - Allows us to group related methods in a Class, but not require us private static int x to create an object to run them
 - The compiler can produce more efficient code since no specific object is involved



Exceptions



Error Handling

- You do a lot on this in your practicals, so we'll just touch on it here
- The traditional way of handling errors is to return a value that indicates success/failure/error

```
public int divide(double a, double b) {
    if (b==0) return -1; // error
    double result = a/b;
    return 0; // success
}
....
if ( divide(x,y)<0) System.out.println("Failure!!");</pre>
```

Problems:

- Could ignore the return value
- Have to keep checking what the 'codes' are for success, etc.
- The result can't be returned in the usual way

Exceptions I

Z

 An exception is an object that can be *thrown* up by a method when an error occurs and *caught* by the calling code

```
public double divide(double a, double b) throws DivideByZeroException {
    if (b==0) throw DivideByZeroException();
    else return a/b
}
...
try {
    double z = divide(x,y);
    catch(DivideByZeroException d) {
    // Handle error here
    }
    double z = divide(x,y) {
        catch(Exception d) {
        // Handle error here
    }
        double z = divide(x,y) {
        catch(Exception d) {
        // Handle error here
    }
    }
}
```

Exceptions II

- Advantages:
 - Class name is descriptive (no need to look up codes)
 - Doesn't interrupt the natural flow of the code by requiring constant tests
 - The exception object itself can contain state that gives lots of detail on the error that caused the exception
 - Can't be ignored, only handled

Copying Java Objects

Immutable objects

Vector 2D v = new Vector 2D(1' Vebor2) v2 = V;

