Universal register machine, **U**

High-level specification

Universal RM U carries out the following computation, starting with $R_0 = 0$, $R_1 = e$ (code of a program), $R_2 = a$ (code of a list of arguments) and all other registers zeroed:

- decode *e* as a RM program *P*
- decode a as a list of register values a_1, \ldots, a_n
- carry out the computation of the RM program P starting with R₀ = 0, R₁ = a₁,..., R_n = a_n (and any other registers occurring in P set to 0).

Mnemonics for the registers of \boldsymbol{U} and the role they play in its program:

 $R_1 \equiv P$ code of the RM to be simulated

- R_2 \equiv A code of current register contents of simulated RM
- $R_3 \equiv PC$ program counter—number of the current instruction (counting from 0)
- $R_4 \equiv {\tt N}$ code of the current instruction body
- $R_5 \equiv C$ type of the current instruction body
- $R_6 \equiv R$ current value of the register to be incremented or decremented by current instruction (if not HALT)

 $R_7 \equiv S$, $R_8 \equiv T$ and $R_9 \equiv Z$ are auxiliary registers.

Overall structure of **U**'s program

1 copy PCth item of list in P to N; goto 2

2 if $\mathbb{N} = 0$ then copy 0th item of list in A to \mathbb{R}_0 and halt, else (decode \mathbb{N} as $\langle\!\langle y, z \rangle\!\rangle$; $\mathbb{C} ::= y$; $\mathbb{N} ::= z$; goto 3)

{at this point either C = 2i is even and current instruction is $\mathbb{R}_i^+ \to \mathbb{L}_z$, or C = 2i + 1 is odd and current instruction is $\mathbb{R}_i^- \to \mathbb{L}_j$, \mathbb{L}_k where $z = \langle j, k \rangle$ }

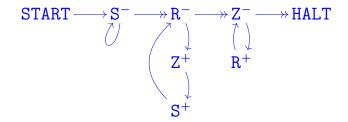
3 copy *i*th item of list in A to R; goto 4

4 execute current instruction on R; update PC to next label; restore register values to A; goto 1

To implement this, we need RMs for manipulating (codes of) lists of numbers. . .

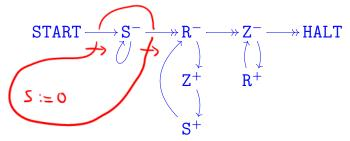
The program START \rightarrow S ::= R \rightarrow HALT

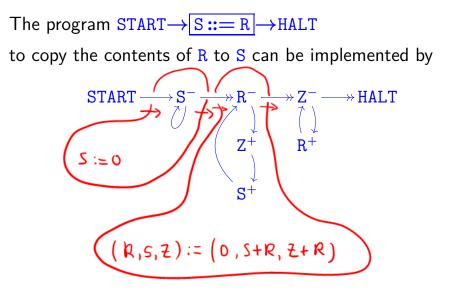
to copy the contents of R to S can be implemented by

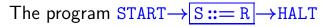


The program $START \rightarrow S := R \rightarrow HALT$

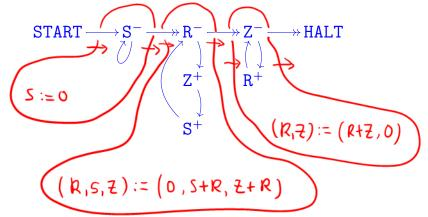
to copy the contents of R to S can be implemented by





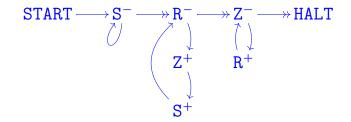


to copy the contents of R to S can be implemented by

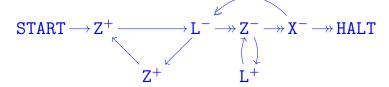


The program $START \rightarrow S := R \rightarrow HALT$

to copy the contents of R to S can be implemented by

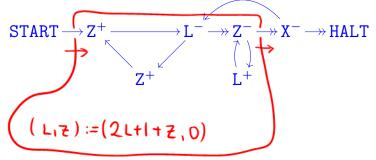


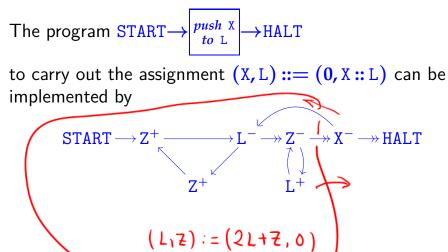
precondition: R = x S = yZ = 0 postcondition: R = x S = xZ = 0 The program START $\rightarrow push \times to L$ $\rightarrow HALT$ $2^{\chi}(2L+1)$ to carry out the assignment (X, L) ::= (0, X :: L) can be implemented by



The program START $\rightarrow push \times to L$ $\rightarrow HALT$

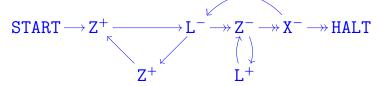
to carry out the assignment (X, L) ::= (0, X :: L) can be implemented by





The program START $\rightarrow push X to L$ $\rightarrow HALT$

to carry out the assignment (X, L) ::= (0, X :: L) can be implemented by



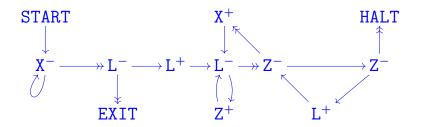
precondition: X = x $L = \ell$

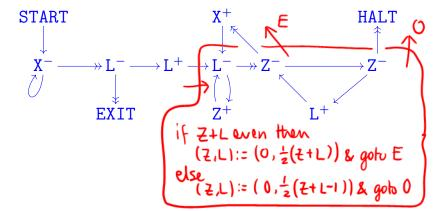
Z = 0

postcondition: X = 0 $L = \langle \langle x, \ell \rangle \rangle = 2^{x} (2\ell + 1)$ Z = 0 The program START $\rightarrow pop \ L to \ X \rightarrow EXIT$ specified by

"if L = 0 then (X := 0; goto EXIT) else let $L = \langle \langle x, \ell \rangle \rangle$ in $(X := x; L := \ell; goto HALT)$ "

can be implemented by






The program START $\rightarrow pop \ L to \ X \rightarrow EXIT$ specified by

"if L = 0 then (X := 0; goto EXIT) else let $L = \langle \langle x, \ell \rangle \rangle$ in $(X := x; L := \ell; goto HALT)$ "

can be implemented by



Overall structure of **U**'s program

1 copy PCth item of list in P to N; goto 2

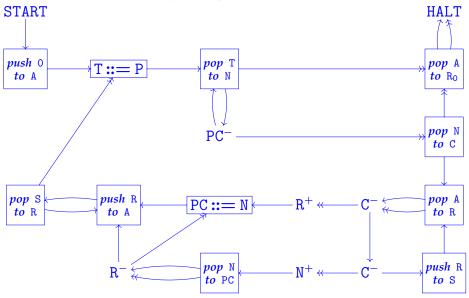
2 if N = 0 then copy 0th item of list in A to R_0 and halt, else (decode N as $\langle y, z \rangle$; C := y; N := z; goto 3)

{at this point either C = 2i is even and current instruction is $R_i^+ \to L_z$, or C = 2i + 1 is odd and current instruction is $R_i^- \to L_j$, L_k where $z = \langle j, k \rangle$ }

3 copy *i*th item of list in A to R; goto 4

4 execute current instruction on R; update PC to next label; restore register values to A; goto 1

The program for **U**



The program for **U**

