Lecture Notes on

# **Regular Languages** and Finite Automata

for Part IA of the Computer Science Tripos

Prof. Andrew M. Pitts Cambridge University Computer Laboratory

© 2013 A. M. Pitts

# Contents

Le	earning Guide	ii
1	Regular Expressions         1.1       Alphabets, strings, and languages         1.2       Pattern matching         1.3       Some questions about languages         1.4       Exercises	1 1 4 6 8
2	Finite State Machines         2.1       Finite automata         2.2       Determinism, non-determinism, and ε-transitions         2.3       A subset construction         2.4       Summary         2.5       Exercises	<b>11</b> 11 14 17 20 20
3	Regular Languages, I         3.1       Finite automata from regular expressions         3.2       Decidability of matching         3.3       Exercises	<b>23</b> 23 28 30
4	Regular Languages, II         4.1       Regular expressions from finite automata         4.2       An example         4.3       Complement and intersection of regular languages         4.4       Exercises	<b>31</b> 31 32 34 36
5	The Pumping Lemma         5.1       Proving the Pumping Lemma         5.2       Using the Pumping Lemma         5.3       Decidability of language equivalence         5.4       Exercises	<b>39</b> 40 41 44 45
6	Grammars6.1Context-free grammars6.2Backus-Naur Form6.3Regular grammars6.4Chomsky and Greiback normal forms6.5Exercises	<b>47</b> 47 49 51 54 55
7	Pushdown Automata7.1Non-deterministic pushdown automata7.2Behaviour of a NPDA7.3Language accepted by a NPDA7.4Toward computation theory7.5Exercises	<b>57</b> 57 59 61 63 63

# Learning Guide

The notes are designed to accompany eight lectures on regular languages and finite automata for Part IA of the Cambridge University Computer Science Tripos. The aim of this short course will be to introduce the mathematical formalisms of finite state machines, regular expressions and context-free grammars, and to explain their applications to computer languages. As such, it covers some basic theoretical material which Every Computer Scientist Should Know. Direct applications of the course material occur in the CST Part IB course on **Compiler Construction** and the CST Part II course on **Natural Language Processing**. Further and related developments will be found in the CST Part IB courses **Computation Theory** and **Semantics of Programming Languages**.

This course contains the kind of material that is best learned through practice. The books mentioned below contain a large number of problems of varying degrees of difficulty, and some contain solutions to selected problems. A few exercises are given at the end of each section of these notes and relevant past Tripos questions are indicated there. At the end of the course students should be able to explain how to convert between the three ways of representing regular sets of strings introduced in the course; and be able to carry out such conversions by hand for simple cases. They should also be able to use the Pumping Lemma to prove that a given set of strings is not a regular language. They should be able to design a pushdown automaton to accept strings for a given context-free grammar.

**Recommended books** Textbooks which cover the material in this course also tend to cover the material you will meet in the CST Part IB courses on **Computation Theory** and **Complexity Theory**, and the theory underlying parsing in various courses on compilers. There is a large number of such books. Three recommended ones are listed below.

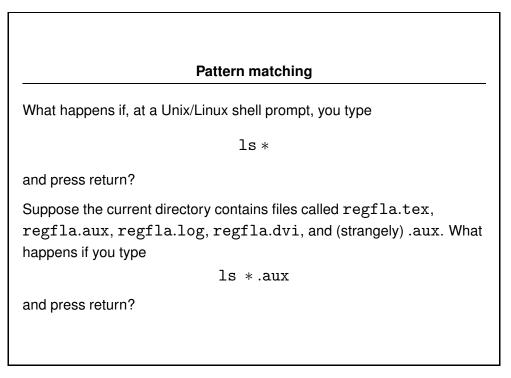
- J. E. Hopcroft, R. Motwani and J. D. Ullman, *Introduction to Automata Theory, Languages, and Computation, Second Edition* (Addison-Wesley, 2001).
- D. C. Kozen, Automata and Computability (Springer-Verlag, New York, 1997).
- T. A. Sudkamp, *Languages and Machines* (Addison-Wesley Publishing Company, Inc., 1988).

**Note** The material in these notes has been drawn from several different sources, including the books mentioned above and previous versions of this course by the author and by others. Any errors are of course all the author's own work. A list of corrections will be available from the course web page (follow links from www.cl.cam.ac.uk/Teaching/).

Andrew Pitts Andrew.Pitts@cl.cam.ac.uk

# **1** Regular Expressions

Doubtless you have used pattern matching in the command-line shells of various operating systems (Slide 1) and in the search facilities of text editors. Another important example of the same kind is the 'lexical analysis' phase in a compiler during which the text of a program is divided up into the allowed tokens of the programming language. The algorithms which implement such pattern-matching operations make use of the notion of a *finite automaton* (which is Greeklish for *finite state machine*). This course reveals (some of!) the beautiful theory of finite automata (yes, that is the plural of 'automaton') and their use for recognising when a particular string matches a particular pattern.





# 1.1 Alphabets, strings, and languages

The purpose of Section 1 is to introduce a particular language for patterns, called *regular expressions*, and to formulate some important problems to do with pattern-matching which will be solved in the subsequent sections. But first, here is some notation and terminology to do with character strings that we will be using throughout the course.

# Alphabets

An *alphabet* is specified by giving a finite set,  $\Sigma$ , whose elements are called *symbols*. For us, any set qualifies as a possible alphabet, so long as it is finite.

#### Examples:

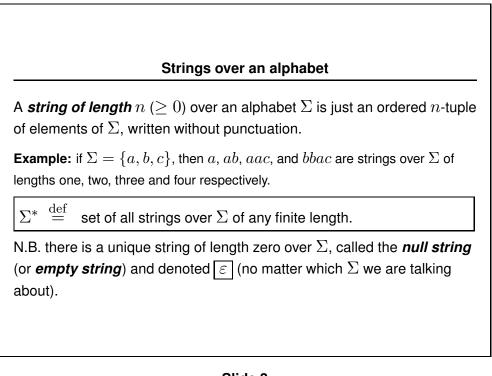
$$\begin{split} \Sigma_1 &= \{0,1,2,3,4,5,6,7,8,9\} - 10 \text{-element set of decimal digits.} \\ \Sigma_2 &= \{a,b,c,\ldots,x,y,z\} - 26 \text{-element set of lower-case characters of the English language.} \\ \Sigma_3 &= \{S \mid S \subseteq \Sigma_1\} - 2^{10} \text{-element set of all subsets of the alphabet of} \end{split}$$

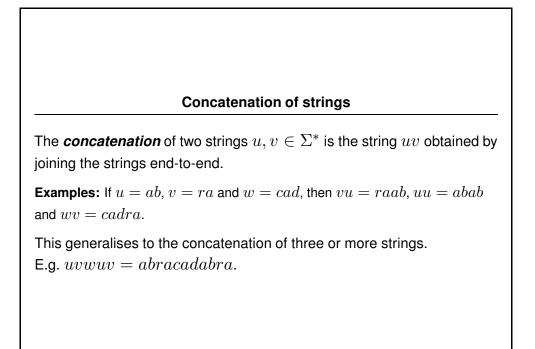
Non-example:

decimal digits.

 $\mathbb{N} = \{0, 1, 2, 3, ...\}$  — set of all non-negative whole numbers is not an alphabet, because it is infinite.

## Slide 2





#### Slide 4

Slides 2 and 3 define the notions of an *alphabet*  $\Sigma$ , and the set  $\Sigma^*$  of finite *strings* over an alphabet. The length of a string u will be denoted by length(u). Slide 4 defines the operation of *concatenation* of strings. We make no notational distinction between a symbol  $a \in \Sigma$  and the corresponding string of length one over  $\Sigma$ : so  $\Sigma$  can be regarded as a subset of  $\Sigma^*$ . Note that  $\Sigma^*$  is never empty—it always contains the *null string*,  $\varepsilon$ , the unique string of length zero. Note also that for any  $u, v, w \in \Sigma^*$ 

 $u\varepsilon = u = \varepsilon u$  and (uv)w = uvw = u(vw)

and length(uv) = length(u) + length(v).

**Example 1.1.1.** Examples of  $\Sigma^*$  for different  $\Sigma$ :

(i) If  $\Sigma = \{a\}$ , then  $\Sigma^*$  contains

$$\varepsilon, a, aa, aaa, aaaa, \ldots$$

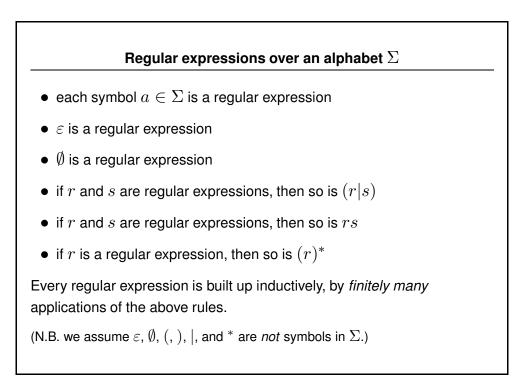
(ii) If  $\Sigma = \{a, b\}$ , then  $\Sigma^*$  contains

 $\varepsilon$ , a, b, aa, ab, ba, bb, aaa, aab, aba, abb, baa, bab, bba, bbb, ...

(iii) If  $\Sigma = \emptyset$  (the *empty set* — the unique set with no elements), then  $\Sigma^* = \{\varepsilon\}$ , the set just containing the null string.

# 1.2 Pattern matching

Slide 5 defines the patterns, or *regular expressions*, over an alphabet  $\Sigma$  that we will use. Each such regular expression, r, represents a whole set (possibly an infinite set) of strings in  $\Sigma^*$  that *match* r. The precise definition of this matching relation is given on Slide 6. It might seem odd to include a regular expression  $\emptyset$  that is matched by no strings at all—but it is technically convenient to do so. Note that the regular expression  $\varepsilon$  is in fact equivalent to  $\emptyset^*$ , in the sense that a string u matches  $\emptyset^*$  iff it matches  $\varepsilon$  (iff  $u = \varepsilon$ ).



## Slide 5

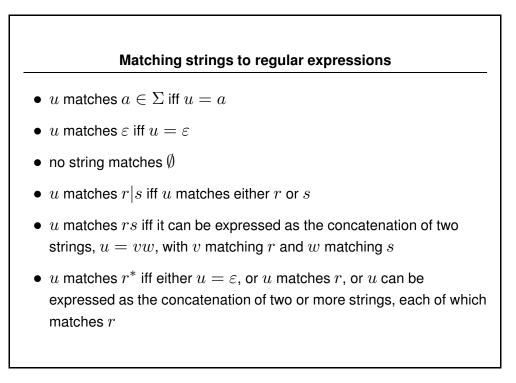
**Remark 1.2.1** (Binding precedence in regular expressions). In the definition on Slide 5 we assume implicitly that the alphabet  $\Sigma$  does not contain the six symbols

 $\varepsilon \emptyset$  ( ) | \*

Then, concretely speaking, the regular expressions over  $\Sigma$  form a certain set of strings over the alphabet obtained by adding these six symbols to  $\Sigma$ . However it makes things more readable if we adopt a slightly more abstract syntax, dropping as many brackets as possible and using the convention that

 $-^*$  binds more tightly than --, binds more tightly than -|-.

So, for example,  $r|st^*$  means  $(r|s(t)^*)$ , not  $(r|s)(t)^*$ , or  $((r|st))^*$ , etc.



#### Slide 6

The definition of 'u matches  $r^*$ ' on Slide 6 is equivalent to saying

for some  $n \ge 0$ , u can be expressed as a concatenation of n strings,  $u = u_1 u_2 \dots u_n$ , where each  $u_i$  matches r.

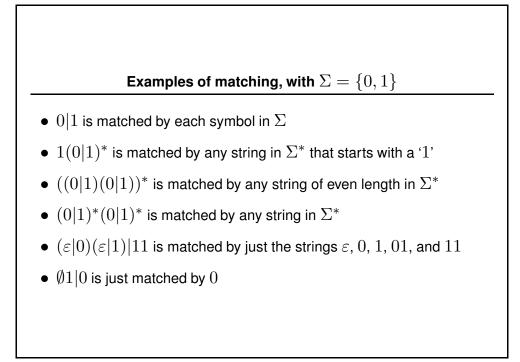
The case n = 0 just means that  $u = \varepsilon$  (so  $\varepsilon$  always matches  $r^*$ ); and the case n = 1 just means that u matches r (so any string matching r also matches  $r^*$ ). For example, if  $\Sigma = \{a, b, c\}$  and r = ab, then the strings matching  $r^*$  are

$$\varepsilon$$
, *ab*, *abab*, *ababab*, etc.

Note that we didn't include a regular expression for the '\*' occurring in the UNIX examples on Slide 1. However, once we know which alphabet we are referring to,  $\Sigma = \{a_1, a_2, \ldots, a_n\}$  say, we can get the effect of \* using the regular expression

$$(a_1|a_2|\ldots|a_n)^*$$

which is indeed matched by any string in  $\Sigma^*$  (because  $a_1|a_2| \dots |a_n|$  is matched by any symbol in  $\Sigma$ ).



Slide 7

**Notation 1.2.2.** The notation r + s is quite often used for what we write as r|s.

The notation  $r^n$ , for  $n \ge 0$ , is an abbreviation for the regular expression obtained by concatenating n copies of r. Thus:

$$\begin{cases} r^0 & \stackrel{\text{def}}{=} \varepsilon \\ r^{n+1} & \stackrel{\text{def}}{=} r(r^n) \end{cases}$$

Thus u matches  $r^*$  iff u matches  $r^n$  for some  $n \ge 0$ .

We use  $r^+$  as an abbreviation for  $rr^*$ . Thus u matches  $r^+$  iff it can be expressed as the concatenation of *one or more* strings, each one matching r.

## **1.3** Some questions about languages

Slide 8 defines the notion of a *formal language* over an alphabet. We take a very extensional view of language: a formal language is completely determined by the 'words in the dictionary', rather than by any grammatical rules. Slide 9 gives some important questions about languages, regular expressions, and the matching relation between strings and regular expressions.

## Languages

A (formal) *language* L over an alphabet  $\Sigma$  is just a set of strings in  $\Sigma^*$ .

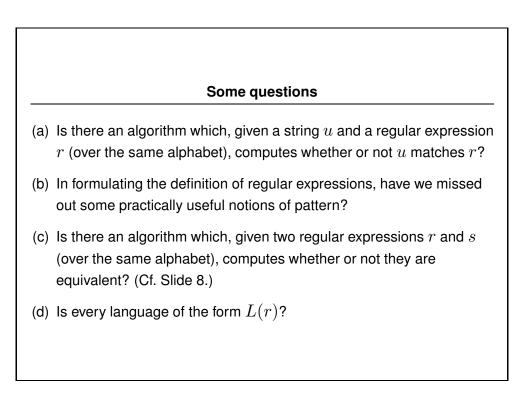
Thus any subset  $L \subseteq \Sigma^*$  determines a language over  $\Sigma$ .

The language determined by a regular expression r over  $\Sigma$  is

$$L(r) \stackrel{\text{def}}{=} \{ u \in \Sigma^* \mid u \text{ matches } r \}.$$

Two regular expressions r and s (over the same alphabet) are **equivalent** iff L(r) and L(s) are equal sets (i.e. have exactly the same members).

## Slide 8



The answer to question (a) on Slide 9 is 'yes'. Algorithms for deciding such patternmatching questions make use of finite automata. We will see this during the next few sections.

If you have used the UNIX utility grep, or a text editor with good facilities for regular expression based search, like emacs, you will know that the answer to question (b) on Slide 9 is also 'yes'—the regular expressions defined on Slide 5 leave out some forms of pattern that one sees in such applications. However, the answer to the question is also 'no', in the sense that (for a fixed alphabet) these extra forms of regular expression are definable, up to equivalence, from the basic forms given on Slide 5. For example, if the symbols of the alphabet are ordered in some standard way, it is common to provide a form of pattern for naming ranges of symbols—for example [a - z] might denote a pattern matching any lower-case letter. It is not hard to see how to define a regular expression (albeit a rather long one) which achieves the same effect. However, some other commonly occurring kinds of pattern are much harder to describe using the rather minimalist syntax of Slide 5. The principal example is *complementation*,  $\sim(r)$ :

u matches  $\sim(r)$  iff u does not match r.

It will be a corollary of the work we do on finite automata (and a good measure of its power) that every pattern making use of the complementation operation  $\sim(-)$  can be replaced by an equivalent regular expression just making use of the operations on Slide 5. But why do we stick to the minimalist syntax of regular expressions on that slide? The answer is that it reduces the amount of work we will have to do to show that, in principle, matching strings against patterns can be decided via the use of finite automata.

The answer to question (c) on Slide 9 is 'yes' and once again this will be a corollary of the work we do on finite automata. (See Section 5.3.)

Finally, the answer to question (d) is easily seen to be 'no', provided the alphabet  $\Sigma$  contains at least one symbol. For in that case  $\Sigma^*$  is countably infinite; and hence the number of languages over  $\Sigma$ , i.e. the number of subsets of  $\Sigma^*$  is uncountable. (Recall Cantor's diagonal argument.) But since  $\Sigma$  is a finite set, there are only countably many regular expressions over  $\Sigma$ . (Why?) So the answer to (d) is 'no' for cardinality reasons. However, even amongst the countably many languages that are 'finitely describable' (an intuitive notion that we will not formulate precisely) many are not of the form L(r) for any regular expression r. For example, in Section 5.2 we will use the 'Pumping Lemma' to see that

$$\{a^n b^n \mid n \ge 0\}$$

is not of this form.

# 1.4 Exercises

**Exercise 1.4.1.** Write down an ML data type declaration for a type constructor 'a regExp whose values correspond to the regular expressions over an alphabet 'a.

**Exercise 1.4.2.** Find regular expressions over  $\{0, 1\}$  that determine the following languages:

(a)  $\{u \mid u \text{ contains an even number of } 1's\}$ 

# 1.4 Exercises

(b)  $\{u \mid u \text{ contains an odd number of } 0$ 's $\}$ 

**Exercise 1.4.3.** For which alphabets  $\Sigma$  is the set  $\Sigma^*$  of all finite strings over  $\Sigma$  itself an alphabet?

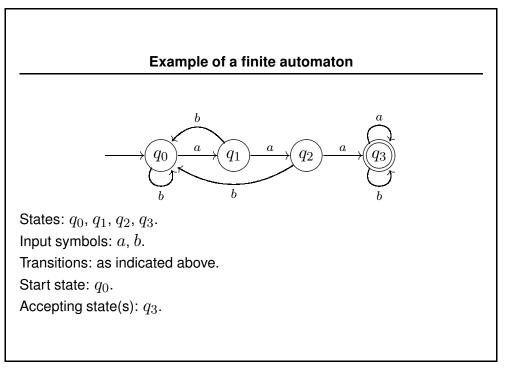
**Tripos questions** 2012.2.8 2005.2.1(d) 1999.2.1(s) 1997.2.1(q) 1996.2.1(i)

# 1 REGULAR EXPRESSIONS

# 2 Finite State Machines

We will be making use of mathematical models of physical systems called *finite automata*, or *finite state machines* to recognise whether or not a string is in a particular language. This section introduces this idea and gives the precise definition of what constitutes a finite automaton. We look at several variations on the definition (to do with the concept of determinism) and see that they are equivalent for the purpose of recognising whether or not a string is in a given language.

# 2.1 Finite automata





The key features of this abstract notion of 'machine' are listed below and are illustrated by the example on Slide 10.

- There are only finitely many different *states* that a finite automaton can be in. In the example there are four states, labelled  $q_0$ ,  $q_1$ ,  $q_2$ , and  $q_3$ .
- We do not care at all about the internal structure of machine states. All we care about is which *transitions* the machine can make between the states. A symbol from some fixed alphabet Σ is associated with each transition: we think of the elements of Σ as *input symbols*. Thus all the possible transitions of the finite automaton can be specified by giving a finite graph whose vertices are the states and whose edges have

both a direction and a label (drawn from  $\Sigma$ ). In the example  $\Sigma = \{a, b\}$  and the only possible transitions from state  $q_1$  are

$$q_1 \xrightarrow{b} q_0$$
 and  $q_1 \xrightarrow{a} q_2$ 

In other words, in state  $q_1$  the machine can either input the symbol b and enter state  $q_0$ , or it can input the symbol a and enter state  $q_2$ . (Note that transitions from a state back to the same state are allowed: e.g.  $q_3 \xrightarrow{a} q_3$  in the example.)

- There is a distinguished *start state*.<sup>1</sup> In the example it is  $q_0$ . In the graphical representation of a finite automaton, the start state is usually indicated by means of a unlabelled arrow.
- The states are partitioned into two kinds: *accepting states*<sup>2</sup> and non-accepting states. In the graphical representation of a finite automaton, the accepting states are indicated by double circles round the name of each such state, and the non-accepting states are indicated using single circles. In the example there is only one accepting state,  $q_3$ ; the other three states are non-accepting. (The two extreme possibilities that *all* states are accepting, or that *no* states are accepting, are allowed; it is also allowed for the start state to be accepting.)

The reason for the partitioning of the states of a finite automaton into 'accepting' and 'non-accepting' has to do with the use to which one puts finite automata—namely to recognise whether or not a string  $u \in \Sigma^*$  is in a particular language (= subset of  $\Sigma^*$ ). Given u we begin in the start state of the automaton and traverse its graph of transitions, using up the symbols in u in the correct order reading the string from left to right. If we can use up all the symbols in u in this way and reach an accepting state, then u is in the language 'accepted' (or 'recognised') by this particular automaton; otherwise u is not in that language. This is summed up on Slide 11.

<sup>&</sup>lt;sup>1</sup>The term *initial state* is a common synonym for 'start state'.

<sup>&</sup>lt;sup>2</sup>The term *final state* is a common synonym for 'accepting state'.

$$\begin{split} L(M), & \text{language accepted by a finite automaton } M \\ \text{consists of all strings } u \text{ over its alphabet of input symbols satisfying} \\ & q_0 \stackrel{u_*}{\to} q \text{ with } q_0 \text{ the start state and } q \text{ some accepting state. Here} \\ & q_0 \stackrel{u_*}{\to} q \\ \text{means, if } u = a_1 a_2 \dots a_n \text{ say, that for some states } q_1, q_2, \dots, q_n = q \\ \text{(not necessarily all distinct) there are transitions of the form} \\ & q_0 \stackrel{a_1}{\to} q_1 \stackrel{a_2}{\to} q_2 \stackrel{a_3}{\to} \dots \stackrel{a_n}{\to} q_n = q. \\ \text{N.B.} \\ & \text{case } n = 0; \ q \stackrel{\varepsilon_*}{\to} q' \quad \text{iff } q = q' \\ & \text{case } n = 1; \ q \stackrel{a_*}{\to} q' \quad \text{iff } q \stackrel{a_*}{\to} q'. \end{split}$$

#### Slide 11

**Example 2.1.1.** Let M be the finite automaton pictured on Slide 10. Using the notation introduced on Slide 11 we have:

$q_0 \xrightarrow{aaab}{*} q_3$			$(\text{so } aaab \in L(M))$
$q_0 \xrightarrow{abaa} q_0$	iff q	$q = q_2$	(so $abaa \notin L(M)$ )
$q_2 \xrightarrow{baaa} q$	iff q	$q = q_3$	(no conclusion about $L(M)$ ).

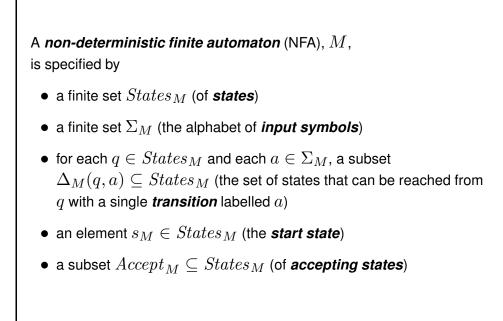
In fact in this case

 $L(M) = \{u \mid u \text{ contains three consecutive } a's\}.$ 

(For  $q_i$  (i = 0, 1, 2) corresponds to the state in the process of reading a string in which the last i symbols read were all a's.) So L(M) coincides with the language L(r) determined by the regular expression

$$r = (a|b)^*aaa(a|b)^*$$

(cf. Slide 8).





# 2.2 Determinism, non-determinism, and $\varepsilon$ -transitions

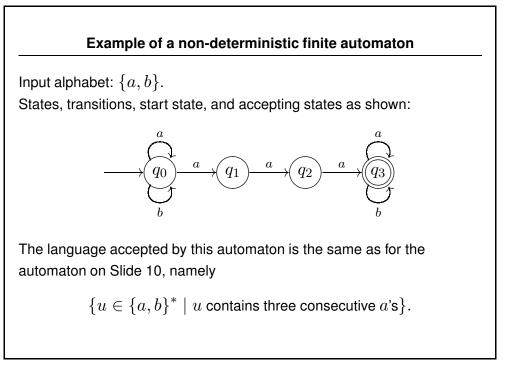
Slide 12 gives the formal definition of the notion of finite automaton. Note that the function  $\Delta_M$  gives a precise way of specifying the allowed transitions of M, via:  $q \xrightarrow{a} q'$  iff  $q' \in \Delta_M(q, a)$ .

The reason for the qualification 'non-deterministic' on Slide 12 is because in general, for each state  $q \in States_M$  and each input symbol  $a \in \Sigma_M$ , we allow the possibilities that there are no, one, or many states that can be reached in a single transition labelled a from q, corresponding to the cases that  $\Delta_M(q, a)$  has no, one, or many elements. For example, if Mis the NFA pictured on Slide 13, then

 $\Delta_M(q_1, b) = \emptyset$  i.e. in M, no state can be reached from  $q_1$  with a transition labelled b;

 $\Delta_M(q_1, a) = \{q_2\}$  i.e. in M, precisely one state can be reached from  $q_1$  with a transition labelled a;

 $\Delta_M(q_0, a) = \{q_0, q_1\}$  i.e. in M, precisely two states can be reached from  $q_0$  with a transition labelled a.





When each subset  $\Delta_M(q, a)$  has exactly one element we say that M is *deterministic*. This is a particularly important case and is singled out for definition on Slide 14.

The finite automaton pictured on Slide 10 is deterministic. But note that if we took the same graph of transitions but insisted that the alphabet of input symbols was  $\{a, b, c\}$  say, then we have specified an NFA not a DFA, since for example  $\Delta_M(q_0, c) = \emptyset$ . The moral of this is: when specifying an NFA, as well as giving the graph of state transitions, it is important to say what is the alphabet of input symbols (because some input symbols may not appear in the graph at all).

When constructing machines for matching strings with regular expressions (as we will do in Section 3) it is useful to consider finite state machines exhibiting an 'internal' form of non-determinism in which the machine is allowed to change state without consuming any input symbol. One calls such transitions  $\varepsilon$ -transitions and writes them as

$$q \xrightarrow{\varepsilon} q'$$
.

This leads to the definition on Slide 15. Note that in an NFA<sup> $\varepsilon$ </sup>, M, we always assume that  $\varepsilon$  is not an element of the alphabet  $\Sigma_M$  of input symbols.

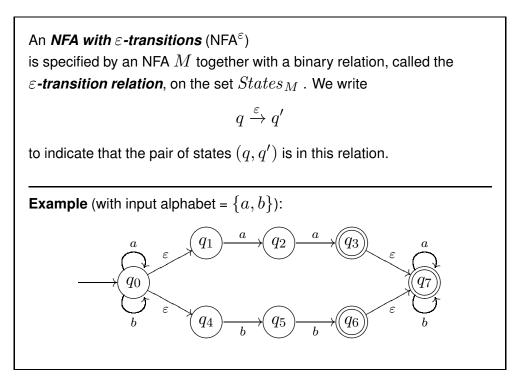
## A deterministic finite automaton (DFA)

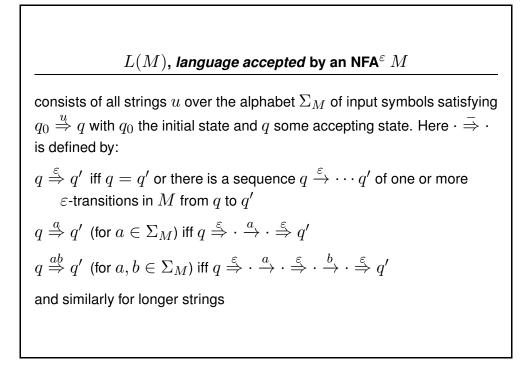
is an NFA M with the property that for each  $q \in States_M$  and  $a \in \Sigma_M$ , the finite set  $\Delta_M(q, a)$  contains exactly one element—call it  $\delta_M(q, a)$ .

Thus in this case transitions in M are essentially specified by a **next-state function**,  $\delta_M$ , mapping each (state, input symbol)-pair (q, a) to the unique state  $\delta_M(q, a)$  which can be reached from q by a transition labelled a:

$$q \xrightarrow{a} q'$$
 iff  $q' = \delta_M(q, a)$ 







#### Slide 16

When using an NFA<sup> $\varepsilon$ </sup> M to accept a string  $u \in \Sigma^*$  of input symbols, we are interested in sequences of transitions in which the symbols in u occur in the correct order, but with zero or more  $\varepsilon$ -transitions before or after each one. We write

$$q \stackrel{u}{\Rightarrow} q'$$

to indicate that such a sequence exists from state q to state q' in the NFA<sup> $\varepsilon$ </sup>. Then, by definition u is accepted by the NFA<sup> $\varepsilon$ </sup> M iff  $q_0 \stackrel{u}{\Rightarrow} q$  holds for  $q_0$  the start state and q some accepting state: see Slide 16. For example, for the NFA<sup> $\varepsilon$ </sup> on Slide 15, it is not too hard to see that the language accepted consists of all strings which either contain two consecutive a's or contain two consecutive b's, i.e. the language determined by the regular expression  $(a|b)^*(aa|bb)(a|b)^*$ .

# 2.3 A subset construction

Note that every DFA is an NFA (whose transition relation is deterministic) and that every NFA is an NFA<sup> $\varepsilon$ </sup> (whose  $\varepsilon$ -transition relation is empty). It might seem that non-determinism and  $\varepsilon$ -transitions allow a greater range of languages to be characterised as recognisable by a finite automaton, but this is not so. We can use a construction, called the *subset construction*, to convert an NFA<sup> $\varepsilon$ </sup> M into a DFA PM accepting the same language (at the expense of increasing the number of states, possibly exponentially). Slide 17 gives an example of this construction. The name 'subset construction' refers to the fact that there is one state of PM for each subset of the set  $States_M$  of states of M. Given two subsets  $S, S' \subseteq States_M$ , there is a transition  $S \xrightarrow{a} S'$  in PM just in case S' consists of all the M-states q' reachable from

states q in S via the  $\cdot \stackrel{a}{\Rightarrow} \cdot$  relation defined on Slide 16, i.e. such that we can get from q to q' in M via finitely many  $\varepsilon$ -transitions followed by an a-transition followed by finitely many  $\varepsilon$ -transitions.

Example of the subset construction							
M:	$\delta_{PM}$ :	a	b				
	Ø	Ø	Ø				
$(q_1)$	$\{q_0\}$	$\{q_0, q_1, q_2\}$	$\{q_2\}$				
	$\{q_1\}$	$\{q_1\}$	Ø				
ε	$\{q_2\}$	Ø	$\{q_2\}$				
$\longrightarrow (q_0) a$	$\{q_0, q_1\}$	$\{q_0, q_1, q_2\}$	$\{q_2\}$				
ε	$\{q_0, q_2\}$	$\{q_0, q_1, q_2\}$	$\{q_2\}$				
	$\{q_1, q_2\}$	$\{q_1\}$	$\{q_2\}$				
42	$\{q_0, q_1, q_2\}$	$\{q_0, q_1, q_2\}$	$\{q_2\}$				

Slide 17

By definition, the start state of PM is the subset of  $States_M$  whose elements are the states reachable by  $\varepsilon$ -transitions from the start state of M; and a subset  $S \subseteq States_M$  is an accepting state of PM iff some accepting state of M is an element of S. Thus in the example on Slide 17 the start state is  $\{q_0, q_1, q_2\}$  and

$$ab \in L(M) \qquad \text{because in } M: \quad q_0 \xrightarrow{a} q_0 \xrightarrow{\varepsilon} q_2 \xrightarrow{b} q_2$$
$$ab \in L(PM) \qquad \text{because in } PM: \quad \{q_0, q_1, q_2\} \xrightarrow{a} \{q_0, q_1, q_2\} \xrightarrow{b} \{q_2\}$$

Indeed, in this case  $L(M) = L(a^*b^*) = L(PM)$ . The fact that M and PM accept the same language in this case is no accident, as the Theorem on Slide 18 shows. That slide also gives the definition of the subset construction in general.

**Theorem.** For each NFA<sup> $\varepsilon$ </sup> *M* there is a DFA *PM* with the same alphabet of input symbols and accepting exactly the same strings as *M*, i.e. with L(PM) = L(M)Definition of *PM* (refer to Slides 12 and 14): • *States*<sub>PM</sub>  $\stackrel{\text{def}}{=} \{S \mid S \subseteq States_M\}$ •  $\Sigma_{PM} \stackrel{\text{def}}{=} \Sigma_M$ •  $S \stackrel{a}{\to} S'$  in *PM* iff  $S' = \delta_{PM}(S, a)$ , where  $\delta_{PM}(S, a) \stackrel{\text{def}}{=} \{q' \mid \exists q \in S \ (q \stackrel{a}{\Rightarrow} q' \text{ in } M)\}$ •  $s_{PM} \stackrel{\text{def}}{=} \{q \mid s_M \stackrel{\varepsilon}{\Rightarrow} q\}$ •  $Accept_{PM} \stackrel{\text{def}}{=} \{g \mid s_M \stackrel{\varepsilon}{\Rightarrow} q\}$ 

#### Slide 18

To prove the theorem on Slide 18, given any NFA<sup> $\varepsilon$ </sup> M we have to show that L(M) = L(PM). We split the proof into two halves.

*Proof that*  $L(M) \subseteq L(PM)$ . Consider the case of  $\varepsilon$  first: if  $\varepsilon \in L(M)$ , then  $s_M \stackrel{\varepsilon}{\Rightarrow} q$  for some  $q \in Accept_M$ , hence  $s_{PM} \in Accept_{PM}$  and thus  $\varepsilon \in L(PM)$ . Now given any non-null string  $u = a_1 a_2 \dots a_n$ , if u is accepted by M then there is a sequence of transitions in M of the form

(1) 
$$s_M \stackrel{a_1}{\Rightarrow} q_1 \stackrel{a_2}{\Rightarrow} \cdots \stackrel{a_n}{\Rightarrow} q_n \in Accept_M.$$

Since it is deterministic, feeding  $a_1 a_2 \dots a_n$  to PM results in the sequence of transitions

(2) 
$$s_{PM} \xrightarrow{a_1} S_1 \xrightarrow{a_2} \cdots \xrightarrow{a_n} S_n$$

where  $S_1 = \delta_{PM}(s_{PM}, a_1)$ ,  $S_2 = \delta_{PM}(S_1, a_2)$ , etc. By definition of  $\delta_{PM}$  (Slide 18), from (1) we deduce

$$q_1 \in \delta_{PM}(s_{PM}, a_1) = S_1$$
  
so  $q_2 \in \delta_{PM}(S_1, a_2) = S_2$   
 $\dots$   
so  $q_n \in \delta_{PM}(S_{n-1}, a_n) = S_n$ 

and hence  $S_n \in Accept_{PM}$  (because  $q_n \in Accept_M$ ). Therefore (2) shows that u is accepted by PM.

Proof that  $L(PM) \subseteq L(M)$ . Consider the case of  $\varepsilon$  first: if  $\varepsilon \in L(PM)$ , then  $s_{PM} \in Accept_{PM}$  and so there is some  $q \in s_{PM}$  with  $q \in Accept_M$ , i.e.  $s_M \stackrel{\varepsilon}{\Rightarrow} q \in Accept_M$ and thus  $\varepsilon \in L(M)$ . Now given any non-null string  $u = a_1a_2...a_n$ , if u is accepted by PM then there is a sequence of transitions in PM of the form (2) with  $S_n \in Accept_{PM}$ , i.e. with  $S_n$  containing some  $q_n \in Accept_M$ . Now since  $q_n \in S_n = \delta_{PM}(S_{n-1}, a_n)$ , by definition of  $\delta_{PM}$  there is some  $q_{n-1} \in S_{n-1}$  with  $q_{n-1} \stackrel{a_n}{\Rightarrow} q_n$  in M. Then since  $q_{n-1} \in S_{n-1} = \delta_{PM}(S_{n-2}, a_{n-1})$ , there is some  $q_{n-2} \in S_{n-2}$  with  $q_{n-2} \stackrel{a_{n-1}}{\Rightarrow} q_{n-1}$ . Working backwards in this way we can build up a sequence of transitions like (1) until, at the last step, from the fact that  $q_1 \in S_1 = \delta_{PM}(s_{PM}, a_1)$  we deduce that  $s_M \stackrel{a_1}{\Rightarrow} q_1$ . So we get a sequence of transitions (1) with  $q_n \in Accept_M$ , and hence u is accepted by M.

# 2.4 Summary

The important concepts in Section 2 are those of a *deterministic finite automaton* (DFA) and the language of strings that it accepts. Note that if we know that a language L is of the form L = L(M) for some DFA M, then we have a method for deciding whether or not any given string u (over the alphabet of L) is in L or not: *begin in the start state of* M and carry out the sequence of transitions given by reading u from left to right (at each step the next state is uniquely determined because M is deterministic); if the final state reached is accepting, then u is in L, otherwise it is not. We also introduced other kinds of finite automata (with non-determinism and  $\varepsilon$ -transitions) and proved that they determine exactly the same class of languages as DFAs.

# 2.5 Exercises

**Exercise 2.5.1.** For each of the two languages mentioned in Exercise 1.4.2 find a DFA that accepts exactly that set of strings.

**Exercise 2.5.2.** The example of the subset construction given on Slide 17 constructs a DFA with eight states whose language of accepted strings happens to be  $L(a^*b^*)$ . Give a DFA with the same language of accepted strings, but fewer states. Give an NFA with even fewer states that does the same job.

**Exercise 2.5.3.** Given a DFA M, construct a new DFA M' with the same alphabet of input symbols  $\Sigma_M$  and with the property that for all  $u \in \Sigma_M^*$ , u is accepted by M' iff u is not accepted by M.

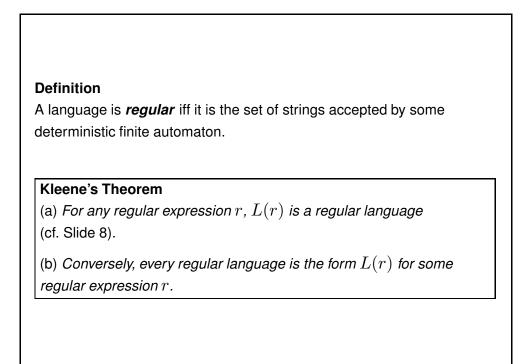
**Exercise 2.5.4.** Given two DFAs  $M_1, M_2$  with the same alphabet  $\Sigma$  of input symbols, construct a third such DFA M with the property that  $u \in \Sigma^*$  is accepted by M iff it is accepted by both  $M_1$  and  $M_2$ . [Hint: take the states of M to be ordered pairs  $(q_1, q_2)$  of states with  $q_1 \in States_{M_1}$  and  $q_2 \in States_{M_2}$ .]

Tripos questions2010.2.92009.2.92004.2.1(d)2001.2.1(d)2000.2.1(b)1998.2.1(s)1995.2.19

## 2 FINITE STATE MACHINES

# 3 Regular Languages, I

Slide 19 defines the notion of a *regular language*, which is a set of strings of the form L(M) for some DFA M (cf. Slides 11 and 14). The slide also gives the statement of Kleene's Theorem, which connects regular languages with the notion of matching strings to regular expressions introduced in Section 1: the collection of regular languages coincides with the collection of languages determined by matching strings with regular expressions. The aim of this section is to prove part (a) of Kleene's Theorem. We will tackle part (b) in Section 4.



Slide 19

# 3.1 Finite automata from regular expressions

Given a regular expression r, over an alphabet  $\Sigma$  say, we wish to construct a DFA M with alphabet of input symbols  $\Sigma$  and with the property that for each  $u \in \Sigma^*$ , u matches r iff u is accepted by M—so that L(r) = L(M).

Note that by the Theorem on Slide 18 it is enough to construct an NFA<sup> $\varepsilon$ </sup> N with the property L(N) = L(r). For then we can apply the subset construction to N to obtain a DFA M = PN with L(M) = L(PN) = L(N) = L(r). Working with finite automata that are non-deterministic and have  $\varepsilon$ -transitions simplifies the construction of a suitable finite automaton from r.

Let us fix on a particular alphabet  $\Sigma$  and from now on only consider finite automata whose set of input symbols is  $\Sigma$ . The construction of an NFA<sup> $\varepsilon$ </sup> for each regular expression rover  $\Sigma$  proceeds by recursion on the syntactic structure of the regular expression, as follows.

- (i) For each atomic form of regular expression,  $a \ (a \in \Sigma)$ ,  $\varepsilon$ , and  $\emptyset$ , we give an NFA<sup> $\varepsilon$ </sup> accepting just the strings matching that regular expression.
- (ii) Given any NFA<sup> $\varepsilon$ </sup>s  $M_1$  and  $M_2$ , we construct a new NFA<sup> $\varepsilon$ </sup>,  $Union(M_1, M_2)$  with the property

$$L(Union(M_1, M_2)) = \{u \mid u \in L(M_1) \text{ or } u \in L(M_2)\}.$$

Thus  $L(r_1|r_2) = L(Union(M_1, M_2))$  when  $L(r_1) = L(M_1)$  and  $L(r_2) = L(M_2)$ .

(iii) Given any NFA<sup> $\varepsilon$ </sup>s  $M_1$  and  $M_2$ , we construct a new NFA<sup> $\varepsilon$ </sup>,  $Concat(M_1, M_2)$  with the property

$$L(Concat(M_1, M_2)) = \{u_1 u_2 \mid u_1 \in L(M_1) \text{ and } u_2 \in L(M_2)\}.$$

Thus 
$$L(r_1r_2) = L(Concat(M_1, M_2))$$
 when  $L(r_1) = L(M_1)$  and  $L(r_2) = L(M_2)$ .

(iv) Given any NFA<sup> $\varepsilon$ </sup> M, we construct a new NFA<sup> $\varepsilon$ </sup>, Star(M) with the property

$$L(Star(M)) = \{u_1 u_2 \dots u_n \mid n \ge 0 \text{ and each } u_i \in L(M)\}.$$

Thus 
$$L(r^*) = L(Star(M))$$
 when  $L(r) = L(M)$ .

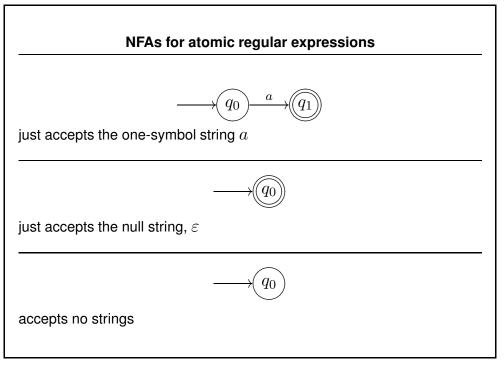
Thus starting with step (i) and applying the constructions in steps (ii)–(iv) over and over again, we eventually build NFA<sup> $\varepsilon$ </sup>s with the required property for every regular expression r.

Put more formally, one can prove the statement

for all  $n \ge 0$ , and for all regular expressions of size  $\le n$ , there exists an NFA<sup> $\varepsilon$ </sup> M such that L(r) = L(M)

by mathematical induction on n, using step (i) for the base case and steps (ii)–(iv) for the induction steps. Here we can take the *size* of a regular expression to be the number of occurrences of union (-|-), concatenation (--), or star  $(-^*)$  in it.

**Step (i)** Slide 20 gives NFAs whose languages of accepted strings are respectively  $L(a) = \{a\}$  (any  $a \in \Sigma$ ),  $L(\varepsilon) = \{\varepsilon\}$ , and  $L(\emptyset) = \emptyset$ .

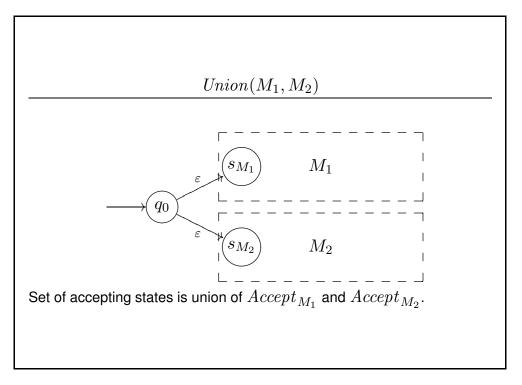


Slide 20

Step (ii) Given NFA<sup> $\varepsilon$ </sup>s  $M_1$  and  $M_2$ , the construction of  $Union(M_1, M_2)$  is pictured on Slide 21. First, renaming states if necessary, we assume that  $States_{M_1}$  and  $States_{M_2}$  are disjoint. Then the states of  $Union(M_1, M_2)$  are all the states in either  $M_1$  or  $M_2$ , together with a new state, called  $q_0$  say. The start state of  $Union(M_1, M_2)$  is this  $q_0$  and its accepting states are all the states that are accepting in either  $M_1$  or  $M_2$ . Finally, the transitions of  $Union(M_1, M_2)$  are given by all those in either  $M_1$  or  $M_2$ , together with two new  $\varepsilon$ transitions out of  $q_0$  to the start states of  $M_1$  and  $M_2$ .

Thus if  $u \in L(M_1)$ , i.e. if we have  $s_{M_1} \stackrel{u}{\Rightarrow} q_1$  for some  $q_1 \in Accept_{M_1}$ , then we get  $q_0 \stackrel{\varepsilon}{\Rightarrow} s_{M_1} \stackrel{u}{\Rightarrow} q_1$  showing that  $u \in L(Union(M_1, M_2))$ . Similarly for  $M_2$ . So  $L(Union(M_1, M_2))$  contains the union of  $L(M_1)$  and  $L(M_2)$ . Conversely if u is accepted by  $Union(M_1, M_2)$ , there is a transition sequence  $q_0 \stackrel{u}{\Rightarrow} q$  with  $q \in Accept_{M_1}$  or  $q \in Accept_{M_2}$ . Clearly, in either case this transition sequence has to begin with one or other of the  $\varepsilon$ -transitions from  $q_0$ , and thereafter we get a transition sequence entirely in one or other of  $M_1$  or  $M_2$  finishing in an acceptable state for that one. So if  $u \in L(Union(M_1, M_2))$ , then either  $u \in L(M_1)$  or  $u \in L(M_2)$ . So we do indeed have

$$L(Union(M_1, M_2)) = \{u \mid u \in L(M_1) \text{ or } u \in L(M_2)\}.$$



Slide 21

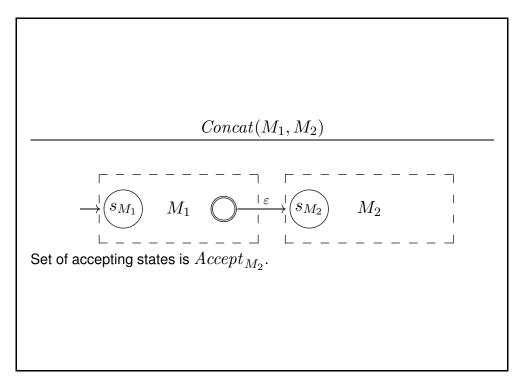
Step (iii) Given NFA<sup> $\varepsilon$ </sup>s  $M_1$  and  $M_2$ , the construction of  $Concat(M_1, M_2)$  is pictured on Slide 22. First, renaming states if necessary, we assume that  $States_{M_1}$  and  $States_{M_2}$  are disjoint. Then the states of  $Concat(M_1, M_2)$  are all the states in either  $M_1$  or  $M_2$ . The start state of  $Concat(M_1, M_2)$  is the start state of  $M_1$ . The accepting states of  $Concat(M_1, M_2)$ are the accepting states of  $M_2$ . Finally, the transitions of  $Concat(M_1, M_2)$  are given by all those in either  $M_1$  or  $M_2$ , together with new  $\varepsilon$ -transitions from each accepting state of  $M_1$  to the start state of  $M_2$  (only one such new transition is shown in the picture).

Thus if  $u_1 \in L(M_1)$  and  $u_2 \in L(M_2)$ , there are transition sequences  $s_{M_1} \stackrel{u_1}{\Rightarrow} q_1$  in  $M_1$ with  $q_1 \in Accept_{M_1}$ , and  $s_{M_2} \stackrel{u_2}{\Rightarrow} q_2$  in  $M_2$  with  $q_2 \in Accept_{M_2}$ . These combine to yield

$$s_{M_1} \stackrel{u_1}{\Rightarrow} q_1 \stackrel{\varepsilon}{\rightarrow} s_{M_2} \stackrel{u_2}{\Rightarrow} q_2$$

in  $Concat(M_1, M_2)$  witnessing the fact that  $u_1u_2$  is accepted by  $Concat(M_1, M_2)$ . Conversely, it is not hard to see that every  $v \in L(Concat(M_1, M_2))$  is of this form. For any transition sequence witnessing the fact that v is accepted starts out in the states of  $M_1$  but finishes in the disjoint set of states of  $M_2$ . At some point in the sequence one of the new  $\varepsilon$ -transitions occurs to get from  $M_1$  to  $M_2$  and thus we can split v as  $v = u_1u_2$  with  $u_1$  accepted by  $M_1$  and  $u_2$  accepted by  $M_2$ . So we do indeed have

$$L(Concat(M_1, M_2)) = \{u_1u_2 \mid u_1 \in L(M_1) \text{ and } u_2 \in L(M_2)\}$$

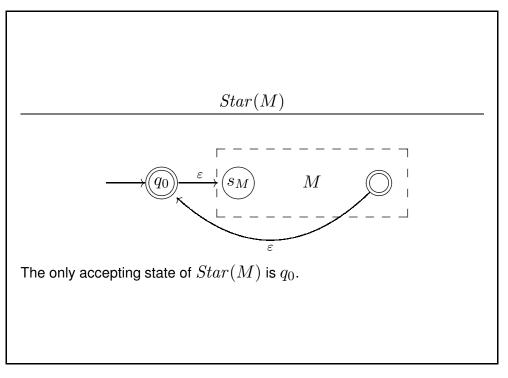


Slide 22

Step (iv) Given an NFA<sup> $\varepsilon$ </sup> M, the construction of Star(M) is pictured on Slide 23. The states of Star(M) are all those of M together with a new state, called  $q_0$  say. The start state of Star(M) is  $q_0$  and this is also the only accepting state of Star(M). Finally, the transitions of Star(M) are all those of M together with new  $\varepsilon$ -transitions from  $q_0$  to the start state of M and from each accepting state of M to  $q_0$  (only one of this latter kind of transition is shown in the picture).

Clearly, Star(M) accepts  $\varepsilon$  (since its start state is accepting) and any concatenation of one or more strings accepted by M. Conversely, if v is accepted by Star(M), the occurrences of  $q_0$  in a transition sequence witnessing this fact allow us to split v into the concatenation of zero or more strings, each of which is accepted by M. So we do indeed have

$$L(Star(M)) = \{u_1 u_2 \dots u_n \mid n \ge 0 \text{ and each } u_i \in L(M)\}$$



Slide 23

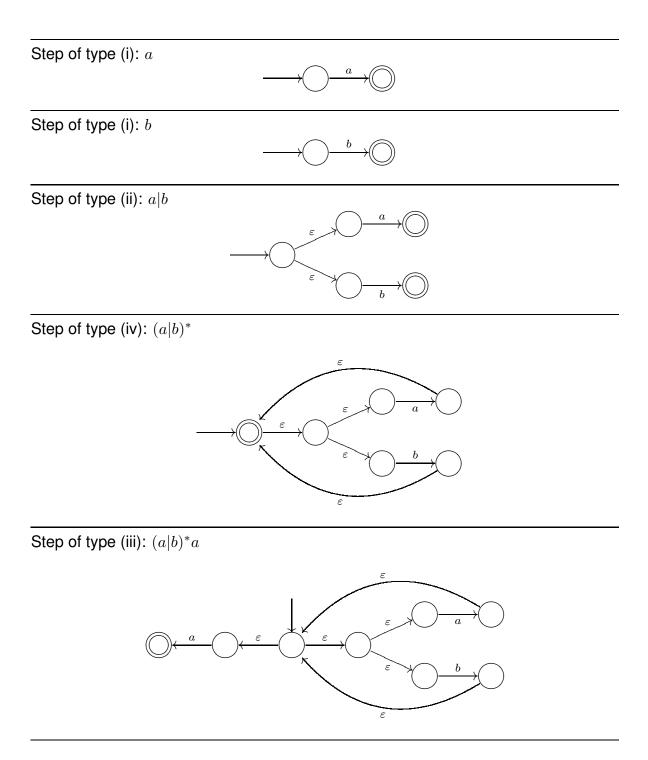
This completes the proof of part (a) of Kleene's Theorem (Slide 19). Figure 1 shows how the step-by-step construction applies in the case of the regular expression  $(a|b)^*a$  to produce an NFA<sup> $\varepsilon$ </sup> M satisfying  $L(M) = L((a|b)^*a)$ . Of course an automaton with fewer states and  $\varepsilon$ -transitions doing the same job can be crafted by hand. The point of the construction is that it provides an automatic way of producing automata for any given regular expression.

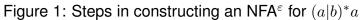
# 3.2 Decidability of matching

The proof of part (a) of Kleene's Theorem provides us with a positive answer to question (a) on Slide 9. In other words, it provides a method that, given any string u and regular expression r, decides whether or not u matches r. The method is:

- construct a DFA M satisfying L(M) = L(r);
- beginning in M's start state, carry out the sequence of transitions in M corresponding to the string u, reaching some state q of M (because M is deterministic, there is a unique such transition sequence);
- check whether q is accepting or not: if it is, then  $u \in L(M) = L(r)$ , so u matches r; otherwise  $u \notin L(M) = L(r)$ , so u does not match r.

*Note.* The subset construction used to convert the NFA<sup> $\varepsilon$ </sup> resulting from steps (i)–(iv) of Section 3.1 to a DFA produces an exponential blow-up of the number of states. (*PM* has





 $2^n$  states if M has n.) This makes the method described above very inefficient. (Much more efficient algorithms exist.)

# 3.3 Exercises

**Exercise 3.3.1.** Why can't the automaton Star(M) required in step (iv) of Section 3.1 be constructed simply by taking M, making its start state the only accepting state and adding new  $\varepsilon$ -transitions back from each old accepting state to its start state?

**Exercise 3.3.2.** Work through the steps in Section 3.1 to construct an NFA<sup> $\varepsilon$ </sup> M satisfying  $L(M) = L((\varepsilon|b)^*aab^*)$ . Do the same for some other regular expressions.

**Exercise 3.3.3.** Show that any finite set of strings is a regular language.

# 4 Regular Languages, II

The aim of this section is to prove part (b) of Kleene's Theorem (Slide 19).

# 4.1 Regular expressions from finite automata

Given any DFA M, we have to find a regular expression r (over the alphabet of input symbols of M) satisfying L(r) = L(M). In fact we do something more general than this, as described in the Lemma on Slide 24.<sup>1</sup> Note that if we can find such regular expressions  $r_{q,q'}^Q$  for any choice of Q, q, and q', then the problem is solved. For taking Q to be the whole of  $States_M$ and q to be the start state, s say, then by definition of  $r_{s,q'}^Q$ , a string u matches this regular expression iff there is a transition sequence  $s \xrightarrow{u_{s}^*} q'$  in M. As q' ranges over the finitely many accepting states,  $q_1, \ldots, q_k$  say, then we match exactly all the strings accepted by M. In other words the regular expression  $r_{s,q_1}^Q | \cdots | r_{s,q_k}^Q$  has the property we want for part (b) of Kleene's Theorem. (In case k = 0, i.e. there are *no* accepting states in M, then L(M) is empty and so we can use the regular expression  $\emptyset$ .)

 $\begin{array}{l} \mbox{Lemma Given an NFA } M, \mbox{ for each subset } Q \subseteq States_M \mbox{ and each } pair of states } q, q' \in States_M, \mbox{ there is a regular expression } r_{q,q'}^Q \mbox{ satisfying} \\ L(r_{q,q'}^Q) = \{ u \in (\Sigma_M)^* \mid \ q \xrightarrow{u_*} q' \mbox{ in } M \mbox{ with all intermediate states of the sequence } \\ mediate states of the sequence \\ n \ Q \}. \end{array} \\ \end{array} \\ \begin{array}{l} \mbox{Hence } L(M) = L(r), \mbox{ where } r = r_1 | \cdots | r_k \mbox{ and } k \\ = \mbox{ number of accepting states, } \\ r_i = r_{s,q_i}^Q \mbox{ with } Q = States_M, \\ s = \mbox{ start state, } \\ q_i = i \mbox{ th accepting state.} \\ \mbox{ (In case } k = 0, \mbox{ take } r \mbox{ to be the regular expression } \emptyset.) \end{array}$ 

#### Slide 24

*Proof of the Lemma on Slide* 24. The regular expression  $r_{q,q'}^Q$  can be constructed by induction on the number of elements in the subset Q.

<sup>&</sup>lt;sup>1</sup>The lemma works just as well whether M is deterministic or non-deterministic; it also works for NFA<sup> $\varepsilon$ </sup>s, provided we replace  $\xrightarrow{u}$  by  $\xrightarrow{u}$  (cf. Slide 16).

**Base case,** Q is empty. In this case, for each pair of states q, q', we are looking for a regular expression to describe the set of strings

$$\{u \mid q \xrightarrow{u^*} q' \text{ with } no \text{ intermediate states}\}.$$

So each element of this set is either a single input symbol a (if  $q \xrightarrow{a} q'$  holds in M) or possibly  $\varepsilon$ , in case q = q'. If there are no input symbols that take us from q to q' in M, we can simply take

$$r_{q,q'}^{\emptyset} \stackrel{\text{def}}{=} \begin{cases} \emptyset & \text{if } q \neq q' \\ \varepsilon & \text{if } q = q' \end{cases}$$

On the other hand, if there are some such input symbols,  $a_1, \ldots, a_k$  say, we can take

$$r_{q,q'}^{\emptyset} \stackrel{\text{def}}{=} \begin{cases} a_1 | \cdots | a_k & \text{if } q \neq q' \\ a_1 | \cdots | a_k | \varepsilon & \text{if } q = q' \end{cases}$$

**Induction step.** Suppose we have defined the required regular expressions for all subsets of states with n elements. If Q is a subset with n + 1 elements, choose some element  $q_0 \in Q$  and consider the n-element set  $Q \setminus \{q_0\} = \{q \in Q \mid q \neq q_0\}$ . Then for any pair of states  $q, q' \in States_M$ , by inductive hypothesis we have already constructed the regular expressions

$$r_1 \stackrel{\text{def}}{=} r_{q,q'}^{Q \setminus \{q_0\}}, \quad r_2 \stackrel{\text{def}}{=} r_{q,q_0}^{Q \setminus \{q_0\}}, \quad r_3 \stackrel{\text{def}}{=} r_{q_0,q_0}^{Q \setminus \{q_0\}}, \quad \text{and} \quad r_4 \stackrel{\text{def}}{=} r_{q_0,q'}^{Q \setminus \{q_0\}}$$

Consider the regular expression

$$r \stackrel{\text{def}}{=} r_1 | r_2(r_3)^* r_4.$$

Clearly every string matching r is in the set

 $\{u \mid q \xrightarrow{u_*} q' \text{ with all intermediate states in this sequence in } Q\}.$ 

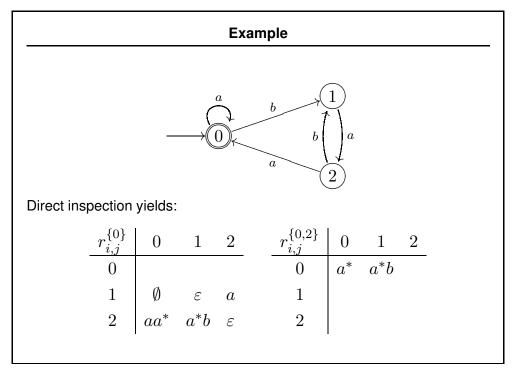
Conversely, if u is in this set, consider the number of times the sequence of transitions  $q \xrightarrow{u} q'$  passes through state  $q_0$ . If this number is zero then  $u \in L(r_1)$  (by definition of  $r_1$ ). Otherwise this number is  $k \ge 1$  and the sequence splits into k + 1 pieces: the first piece is in  $L(r_2)$  (as the sequence goes from q to the first occurrence of  $q_0$ ), the next k - 1 pieces are in  $L(r_3)$  (as the sequence goes from one occurrence of  $q_0$  to the next), and the last piece is in  $L(r_4)$  (as the sequence goes from the last occurrence of  $q_0$  to q'). So in this case u is in  $L(r_2(r_3)^*r_4)$ . So in either case u is in L(r). So to complete the induction step we can define  $r_{q,q'}^Q$  to be this regular expression  $r = r_1 | r_2(r_3)^* r_4$ .

# 4.2 An example

Perhaps an example will help to understand the rather clever argument in Section 4.1. The example will also demonstrate that we do not have to pursue the inductive construction of the regular expression to the bitter end (the base case  $Q = \emptyset$ ): often it is possible to find some of the regular expressions  $r_{a,a'}^Q$  one needs by *ad hoc* arguments.

#### 4.2 An example

Note also that at the inductive steps in the construction of a regular expression for M we are free to choose which state  $q_0$  to remove from the current state set Q. A good rule of thumb is: choose a state that disconnects the automaton as much as possible.





As an example, consider the NFA shown on Slide 25. Since the start state is 0 and this is also the only accepting state, the language of accepted strings is that determined by the regular expression  $r_{0,0}^{\{0,1,2\}}$ . Choosing to remove state 1 from the state set, we have

(3) 
$$L(r_{0,0}^{\{0,1,2\}}) = L(r_{0,0}^{\{0,2\}} | r_{0,1}^{\{0,2\}} (r_{1,1}^{\{0,2\}})^* r_{1,0}^{\{0,2\}}).$$

Direct inspection shows that  $L(r_{0,0}^{\{0,2\}}) = L(a^*)$  and  $L(r_{0,1}^{\{0,2\}}) = L(a^*b)$ . To calculate  $L(r_{1,1}^{\{0,2\}})$ , and  $L(r_{1,0}^{\{0,2\}})$ , we choose to remove state 2:

$$\begin{split} L(r_{1,1}^{\{0,2\}}) &= L(r_{1,1}^{\{0\}} | r_{1,2}^{\{0\}} (r_{2,2}^{\{0\}})^* r_{2,1}^{\{0\}}) \\ L(r_{1,0}^{\{0,2\}}) &= L(r_{1,0}^{\{0\}} | r_{1,2}^{\{0\}} (r_{2,2}^{\{0\}})^* r_{2,0}^{\{0\}}). \end{split}$$

These regular expressions can all be determined by inspection, as shown on Slide 25. Thus

$$L(r_{1,1}^{\{0,2\}}) = L(\varepsilon | a(\varepsilon)^*(a^*b))$$

and it's not hard to see that this is equal to  $L(\varepsilon | aa^*b)$ ; and

$$L(r_{1,0}^{\{0,2\}}) = L(\emptyset | a(\varepsilon)^* (aa^*))$$

which is equal to  $L(aaa^*)$ . Substituting all these values into (3), we get

$$L(r_{0,0}^{\{0,1,2\}}) = L(a^*|a^*b(\varepsilon|aa^*b)^*aaa^*).$$

So  $a^*|a^*b(\varepsilon|aa^*b)^*aaa^*$  is a regular expression whose matching strings comprise the language accepted by the NFA on Slide 25. (Clearly, one could simplify this to a smaller, but equivalent regular expression (in the sense of Slide 8), but we do not bother to do so.)

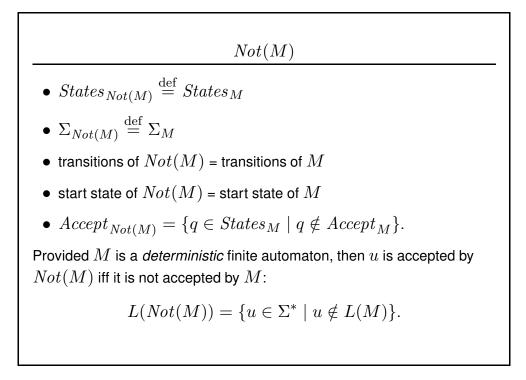
## 4.3 Complement and intersection of regular languages

We saw in Section 3.2 that part (a) of Kleene's Theorem allows us to answer question (a) on Slide 9. Now that we have proved the other half of the theorem, we can say more about question (b) on that slide.

**Complementation** Recall that on page 8 we mentioned that for each regular expression r over an alphabet  $\Sigma$ , we can find a regular expression  $\sim(r)$  that determines the complement of the language determined by r:

$$L(\sim(r)) = \{ u \in \Sigma^* \mid u \notin L(r) \}.$$

As we now show, this is a consequence of Kleene's Theorem.



**Lemma 4.3.1.** If L is a regular language over alphabet  $\Sigma$ , then its complement  $\{u \in \Sigma^* \mid u \notin L\}$  is also regular.

*Proof.* Since L is regular, by definition there is a DFA M such that L = L(M). Let Not(M) be the DFA constructed from M as indicated on Slide 26. Then  $\{u \in \Sigma^* \mid u \notin L\}$  is the set of strings accepted by Not(M) and hence is regular.

Given a regular expression r, by part (a) of Kleene's Theorem there is a DFA M such that L(r) = L(M). Then by part (b) of the theorem applied to the DFA Not(M), we can find a regular expression  $\sim(r)$  so that  $L(\sim(r)) = L(Not(M))$ . Since

$$L(Not(M)) = \{ u \in \Sigma^* \mid u \notin L(M) \} = \{ u \in \Sigma^* \mid u \notin L(r) \},\$$

this  $\sim(r)$  is the regular expression we need for the complement of r.

*Note.* The construction given on Slide 26 can be applied to a finite automaton M whether or not it is deterministic. However, for L(Not(M)) to equal  $\{u \in \Sigma^* \mid u \notin L(M)\}$  we need M to be deterministic. See Exercise 4.4.2.

**Intersection** As another example of the power of Kleene's Theorem, given regular expressions  $r_1$  and  $r_2$  we can show the existence of a regular expression  $(r_1\&r_2)$  with the property:

u matches  $(r_1\&r_2)$  iff u matches  $r_1$  and u matches  $r_2$ .

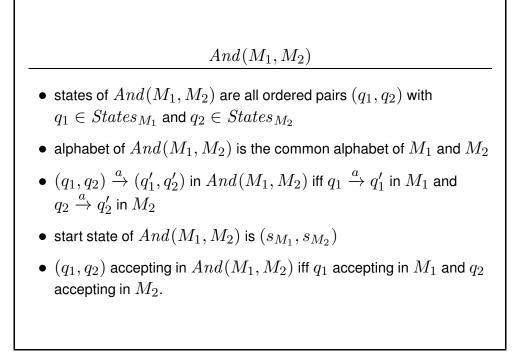
This can be deduced from the following lemma.

**Lemma 4.3.2.** If  $L_1$  and  $L_2$  are a regular languages over an alphabet  $\Sigma$ , then their intersection

$$L_1 \cap L_2 \stackrel{\text{def}}{=} \{ u \in \Sigma^* \mid u \in L_1 \text{ and } u \in L_2 \}$$

is also regular.

*Proof.* Since  $L_1$  and  $L_2$  are regular languages, there are DFA  $M_1$  and  $M_2$  such that  $L_i = L(M_i)$  (i = 1, 2). Let  $And(M_1, M_2)$  be the DFA constructed from  $M_1$  and  $M_2$  as on Slide 27. It is not hard to see that  $And(M_1, M_2)$  has the property that any  $u \in \Sigma^*$  is accepted by  $And(M_1, M_2)$  iff it is accepted by both  $M_1$  and  $M_2$ . Thus  $L_1 \cap L_2 = L(And(M_1, M_2))$  is a regular language.



#### Slide 27

Thus given regular expressions  $r_1$  and  $r_2$ , by part (a) of Kleene's Theorem we can find DFA  $M_1$  and  $M_2$  with  $L(r_i) = L(M_i)$  (i = 1, 2). Then by part (b) of the theorem we can find a regular expression  $r_1\&r_2$  so that  $L(r_1\&r_2) = L(And(M_1, M_2))$ . Thus u matches  $r_1\&r_2$  iff  $And(M_1, M_2)$  accepts u, iff both  $M_1$  and  $M_2$  accept u, iff u matches both  $r_1$  and  $r_2$ , as required.

### 4.4 Exercises

**Exercise 4.4.1.** Use the construction in Section 4.1 to find a regular expression for the DFA M whose state set is  $\{0, 1, 2\}$ , whose start state is 0, whose only accepting state is 2, whose alphabet of input symbols is  $\{a, b\}$ , and whose next-state function is given by the following table.

$$\delta_M: egin{array}{cccc} a & b \ 0 & 1 & 2 \ 1 & 2 & 1 \ 2 & 2 & 1 \ \end{array}$$

**Exercise 4.4.2.** The construction  $M \mapsto Not(M)$  given on Slide 26 applies to both DFA and NFA; but for L(Not(M)) to be the complement of L(M) we need M to be deterministic. Give an example of an alphabet  $\Sigma$  and a NFA M with set of input symbols  $\Sigma$ , such that  $\{u \in \Sigma^* \mid u \notin L(M)\}$  is not the same set as L(Not(M)).

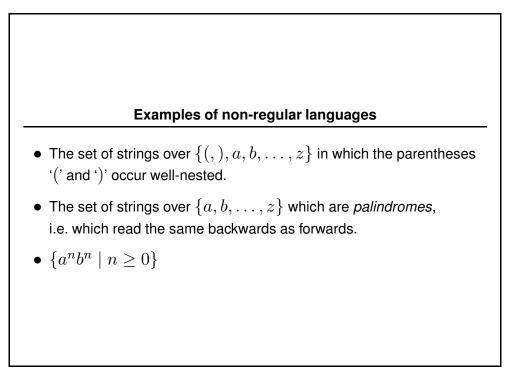
**Exercise 4.4.3.** Let  $r = (a|b)^*ab(a|b)^*$ . Find a complement for r over the alphabet  $\Sigma = \{a, b\}$ , i.e. a regular expressions  $\sim(r)$  over the alphabet  $\Sigma$  satisfying  $L(\sim(r)) = \{u \in \Sigma^* \mid u \notin L(r)\}$ .

**Tripos questions** 2003.2.9 2000.2.7 1995.2.20

### 4 REGULAR LANGUAGES, II

# 5 The Pumping Lemma

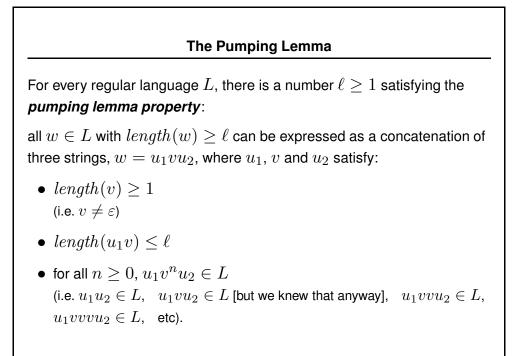
In the context of programming languages, a typical example of a regular language (Slide 19) is the set of all strings of characters which are well-formed *tokens* (basic keywords, identifiers, etc) in a particular programming language, Java say. By contrast, the set of all strings which represent well-formed Java *programs* is a typical example of a language that is not regular. Slide 28 gives some simpler examples of non-regular languages. For example, there is no way to use a search based on matching a regular expression to find all the palindromes in a piece of text (although of course there are other kinds of algorithm for doing this).



#### Slide 28

The intuitive reason why the languages listed on Slide 28 are not regular is that a machine for recognising whether or not any given string is in the language would need *infinitely* many different states (whereas a characteristic feature of the machines we have been using is that they have only *finitely* many states). For example, to recognise that a string is of the form  $a^n b^n$  one would need to remember how many as had been seen before the first b is encountered, requiring countably many states of the form 'just\_seen\_n\_as'. This section make this intuitive argument rigorous and describes a useful way of showing that languages such as these are not regular.

The fact that a finite automaton does only have finitely many states means that as we look at longer and longer strings that it accepts, we see a certain kind of repetition—the *pumping lemma property* given on Slide 29.





## 5.1 Proving the Pumping Lemma

Since L is regular, it is equal to the set L(M) of strings accepted by some DFA M. Then we can take the number  $\ell$  mentioned on Slide 29 to be the number of states in M. For suppose  $w = a_1 a_2 \dots a_n$  with  $n \ge \ell$ . If  $w \in L(M)$ , then there is a transition sequence as shown at the top of Slide 30. Then w can be split into three pieces as shown on that slide. Note that by choice of i and j,  $length(v) = j - i \ge 1$  and  $length(u_1v) = j \le \ell$ . So it just remains to check that  $u_1v^nu_2 \in L$  for all  $n \ge 0$ . As shown on the lower half of Slide 30, the string v takes the machine M from state  $q_i$  back to the same state (since  $q_i = q_j$ ). So for any n,  $u_1v^nu_2$  takes us from the initial state  $s_M = q_o$  to  $q_i$ , then n times round the loop from  $q_i$  to itself, and then from  $q_i$  to  $q_n \in Accept_M$ . Therefore for any  $n \ge 0$ ,  $u_1v^nu_2$  is accepted by M, i.e.  $u_1v^nu_2 \in L$ .

*Note.* In the above construction it is perfectly possible that i = 0, in which case  $u_1$  is the null-string,  $\varepsilon$ .

If  $n \ge \ell =$  number of states of M, then in  $s_{M} = \underbrace{q_{0} \xrightarrow{a_{1}} q_{1} \xrightarrow{a_{2}} q_{2} \cdots \xrightarrow{a_{\ell}} q_{\ell}}_{\ell+1 \text{ states}} \cdots \xrightarrow{a_{n}} q_{n} \in Accept_{M}$   $q_{0}, \dots, q_{\ell} \text{ can't all be distinct states. So } q_{i} = q_{j} \text{ for some}$   $0 \le i < j \le \ell. \text{ So the above transition sequence looks like}$   $s_{M} = q_{0} \xrightarrow{u_{1}*} q_{i} = a_{j} \xrightarrow{u_{2}*} q_{n} \in Accept_{M}$ where  $u_{1} \stackrel{\text{def}}{=} a_{1} \dots a_{i} \qquad v \stackrel{\text{def}}{=} a_{i+1} \dots a_{j} \qquad u_{2} \stackrel{\text{def}}{=} a_{j+1} \dots a_{n}.$ 

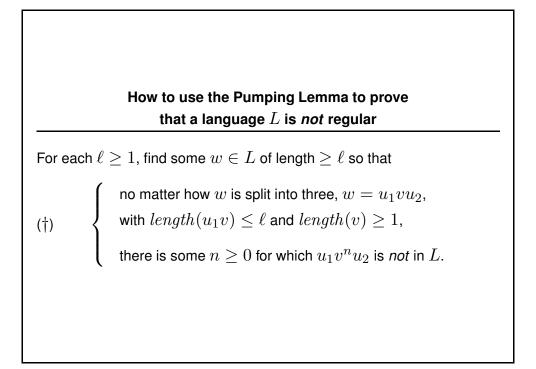
Slide 30

**Remark 5.1.1.** One consequence of the pumping lemma property of L and  $\ell$  is that if there is any string w in L of length  $\geq \ell$ , then L contains arbitrarily long strings. (We just 'pump up' w by increasing n.)

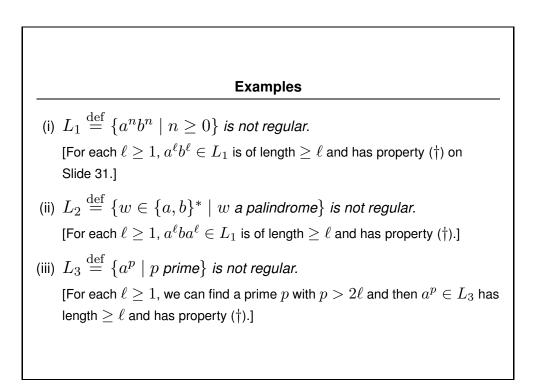
If you did Exercise 3.3.3, you will know that if L is a *finite* set of strings then it is regular. In this case, what is the number  $\ell$  with the property on Slide 29? The answer is that we can take any  $\ell$  strictly greater than the length of any string in the finite set L. Then the Pumping Lemma property is trivially satisfied because there are no  $w \in L$  with  $length(w) \ge \ell$  for which we have to check the condition!

## 5.2 Using the Pumping Lemma

The Pumping Lemma (Slide 5.1) says that every regular language has a certain property namely that there exists a number  $\ell$  with the pumping lemma property. So to show that a language L is *not* regular, it suffices to show that no  $\ell \ge 1$  possesses the pumping lemma property for the language L. Because the pumping lemma property involves quite a complicated alternation of quantifiers, it will help to spell out explicitly what is its negation. This is done on Slide 31. Slide 32 gives some examples.



Slide 31



*Proof of the examples on Slide* 32. We use the method on Slide 31.

(i) For any  $\ell \ge 1$ , consider the string  $w = a^{\ell}b^{\ell}$ . It is in  $L_1$  and has length  $\ge \ell$ . We show that property (†) holds for this w. For suppose  $w = a^{\ell}b^{\ell}$  is split as  $w = u_1vu_2$  with  $length(u_1v) \le \ell$  and  $length(v) \ge 1$ . Then  $u_1v$  must consist entirely of as, so  $u_1 = a^r$ and  $v = a^s$  say, and hence  $u_2 = a^{\ell - r - s}b^{\ell}$ . Then the case n = 0 of  $u_1v^nu_2$  is not in  $L_1$  since

$$u_1 v^0 u_2 = u_1 u_2 = a^r (a^{\ell - r - s} b^{\ell}) = a^{\ell - s} b^{\ell}$$

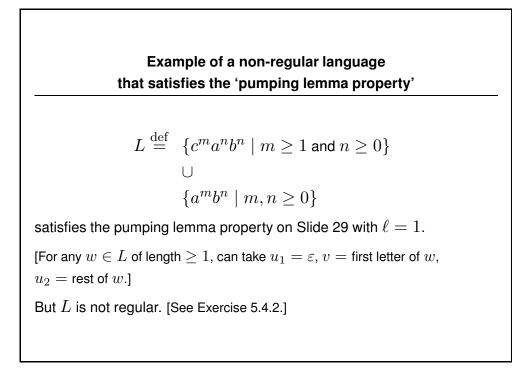
and  $a^{\ell-s}b^{\ell} \notin L_1$  because  $\ell - s \neq \ell$  (since  $s = length(v) \ge 1$ ).

- (ii) The argument is very similar to that for example (i), but starting with the palindrome  $w = a^{\ell}ba^{\ell}$ . Once again, the n = 0 of  $u_1v^nu_2$  yields a string  $u_1u_2 = a^{\ell-s}ba^{\ell}$  which is not a palindrome (because  $\ell s \neq \ell$ ).
- (iii) Given  $\ell \ge 1$ , since there are infinitely many primes p, we can certainly find one satisfying  $p > 2\ell$ . I claim that  $w = a^p$  has property (†). For suppose  $w = a^p$  is split as  $w = u_1 v u_2$  with  $length(u_1v) \le \ell$  and  $length(v) \ge 1$ . Letting  $r \stackrel{\text{def}}{=} length(u_1)$  and  $s \stackrel{\text{def}}{=} length(v)$ , so that  $length(u_2) = p r s$ , we have

$$u_1 v^{p-s} u_2 = a^r a^{s(p-s)} a^{p-r-s} = a^{sp-s^2+p-s} = a^{(s+1)(p-s)}.$$

Now (s+1)(p-s) is not prime, because s+1 > 1 (since  $s = length(v) \ge 1$ ) and  $p-s > 2\ell - \ell = \ell \ge 1$  (since  $p > 2\ell$  by choice, and  $s \le r+s = length(u_1v) \le \ell$ ). Therefore  $u_1v^nu_2 \notin L_3$  when n = p-s.

**Remark 5.2.1.** Unfortunately, the method on Slide 31 can't cope with every non-regular language. This is because the pumping lemma property is a necessary, but not a sufficient condition for a language to be regular. In other words there do exist languages L for which a number  $\ell \ge 1$  can be found satisfying the pumping lemma property on Slide 29, but which nonetheless, are not regular. Slide 33 gives an example of such an L.



#### Slide 33

## 5.3 Decidability of language equivalence

The proof of the Pumping Lemma provides us with a positive answer to question (c) on Slide 9. In other words, it provides a method that, given any two regular expressions  $r_1$  and  $r_2$  (over the same alphabet  $\Sigma$ ) decides whether or not the languages they determine are equal,  $L(r_1) = L(r_2)$ .

First note that this problem can be reduced to *deciding whether or not the set of* strings accepted by any given DFA is empty. For  $L(r_1) = L(r_2)$  iff  $L(r_1) \subseteq L(r_2)$  and  $L(r_2) \subseteq L(r_1)$ . Using the results about complementation and intersection in Section 4.3, we can reduce the question of whether or not  $L(r_1) \subseteq L(r_2)$  to the question of whether or not  $L(r_1\&(\sim r_2)) = \emptyset$ , since

$$L(r_1) \subseteq L(r_2)$$
 iff  $L(r_1) \cap \{u \in \Sigma^* \mid u \notin L(r_2)\} = \emptyset$ .

By Kleene's theorem, given  $r_1$  and  $r_2$  we can first construct regular expressions  $r_1\&(\sim r_2)$ and  $r_2\&(\sim r_1)$ , then construct DFAs  $M_1$  and  $M_2$  such that  $L(M_1) = L(r_1\&(\sim r_2))$  and  $L(M_2) = L(r_2\&(\sim r_1))$ . Then  $r_1$  and  $r_2$  are equivalent iff the languages accepted by  $M_1$ and by  $M_2$  are both empty.

The fact that, given any DFA M, one can decide whether or not  $L(M) = \emptyset$  follows from the Lemma on Slide 34. For then, to check whether or not L(M) is empty, we just have to check whether or not any of the finitely many strings of length less than the number of states of M is accepted by M. **Lemma** If a DFA M accepts any string at all, it accepts one whose length is less than the number of states in M.

*Proof.* Suppose M has  $\ell$  states (so  $\ell \ge 1$ ). If L(M) is not empty, then we can find an element of it *of shortest length*,  $a_1a_2 \ldots a_n$  say (where  $n \ge 0$ ). Thus there is a transition sequence

$$s_M = q_0 \xrightarrow{a_1} q_1 \xrightarrow{a_2} q_2 \cdots \xrightarrow{a_n} q_n \in Accept_M.$$

If  $n \geq \ell$ , then not all the n + 1 states in this sequence can be distinct and we can shorten it as on Slide 30. But then we would obtain a strictly shorter string in L(M) contradicting the choice of  $a_1a_2\ldots a_n$ . So we must have  $n < \ell$ .

## 5.4 Exercises

Exercise 5.4.1. Show that the first language mentioned on Slide 28 is not regular.

**Exercise 5.4.2.** Show that there is no DFA M for which L(M) is the language on Slide 33. [Hint: argue by contradiction. If there were such an M, consider the DFA M' with the same states as M, with alphabet of input symbols just consisting of a and b, with transitions all those of M which are labelled by a or b, with start state  $\delta_M(s_M, c)$  (where  $s_M$  is the start state of M), and with the same accepting states as M. Show that the language accepted by M' has to be  $\{a^n b^n \mid n \ge 0\}$  and deduce that no such M can exist.]

**Exercise 5.4.3.** Check the claim made on Slide 33 that the language mentioned there satisfies the pumping lemma property of Slide 29 with  $\ell = 1$ .

**Tripos questions**2011.2.82006.2.82004.2.92002.2.92001.2.71999.2.71998.2.71996.2.1(j)1996.2.81995.2.27

### 5 THE PUMPING LEMMA

# **6** Grammars

We have seen that regular languages can be specified in terms of finite automata that accept or reject strings, and equivalently, in terms of patterns, or regular expressions, which strings are to match. This section briefly introduces an alternative, 'generative' way of specifying languages.

## 6.1 Context-free grammars

Some production rules for 'English' sentences
$\texttt{SENTENCE} \rightarrow \texttt{SUBJECT} \texttt{ VERB OBJECT}$
$\mathtt{SUBJECT}  o \mathtt{ARTICLE} \ \mathtt{NOUNPHRASE}$
$\mathtt{OBJECT}  o \mathtt{ARTICLE} \ \mathtt{NOUNPHRASE}$
$egin{array}{c} { t ARTICLE}  ightarrow { t a} \ { t ARTICLE}  ightarrow { t the} \end{array}$
$ ext{NOUNPHRASE}  o  ext{NOUN}$ NOUNPHRASE  o ADJECTIVE NOUN
$ extsf{ADJECTIVE}  ightarrow  extsf{big}$ $ extsf{ADJECTIVE}  ightarrow  extsf{small}$
$ extsf{NOUN}  o  extsf{cat}$ $ extsf{NOUN}  o  extsf{dog}$
$ extsf{VERB}  ightarrow  extsf{eats}$

### Slide 35

Slide 35 gives an example of a context-free grammar for generating strings over the seven element alphabet

 $\Sigma \stackrel{\text{def}}{=} \{ \texttt{a}, \texttt{big}, \texttt{cat}, \texttt{dog}, \texttt{eats}, \texttt{small}, \texttt{the} \}.$ 

The elements of the alphabet are called *terminals* for reasons that will emerge below. The grammar uses finitely many extra symbols, called *non-terminals*, namely the eight symbols

ADJECTIVE, ARTICLE, NOUN, NOUNPHRASE, OBJECT, SENTENCE, SUBJECT, VERB.

One of these is designated as the *start symbol*. In this case it is SENTENCE (because we are interested in generating sentences). Finally, the context-free grammar contains a finite set of *production* rules, each of which consists of a pair, written  $x \to u$ , where x is one of the non-terminals and u is a string of terminals and non-terminals. In this case there are twelve productions, as shown on the slide.

The idea is that we begin with the start symbol SENTENCE and use the productions to continually replace non-terminal symbols by strings. At successive stages in this process we have a string which may contain both terminals and non-terminals. We choose one of the non-terminals in the string and a production which has that non-terminal as its left-hand side. Replacing the non-terminal by the right-hand side of the production we obtain the next string in the sequence, or *derivation* as it is called. The derivation stops when we obtain a string containing only terminals. The set of strings over  $\Sigma$  that may be obtained in this way from the start symbol is by definition the *language generated the context-free grammar*.

Slide 36

For example, the string

the big cat eats a small dog

is in this language, as witnessed by the derivation on Slide 36, in which we have indicated left-hand sides of production rules by underlining. On the other hand, the string

(4) the dog a

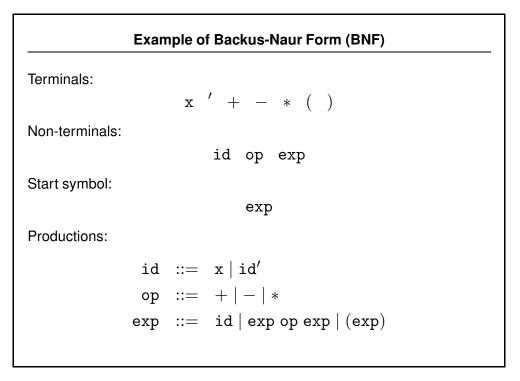
is not in the language, because there is no derivation from SENTENCE to the string. (Why?)

**Remark 6.1.1.** The phrase 'context-free' refers to the fact that in a derivation we are allowed to replace an occurrence of a non-terminal by the right-hand side of a production without regard to the strings that occur on either side of the occurrence (its 'context'). A more general form of grammar (a 'type 0 grammar' in the Chomsky hierarchy—see page 257 of Kozen's

book, for example) has productions of the form  $u \to v$  where u and v are arbitrary strings of terminals and non-terminals. For example a production of the form

a ADJECTIVE cat 
$$ightarrow ext{dog}$$

would allow occurrences of 'ADJECTIVE' that occur between 'a' and 'cat' to be replaced by 'dog', deleting the surrounding symbols at the same time. This kind of production is not permitted in a context-free grammar.



Slide 37

## 6.2 Backus-Naur Form

It is quite likely that the same non-terminal will appear on the left-hand side of several productions in a context-free grammar. Because of this, it is common to use a more compact notation for specifying productions, called **Backus-Naur Form** (BNF), in which all the productions for a given non-terminal are specified together, with the different right-hand sides being separated by the symbol '|'. BNF also tends to use the symbol '::=' rather than ' $\rightarrow$ ' in the notation for productions. An example of a context-free grammar in BNF is given on Slide 37. Written out in full, the context-free grammar on this slide has eight productions,

namely:

 $\begin{array}{c} \texttt{id} \rightarrow \texttt{x} \\ \texttt{id} \rightarrow \texttt{id}' \\ \texttt{op} \rightarrow + \\ \texttt{op} \rightarrow - \\ \texttt{op} \rightarrow + \\ \texttt{exp} \rightarrow \texttt{id} \\ \texttt{exp} \rightarrow \texttt{exp} \texttt{op} \texttt{exp} \\ \texttt{exp} \rightarrow \texttt{(exp)} \end{array}$ 

The language generated by this grammar is supposed to represent certain arithmetic expressions. For example

 $\mathbf{x} + (\mathbf{x}'')$ 

is in the language, but

(6) x + (x)''

is not. (See Exercise 6.5.2.)

A context-free grammar for the language $\{a^nb^n\mid n\geq 0\}$			
Terminals:			
	a $b$		
Non-terminal:			
	Ι		
Start symbol:			
	Ι		
Productions:			
	$I::=\varepsilon\mid aIb$		

Slide 38

## 6.3 Regular grammars

A language L over an alphabet  $\Sigma$  is **context-free** iff L is the set of strings generated by some context-free grammar (with set of terminals  $\Sigma$ ). The context-free grammar on Slide 38 generates the language  $\{a^nb^n \mid n \ge 0\}$ . We saw in Section 5.2 that this is not a regular language. So the class of context-free languages is not the same as the class of regular languages. Nevertheless, as Slide 39 points out, every regular language is context-free. For the grammar defined on that slide clearly has the property that derivations from the start symbol to a string in  $\Sigma^*$  must be of the form of a finite number of productions of the first kind followed by a single production of the second kind, i.e.

$$s_M \to a_1 q_1 \to a_1 a_2 q_2 \to \dots \to a_1 a_2 \dots a_n q_n \to a_1 a_2 \dots a_n$$

where in M the following transition sequence holds

$$s_M \xrightarrow{a_1} q_1 \xrightarrow{a_2} \cdots \xrightarrow{a_n} q_n \in Accept_M$$

Thus a string is in the language generated by the grammar iff it is accepted by M.

Every regular language is context-free				
Given a DFA $M,$ the set ${\cal L}(M)$ of strings accepted by $M$ can be generated by the following context-free grammar:				
set of terminals = $\Sigma_M$				
set of non-terminals = $States_M$				
start symbol = start state of $M$				
productions of two kinds:				
$q  ightarrow aq'$ whenever $q \xrightarrow{a} q'$ in $M$				
$q \to \varepsilon \qquad \qquad \text{whenever } q \in Accept_M$				

**Definition** A context-free grammar is *regular* iff all its productions are of the form

 $X \to uY$ 

or

 $X \to u$ 

where u is a string of terminals and X and Y are non-terminals.

Theorem

- (a) Every language generated by a regular grammar is a regular language (i.e. is the set of strings accepted by some DFA).
- (b) Every regular language can be generated by a regular grammar.

#### Slide 40

It is possible to single out context-free grammars of a special form, called *regular* (or *right linear*), which do generate regular languages. The definition is on Slide 40. Indeed, as the theorem on that slide states, this type of grammar generates *all* possible regular languages.

*Proof of the Theorem on Slide* 40. First note that part (b) of the theorem has already been proved, because the context-free grammar generating L(M) on Slide 39 is a regular grammar (of a special kind).

To prove part (a), given a regular grammar we have to construct a DFA M whose set of accepted strings coincides with the strings generated by the grammar. By the Subset Construction (Theorem on Slide 18), it is enough to construct an NFA<sup> $\varepsilon$ </sup> with this property. This makes the task much easier. The construction is illustrated on Slide 41. We take the states of M to be the non-terminals, augmented by some extra states described below. Of course the alphabet of input symbols of M should be the set of terminal symbols of the grammar. The start state is the start symbol. Finally, the transitions and the accepting states of M are defined as follows.

(i) For each production of the form  $q \to uq'$  with  $length(u) \ge 1$ , say  $u = a_1 a_2 \dots a_n$  with  $n \ge 1$ , we add n-1 fresh states  $q_1, q_2, \dots, q_{n-1}$  to the automaton and transitions

$$q \xrightarrow{a_1} q_1 \xrightarrow{a_2} q_2 \xrightarrow{a_3} \cdots q_{n-1} \xrightarrow{a_n} q'.$$

(ii) For each production of the form  $q \to uq'$  with length(u) = 0, i.e. with  $u = \varepsilon$ , we add an  $\varepsilon$ -transition

$$q \xrightarrow{\varepsilon} q'$$
.

#### 6.3 Regular grammars

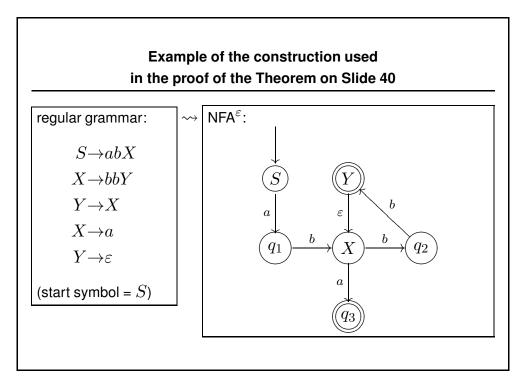
(iii) For each production of the form  $q \to u$  with  $length(u) \ge 1$ , say  $u = a_1 a_2 \dots a_n$  with  $n \ge 1$ , we add n fresh states  $q_1, q_2, q_3, \dots, q_n$  to the automaton and transitions

$$q \xrightarrow{a_1} q_1 \xrightarrow{a_2} q_2 \xrightarrow{a_3} q_3 \cdots \xrightarrow{a_n} q_n.$$

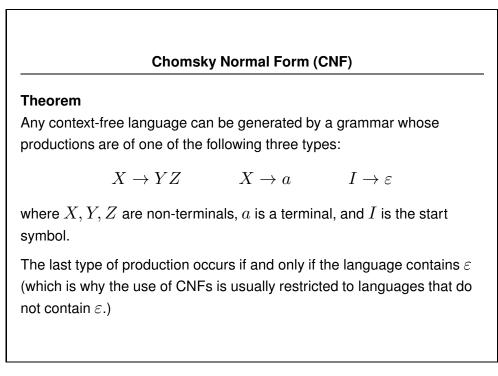
Moreover we make the state  $q_n$  accepting.

(iv) For each production of the form  $q \to u$  with length(u) = 0, i.e. with  $u = \varepsilon$ , we do not add in any new states or transitions, but we do make q an accepting state.

If we have a transition sequence in M of the form  $s_M \stackrel{u}{\Rightarrow} q$  with  $q \in Accept_M$ , we can divide it up into pieces according to where non-terminals occur and then convert each piece into a use of one of the production rules, thereby forming a derivation of u in the grammar. Reversing this process, every derivation of a string of terminals can be converted into a transition sequence in the automaton from the start state to an accepting state. Thus this NFA<sup> $\varepsilon$ </sup> does indeed accept exactly the set of strings generated by the given regular grammar.



Slide 41





## 6.4 Chomsky and Greiback normal forms

The types of production which are allowed in a regular grammar are very special. However, as the results on Slides 42 and 43 show, apparently mild generalizations of them serve to generate *all* context-free grammars. For proofs of these normal form results, see Hopcroft and Ullman  $\S4.5$  and  $\S4.6$ , for example.

**Example 6.4.1.** Here is a context-free grammar in Chomsky normal form for the language  $\{a^nb^n \mid n \ge 0\}$ . The set of terminals is  $\{a, b\}$ , the set of non-terminals is  $\{I, A, B, C\}$ , the start symbol is I and the productions are:

$$I ::= \varepsilon | AB | AC$$
  

$$A ::= a$$
  

$$B ::= b$$
  

$$C ::= IB.$$

## Greibach Normal Form (GNF)

### Theorem

Any context-free language can be generated by a grammar whose productions are of one of the following two types:

 $X \to a U \qquad \qquad I \to \varepsilon$ 

where a is a terminal, U is a (possibly empty) string of non-terminals, and I is the start symbol.

The last type of production occurs if and only if the language contains  $\varepsilon$  (which is why the use of GNFs is usually restricted to languages that do not contain  $\varepsilon$ .)

### Slide 43

## 6.5 Exercises

**Exercise 6.5.1.** Why is the string (4) not in the language generated by the context-free grammar in Section 6.1?

**Exercise 6.5.2.** Give a derivation showing that (5) is in the language generated by the context-free grammar on Slide 37. Prove that (6) is not in that language. [Hint: show that if u is a string of terminals and non-terminals occurring in a derivation of this grammar and that "' occurs in u, then it does so in a substring of the form v', or v'', or v''', etc., where v is either x or id.]

**Exercise 6.5.3.** Give a context-free grammar generating all the palindromes over the alphabet  $\{a, b\}$  (cf. Slide 28).

**Exercise 6.5.4.** Give a context-free grammar generating all the regular expressions over the alphabet  $\{a, b\}$ .

Exercise 6.5.5. Using the construction given in the proof of part (a) of the Theorem on

Slide 40, convert the regular grammar with start symbol  $q_0$  and productions

$$\begin{array}{l} q_0 \rightarrow \varepsilon \\ q_0 \rightarrow a b q_0 \\ q_0 \rightarrow c q_1 \\ q_1 \rightarrow a b \end{array}$$

into an NFA<sup> $\varepsilon$ </sup> whose language is that generated by the grammar.

**Exercise 6.5.6.** Is the language generated by the context-free grammar on Slide 35 a regular language? What about the one on Slide 37?

**Exercise 6.5.7.** Show that the language generated by the CFG in Example 6.4.1 is indeed  $\{a^nb^n \mid n \ge 0\}$ .

**Tripos questions** 2008.2.8 2005.2.9 2002.2.1(d) 1997.2.7 1996.2.1(k)

# 7 Pushdown Automata

Roughly speaking, a non-deterministic pushdown automaton is a non-deterministic finite automaton augmented with a single memory stack of unlimited depth. They can be used to accept exactly the context-free languages in just the same way that NFAs can be used to accept exactly the regular languages. (However, the *deterministic* version of pushdown automata accept a strictly smaller class of languages, in contrast to the situation for DFAs versus NFAs and regular languages.)

## 7.1 Non-deterministic pushdown automata

A non-deterministic pushdown automaton (NPDA)

 $M = (Q, \Sigma, s, F, \Gamma, I, \Delta)$ 


is specified by the giving the information listed on Slide 44.

The first part  $(Q, \Sigma, s, F)$  of M is like specifying an NFA minus its transition relation.

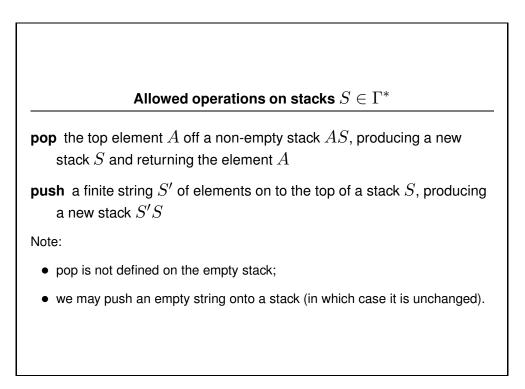
The next part  $\Gamma$  of M is used to build finite *stacks*: these are just finite strings  $S \in \Gamma^*$  over the alphabet  $\Gamma$  of stack symbols, with the left-most string regarded as the 'top of the stack'. When strings are regarded as stacks in this way, only certain operations on strings are allowed, as specified on Slide 45. (M contains a distinguished stack symbol  $I \in \Gamma$  in order to define its initial configuration: see Section 7.3 below.)

Finally, the finite state machine and stack aspects of M are tied together by its transition relation  $\Delta$ , which formally speaking is any finite subset of  $(\Gamma \times Q \times \Sigma \times \Gamma^* \times Q) \cup (\Gamma \times Q \times \Gamma^* \times Q)$ .

Slide 46 gives an example of a NPDA.







Example NPDA					
States: $i q$	f				
Input symbols: a b					
Start state: <i>i</i>					
Accepting state: $f$					
Stack symbols: I A					
Initial stack symbol: $I$					
	$\varepsilon$ -transition	<i>a</i> -transitions	b-transitions		
Transitions:	$I,q \xrightarrow{\varepsilon} \varepsilon, f$	$I, i \stackrel{a}{\rightarrow} AI, i$	$A, i \xrightarrow{b} \varepsilon, q$		
		$A, i \xrightarrow{a} AA, i$	$A,q \stackrel{b}{\rightarrow} \varepsilon,q$		
L			·		

#### Slide 46

## 7.2 Behaviour of a NPDA

The operation of a NDPA is described in terms of possible transitions between 'instantaneous configurations' of the memory stack, the internal machine state and the queue of input symbols waiting to be processed. So such a configuration takes the form

(S, q, w)

where

- $S \in \Gamma^*$  is the current stack of memory symbols,
- $q \in Q$  is the current state, and
- $w \in \Sigma^*$  is the string of input symbols yet to be processed (from left to right).

We can think of the machine progressing from one such instantaneous configuration to the next *non-deterministically* by performing transitions from  $\Delta$ , in the following sense:

(i) If (AS', q, aw) is the current configuration and A, q → S, q' is an input-transition of M, then (SS', q', w) is a possible next configuration. (In other words, the action taken is: 'pop A off the stack, consume input a, change to state q' and push S onto the top of the stack'.)

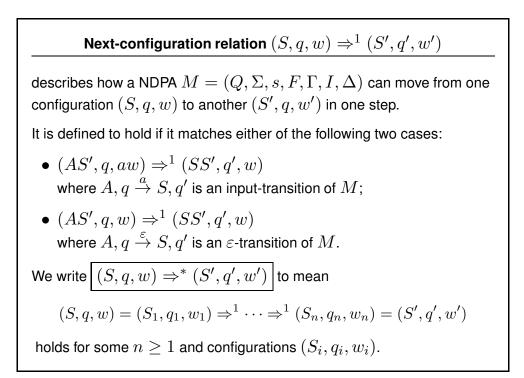
(ii) If (AS', q, w) is the current configuration and A, q → S, q' is an ε-transition of M, then (SS', q', w) is a possible next configuration. (In other words, the action taken is: 'pop A off the stack, change to state q' and push S onto the top of the stack'.)

Note that in both cases the actions are only allowed to read a single memory symbol A from the top of the stack, but can replace it with a whole *string* S of memory symbols.

More formally, given a NPDA  $M = (Q, \Sigma, s, F, \Gamma, I, \Delta)$ , Slide 47 defines binary relations between configurations:

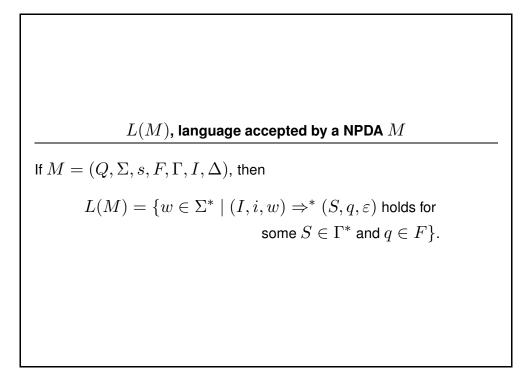
one-step transition relation  $(S,q,w) \Rightarrow^1 (S',q',w')$ 

many-step transition relation  $(S, q, w) \Rightarrow^* (S', q', w')$ .



For example, for the NPDA on Slide 46 we have  $(I, i, a^3b^3) \Rightarrow^* (\varepsilon, f, \varepsilon)$  because of the following one-step transitions:

$$\begin{split} (I,i,a^{3}b^{3}) \Rightarrow^{1} (AI,i,a^{2}b^{3}) & \text{because } I,i \xrightarrow{a} AI,i \\ \Rightarrow^{1} (AAI,i,ab^{3}) & \text{because } A,i \xrightarrow{a} AA,i \\ \Rightarrow^{1} (AAI,i,b^{3}) & \text{because } A,i \xrightarrow{a} AA,i \\ \Rightarrow^{1} (AAI,q,b^{2}) & \text{because } A,i \xrightarrow{b} \varepsilon,q \\ \Rightarrow^{1} (AI,q,b) & \text{because } A,q \xrightarrow{b} \varepsilon,q \\ \Rightarrow^{1} (I,q,\varepsilon) & \text{because } I,q \xrightarrow{\varepsilon} \varepsilon,f. \end{split}$$





## 7.3 Language accepted by a NPDA

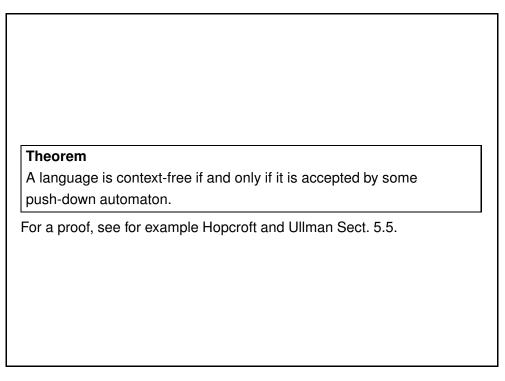
Given a NPDA  $M = (Q, \Sigma, s, F, \Gamma, I, \Delta)$ , the language it accepts consists of all strings  $w \in \Sigma^*$  for which there is a transition from an initial configuration for w to some accepting configuration. By definition, the *initial configuration* for w is

(I, i, w)

in other words, the stack of memory symbols just contains the initial stack symbol I, the machine is in its start state i and the input string to be processed is w. By definition, a configuration (S, q, w) is *accepting* if  $q \in F$  (the set of accepting states of M) and  $w = \varepsilon$  (there are no more input symbols waiting to be processed). So we get the definition of L(M), the language accepted by M, as on Slide 48.

**Example 7.3.1.** If *M* is the NPDA given on Slide 46, then L(M) is the context-free language  $\{a^nb^n \mid n \ge 1\}$ .

We state without proof on Slide 49 the main result connecting NPDAs with context-free languages.



Slide 49

## Remarks

- (i) Note that an NFA can be regarded as a NPDA in which the alphabet of stack symbols is just  $\{I\}$ , there are no  $\varepsilon$ -actions, and input-transitions all have the pushed string equal to I (so that the stack only ever contains the single item I during operation). For such a NPDA, the definition of L(M) on Slide 48 agrees with the definition of the language accepted by an NFA (Slide 11).
- (ii) In the literature, the language L(M) defined on Slide 48 is called the *language* accepted by *M* by final state. There is an alternative definition of 'accepting configuration' for NPDAs that does without the subset *F* of accepting states of the machine: one just takes configurations of the form  $(\varepsilon, q, \varepsilon)$  in which the machine is an

arbitrary sate  $q \in Q$ , but the stack of memory symbols is empty and there are no more input symbols to be processed:

$$L'(M) = \{ w \in \Sigma^* \mid (I, i, w) \Rightarrow^* (\varepsilon, q, \varepsilon) \text{ holds for some } q \in Q \}$$

is called the *language accepted by* M by *empty stack*. It can be shown that the class of languages we get using this definition of accepting configuration is no different from before—it is all context-free languages.

(iii) A NPDA is *deterministic* if for each instantaneous configuration (with non-empty memory stack) there is exactly one transition that is applicable. In other words, for all (S, q, w) with  $S \neq \varepsilon$ , there is a unique (S', q', w') for which  $(S, q, w) \Rightarrow^1 (S', q', w')$  holds. Unlike the situation for finite automata, determinism for pushdown automata makes a difference to a machine's recognising capabilities: the class of languages accepted by some deterministic pushdown automaton is strictly smaller than the collection of all context-free languages.

## 7.4 Toward computation theory

Why have just one memory stack? Why not have two or more? It turns out that a machine with more than two stacks can always be simulated by one with just two. However, having two stacks rather than one gives a real leap in language-recognising power. Such machines have the same power as *Turing machines*, and the languages they accept are the *recursively enumerable* ones. These concepts are developed in the Part IB Computation Theory course.

## 7.5 Exercises

**Exercise 7.5.1.** Show that if M is the NPDA from Slide 46, then L(M) is the context-free language  $\{a^nb^n \mid n \ge 1\}$ .

**Exercise 7.5.2.** Give a NPDA accepting the language of palindromes over the alphabet  $\{a, b\}$  (cf. Slide 28).

**Exercise 7.5.3.** Let *M* be the NPDA  $(\{i, q\}, \{a, b, c\}, i, \emptyset, \{I, X, Y\}, I, \Delta)$ , where  $\Delta$  contains the following transitions:

$I,q \xrightarrow{\varepsilon} \varepsilon,q$	$I, i \overset{a}{\rightarrow} XI, i$	$I, i \stackrel{b}{\rightarrow} YI, i$	$I, i \stackrel{c}{\rightarrow} I, q$
	$X, i \stackrel{a}{\rightarrow} XX, i$	$X, i \xrightarrow{b} YX, i$	$X, i \stackrel{c}{\rightarrow} X, q$
	$Y, i \xrightarrow{a} XY, i$	$Y, i \xrightarrow{b} YY, i$	$Y, i \stackrel{c}{\rightarrow} Y, q$
	$X,q \xrightarrow{a} \varepsilon,q$	$Y, q \xrightarrow{b} \varepsilon, q.$	

What is L(M)? Consider the language L'(M) accepted by this NPDA by empty stack, in the sense of Remark (ii) above. Show that for any  $w \in \{a, b\}^*$ , the string  $wcw^R$  is in L'(M), where  $w^R$  is the reverse of w. Is every string in L'(M) of this form? [If you get stuck, see Hopcroft and Ullman, Example 5.1.]

## 7 PUSHDOWN AUTOMATA